

Credit Card Customer Report

Revenue

57M

Income

588M

Total Interest

8M

Count

3.2

customer_job	Sum of Revenue	Sum of income
Businessman	17697472	190350431
White-collar	10283124	105618475
Govt	8335534	90834727
Selfemployeed	8542826	77659931
Blue-collar	7040606	73516911
Retirees	4617448	49619308
Total	56517011	587599783

Average of client_num by qtr

Q4

Q3

Q2

Q1

week

All

Count of client_num by IncomeGroup

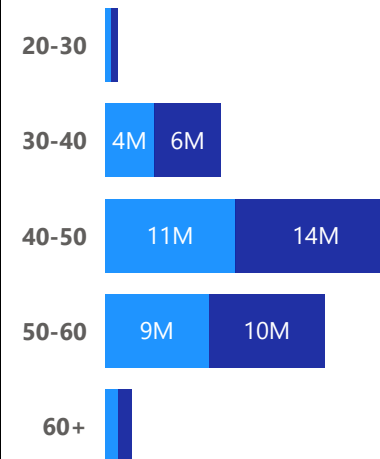
Low

Mid

High

Revenue by AgeGroup

gender F M

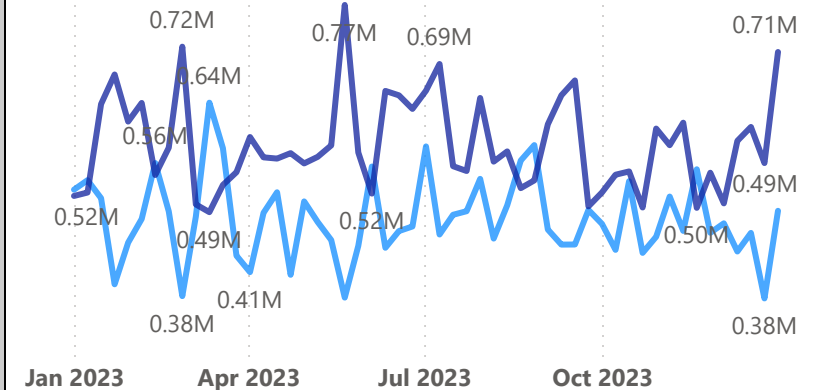


Sum of Revenue by gender

M

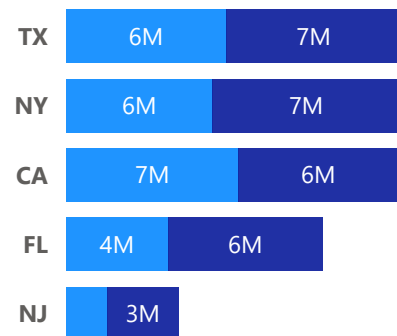
F

Revenue by week



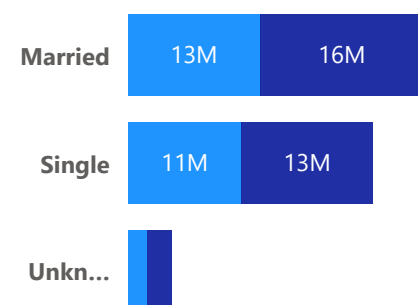
Top 5 States

gender F M



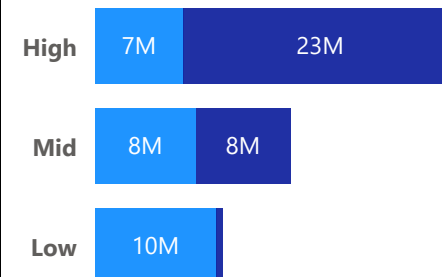
Revenue by Marital Status

gender F M



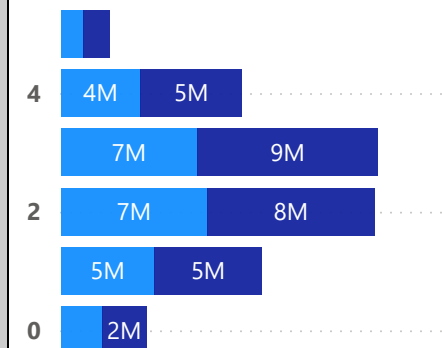
Sum of Revenue by IncomeGroup and gender

gender F M



Sum of Revenue by dependent_count and gender

gender F M



Sum of Revenue by education_level and gender

gender F M

