

SUPER STORE DASHBOARD

SALES

1.57M

QUANTITY

22K

PROFIT

175K

AVG_DAY_DELIVERY

4

Region

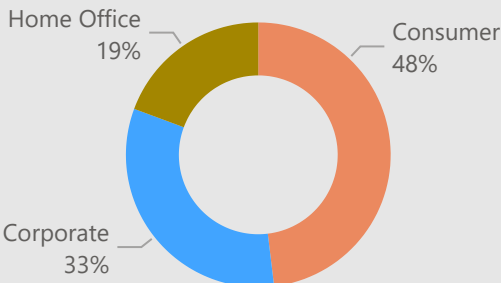
Central

East

South

West

Sales by Segment



Profit by Month and Year

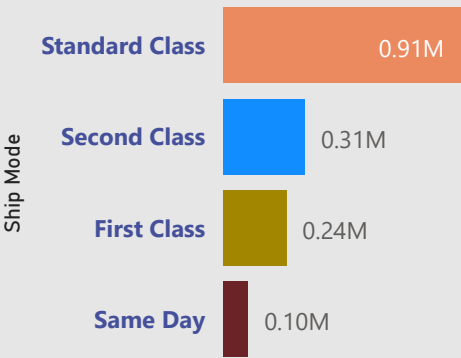
Year ● 2019 ● 2020

Sum of Profit

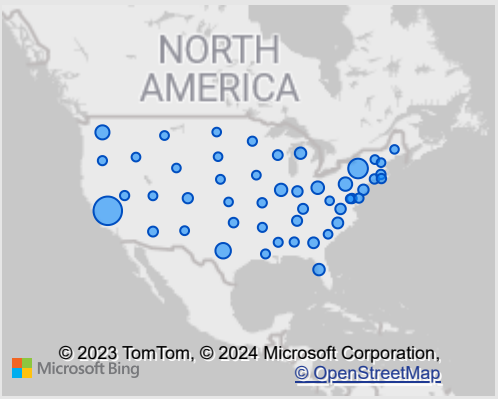
January February March April May June July August Septem... October November December

Month

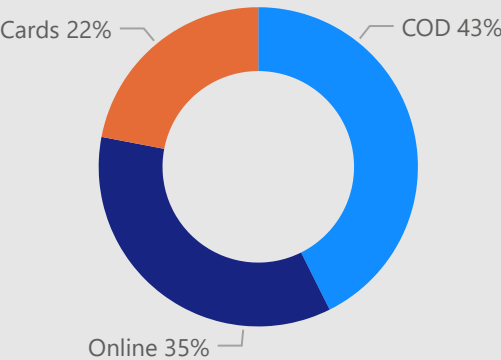
Sales by Ship Mode



Sum of Sales and Sum of Profit by State



Sales by Payment Mode



Sales by Month and Year

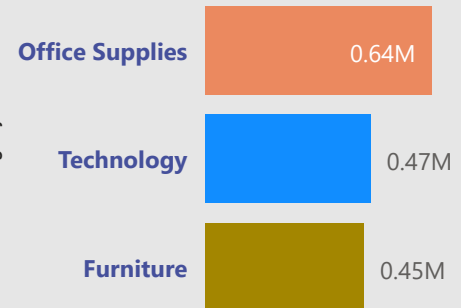
Year ● 2019 ● 2020

Sum of Sales

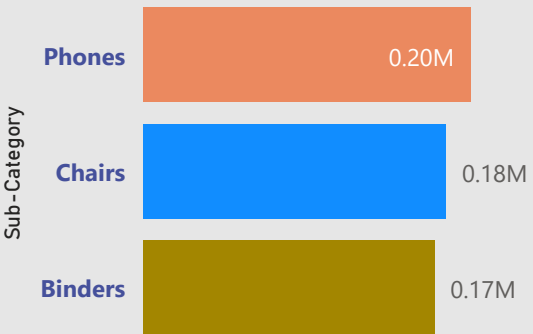
January February March April May June July August Septem... October November December

Month

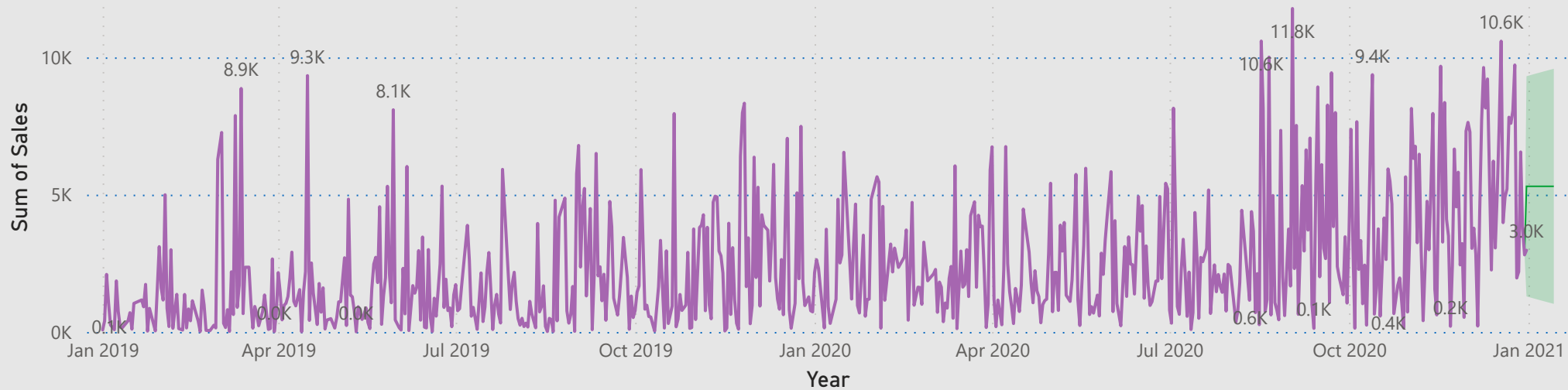
Sales by Category



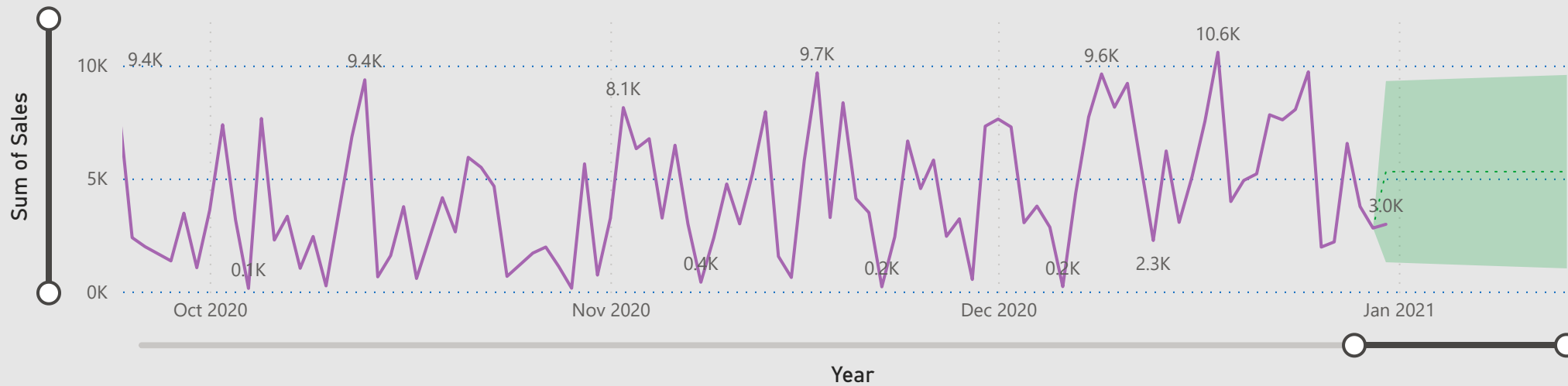
Sales by Sub-Category



SALES FORECASTING



SALES FORECASTING USING SLIDER



State

- ☐ Alabama
- ☐ Arizona
- ☐ Arkansas
- ☐ California
- ☐ Colorado
- ☐ Connecticut
- ☐ Delaware
- ☐ District of Columbia
- ☐ Florida
- ☐ Georgia
- ☐ Idaho
- ☐ Illinois
- ☐ Indiana
- ☐ Iowa
- ☐ Kansas
- ☐ Kentucky
- ☐ Louisiana
- ☐ Maine
- ☐ Maryland
- ☐ Massachusetts
- ☐ Michigan
- ☐ Minnesota
- ☐ Mississippi
- ☐ Missouri
- ☐ Montana
- ☐ Nebraska