

Credit Card Transaction Report

Revenue

57M

Intrest

8M

Transaction
Amount

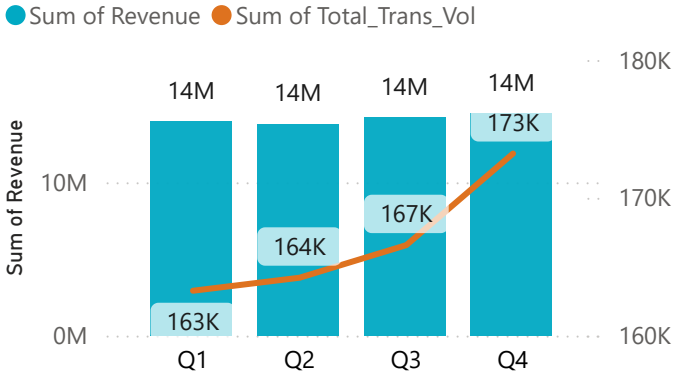
46M

Transaction
count

667K

Card_Category	Sum of Revenue	Sum of Total_Trans_Amt	Sum of Interest_Earned
Blue	47188612	37840749	66,14,172.62
Silver	5659109	4647596	8,21,922.98
Gold	2533682	2091362	3,84,755.16
Platinum	1135608	953314	1,61,629.05
Total	56517011	45533021	79,82,479.81

Qtr Revenue and Total Trans count



Q4

Q3

Q2

Q1

Gold

Sil...

Blue

Pla...

Low

Med

High

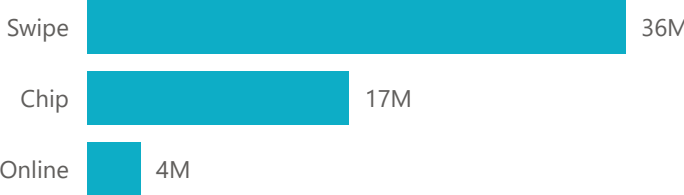
F

M

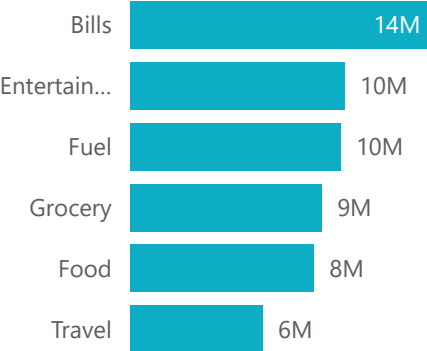
Week_Start_Date

All

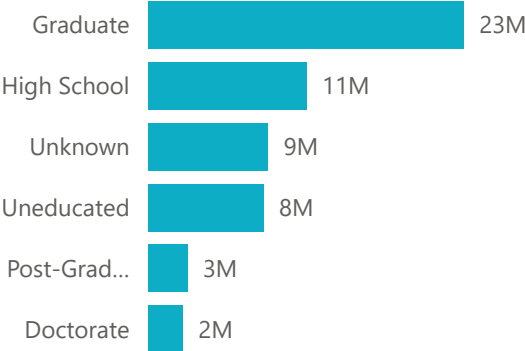
Revenue by Use Type



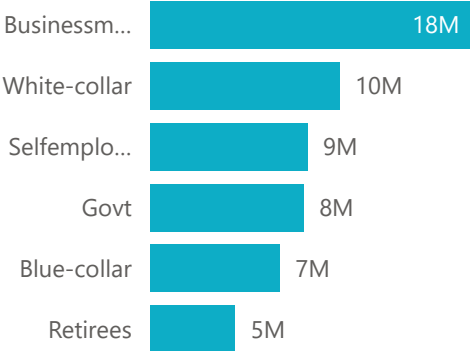
Revenue by Expenditure Type



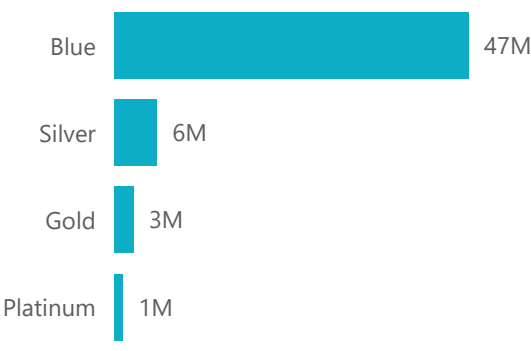
Revenue by Education Type



Revenue by Job Type



Revenue by Card_Category Type



Credit Card Customer Report

Revenue

57M

Intrest

8M

Income

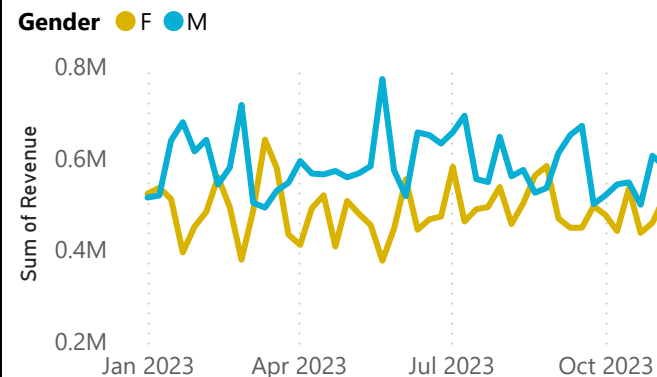
588M

Customer
satisfaction score

3.19

Customer_Job	Sum of Revenue	Sum of Total_Trans_Amt	Sum of Interest_Earned
Businessman	17697472	14538883	25,84,604.01
White-collar	10283124	8359688	14,64,690.92
Govt	8335534	6701573	11,82,230.84
Selfemployed	8542826	6640301	11,41,510.40
Blue-collar	7040606	5602930	9,67,751.42
Retirees	4617448	3689646	6,41,692.22
Total	56517011	45533021	79,82,479.81

Revenue by week



Q4

Q3

Q2

Q1

Gold

Sil...

Blue

Pla...

Swipe

Online

Chip

M

31M

F

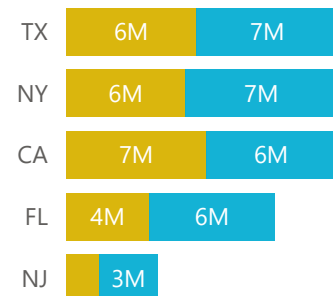
26M

Week_Start_Date

All

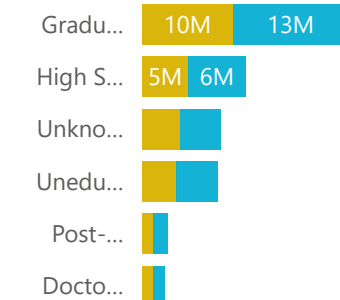
Revenue by Top 5 states

Ge... ● F ● M



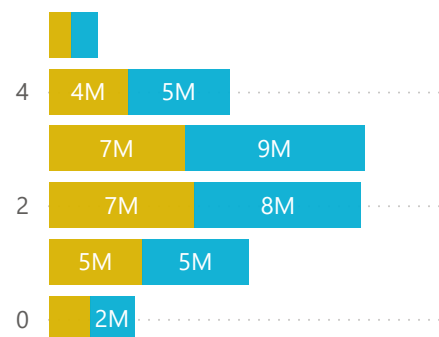
Revenue by education type

Gen... ● F ● M



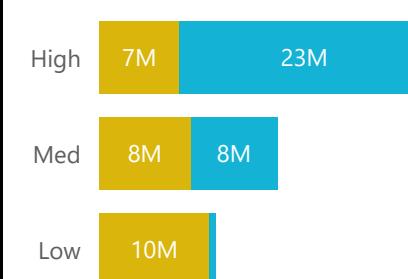
Revenue by dependent

Gender ● F ● M



Revenue by income

Gen... ● F ● M



Revenue by age group

Gender ● F ● M

