


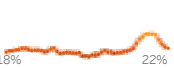

















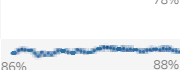
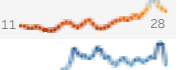


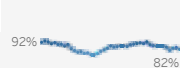















CUSTOMER HEALTH MONITOR

				Customer Success Manager Name		Sort By	Timeframe	
				Ashlyn Rose		Domain	Trailing 365	
CUSTOMER	LICENSE UTILIZATION		MAU30/QAU90		SESSION LENGTH (MIN)		FEATURE USAGE	
AVODODO APAC Green	111% (404/365)		55% (145/265)		3.0 (7,430/2,490)		22% (265/58)	
BRANDINC. UKI Yellow	109% (354/325)		78% (262/336)		2.1 (6,426/3,071)		20% (336/67)	
HENDRIX PRODUCTION MEX Yellow	83% (158/190)		77% (88/114)		1.6 (1,694/1,044)		29% (114/33)	
P@SSWORD3 MEX Yellow	118% (53/45)		82% (41/50)		1.6 (705/446)		42% (50/21)	
PIED PIPER MEX Green	94% (159/170)		75% (103/137)		1.3 (1,630/1,236)		4% (137/6)	
SCRUNCH USA Green	4% (78/1,950)		78% (54/69)		3.1 (1,973/635)		55% (69/30)	
SEATTLE BREWS UKI Yellow	118% (116/98)		88% (91/103)		5.4 (5,105/940)		38% (103/39)	
BETTERSALES MEX Red	100% (65/65)		82% (67/82)		4.1 (3,193/771)		38% (82/31)	
MYTECH USA Green	83% (1,612/1,950)		79% (1,059/1,348)		0.9 (11,059/12,226)		7% (1,348/94)	
RANDDOM UKI Yellow	63% (144/230)		77% (95/124)		0.3 (223/830)		12% (124/15)	