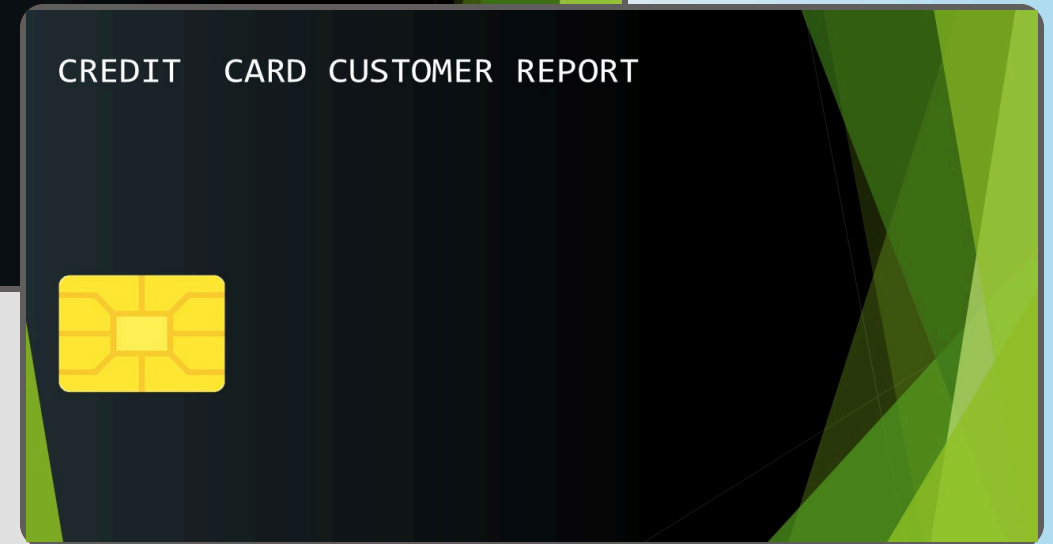
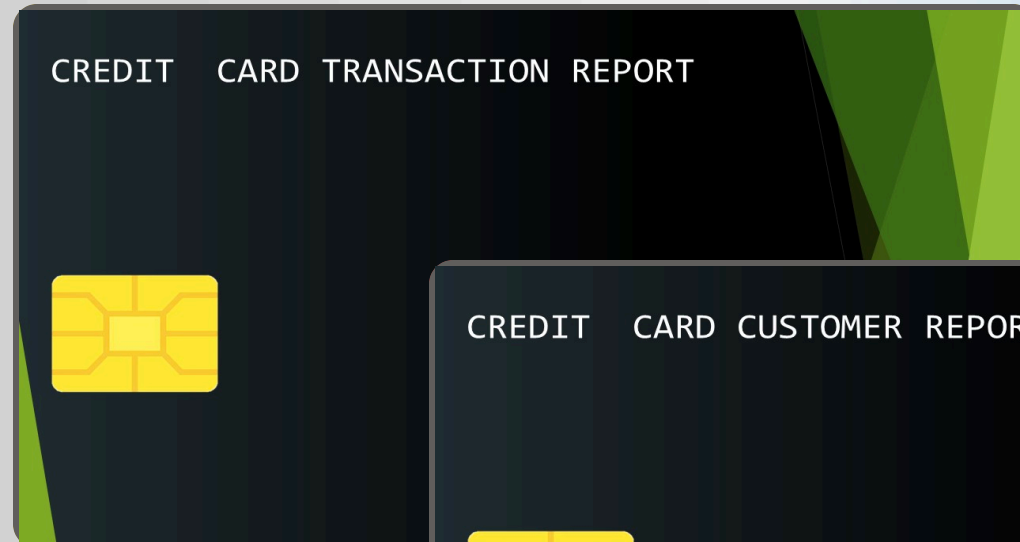


CREDIT CARD FINANCIAL DASHBOARD



← Prev

Credit Card Transaction Report

Next →

Clear All
Slicers

57M

Total Revenue

46M

Total_Trans_Amt

7.98M

Interest_Earned

667K

Total_Trans_Count

10.29K

No. of Clients

Week_Start_Date

All

low

medium

high

Q4

Q3

Q2

Q1

Gold

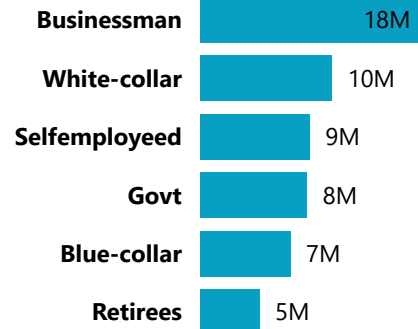
Silver

Blue

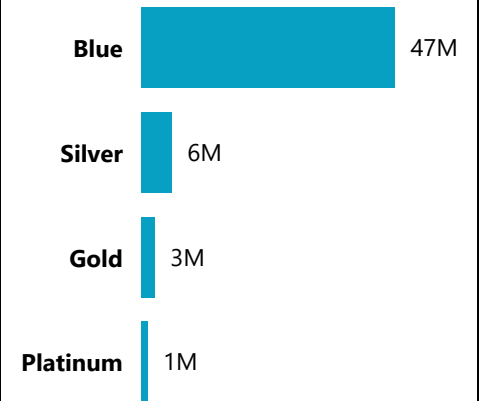
Platinum

Card_Category	Sum of Revenue	Sum of Total_Trans_Amt	Sum of Interest_Earned	Sum of Annual_Fees
Blue	47188612	37840749	6,614,172.62	2733690
Silver	5659109	4647596	821,922.98	189590
Gold	2533682	2091362	384,755.16	57565
Platinum	1135608	953314	161,629.05	20665
Total	56517011	45533021	7,982,479.81	3001510

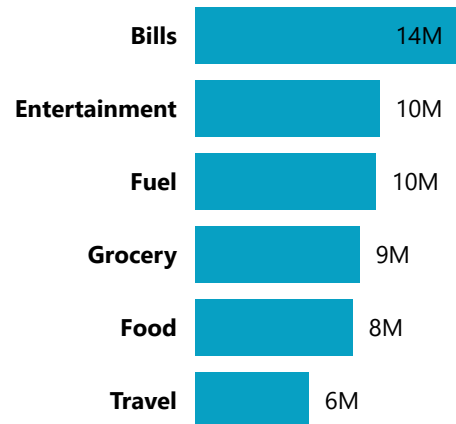
Revenue by Job Type



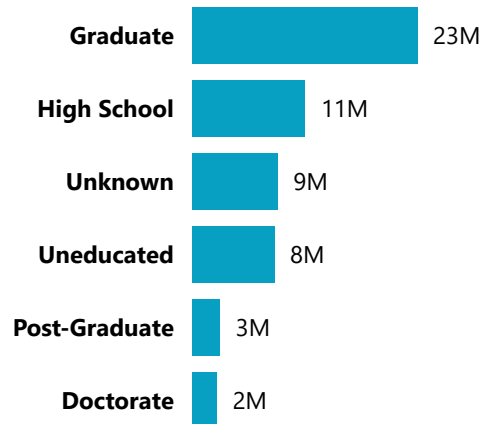
Revenue by Card Type



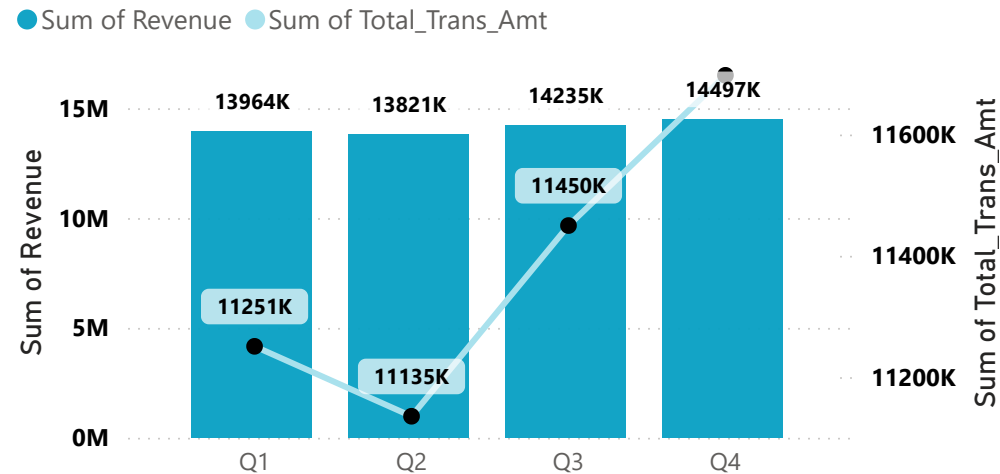
Revenue by Expenditure Type



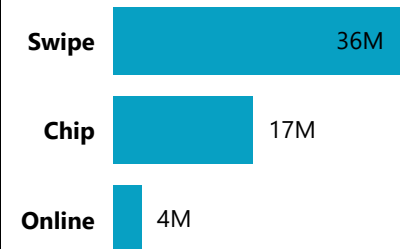
Revenue by EducationType



QTR Revenue and total transaction



Revenue by Use Type



← Prev

Credit Card Customer Report



Clear All
Slicers

57M

Revenue

46M

Total_Trans_Amt

588M

Income

3.19

AVG Cust_Satisfaction_Score

10.29K

No. of Clients

Week_Start_Date

All

Q4

Q3

Q2

Q1

Gold

Silver

Blue

Platinum

M

31M

F

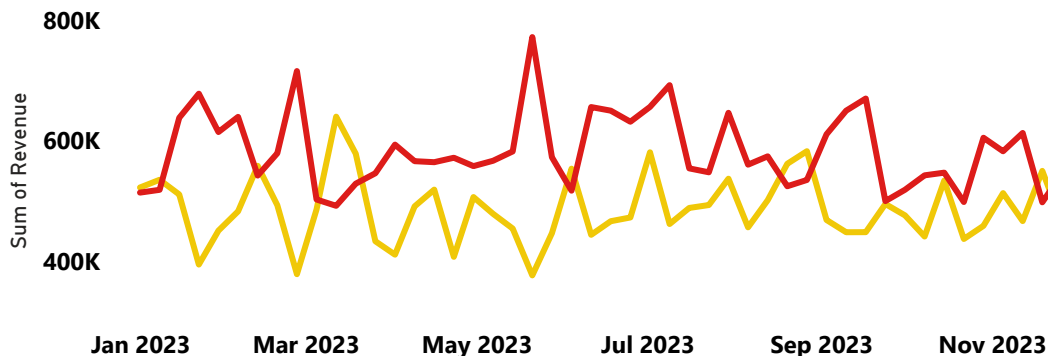
26M

Swipe

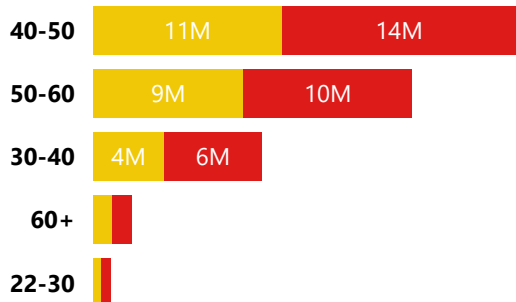
Online

Chip

Revenue by Week




Revenue by Age group

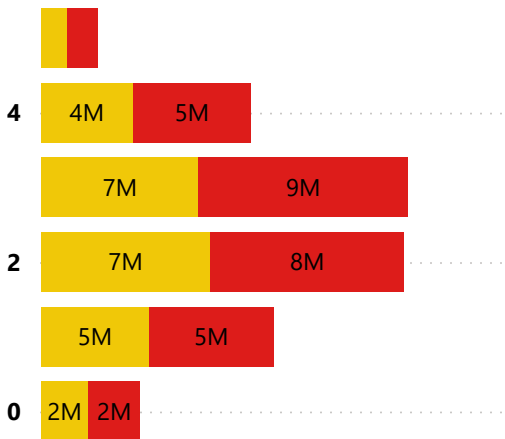


Customer_Job	Sum of Revenue	Sum of Interest
Businessman	17697472	2,584
White-collar	10283124	1,464
Selfemployeed	8542826	1,141
Govt	8335534	1,182
Blue-collar	7040606	967
Retirees	4617448	641
Total	56517011	7,982,4

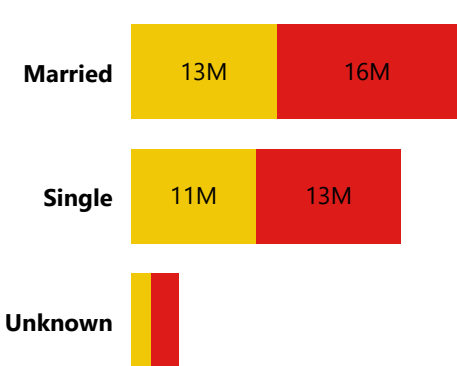
TOP 5 STATES



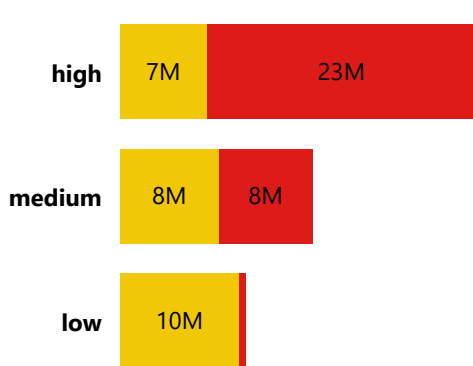
Revenue by Dependent



Revenue by Marital status



Revenue by Income group



Revenue by Education level

