



HOSPITAL PERFORMANCE DASHBOARD

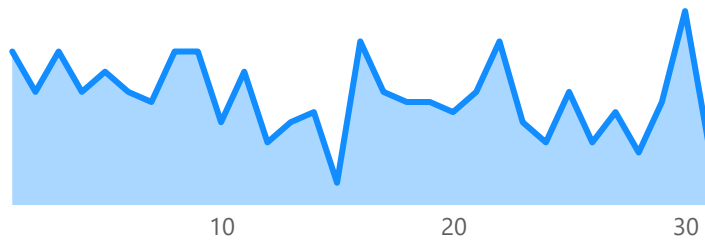
MONTHLY VIEW May 2023

Year
2023

Month name
May

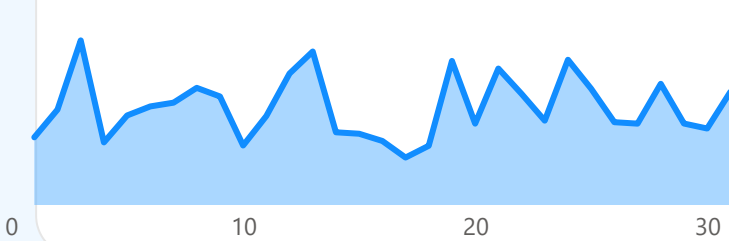
No. Of .Patients

480



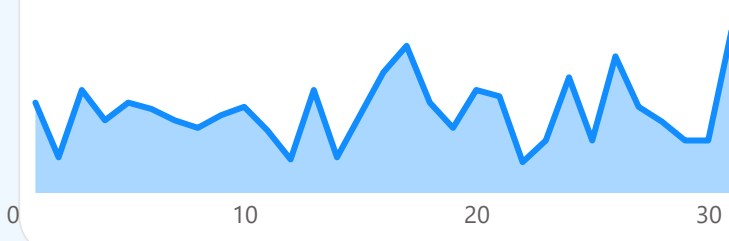
Avg . Wait . Time

34.4 Min



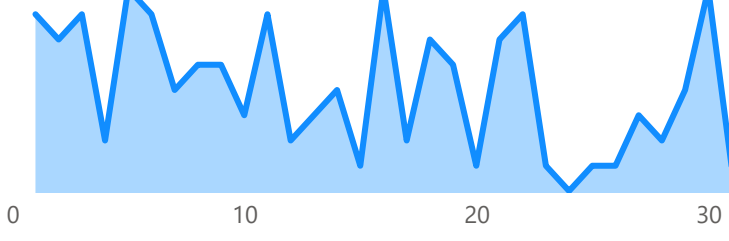
Patient satisfaction score

5.16



No. of. Patients Referred

189



Patient Admission Status

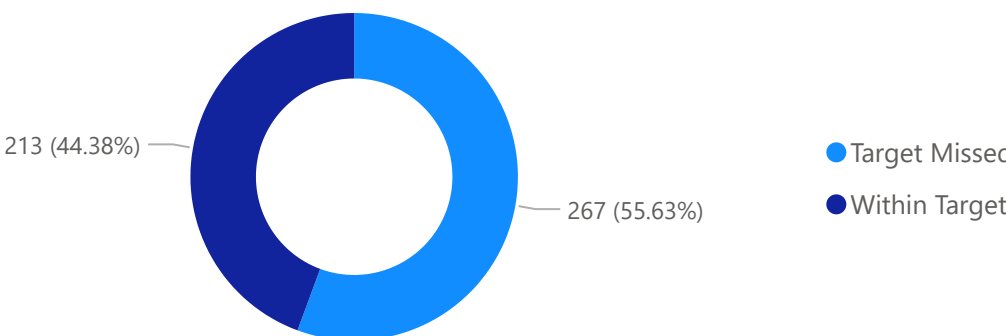
Admission status No.Of.Patients % of total

Admitted 229 47.7%

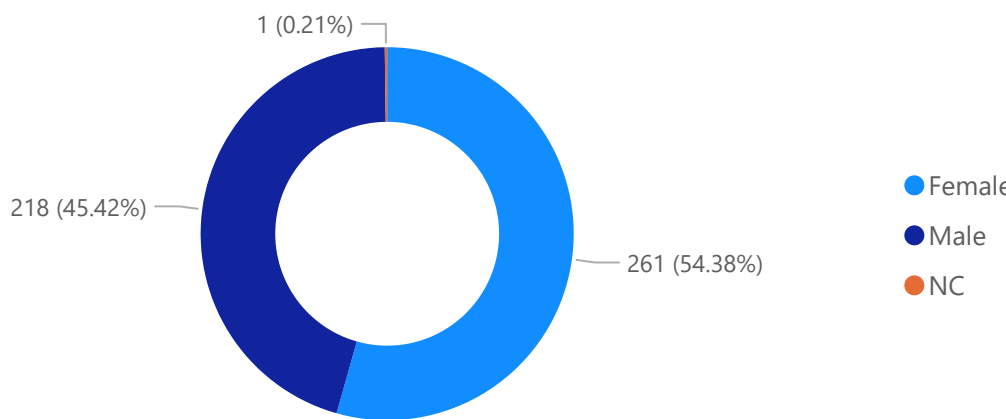
Not Admitted 251 52.3%



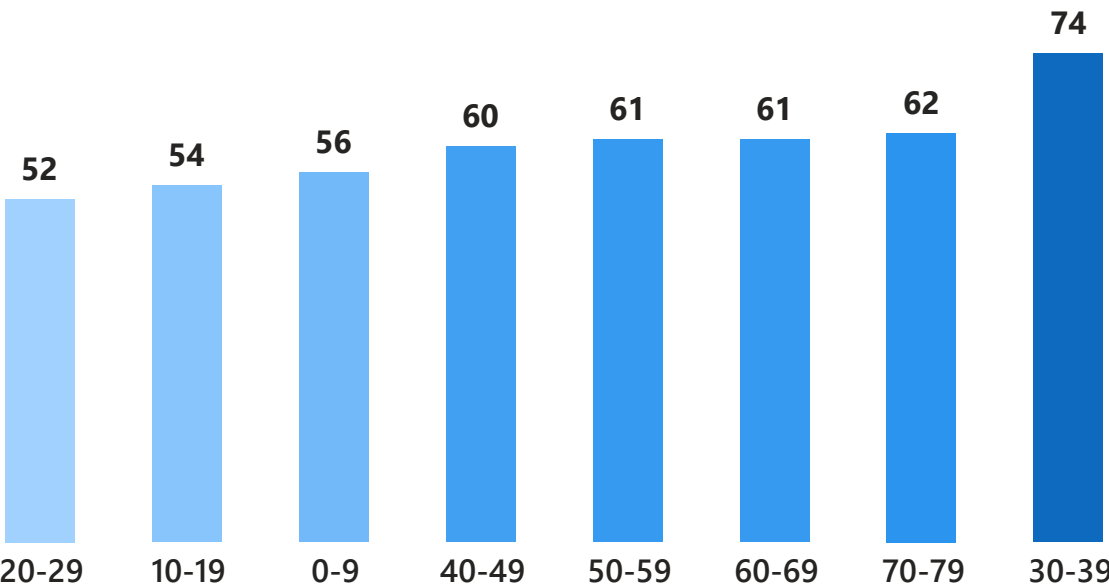
No.Of.Patients by Within 30 Min



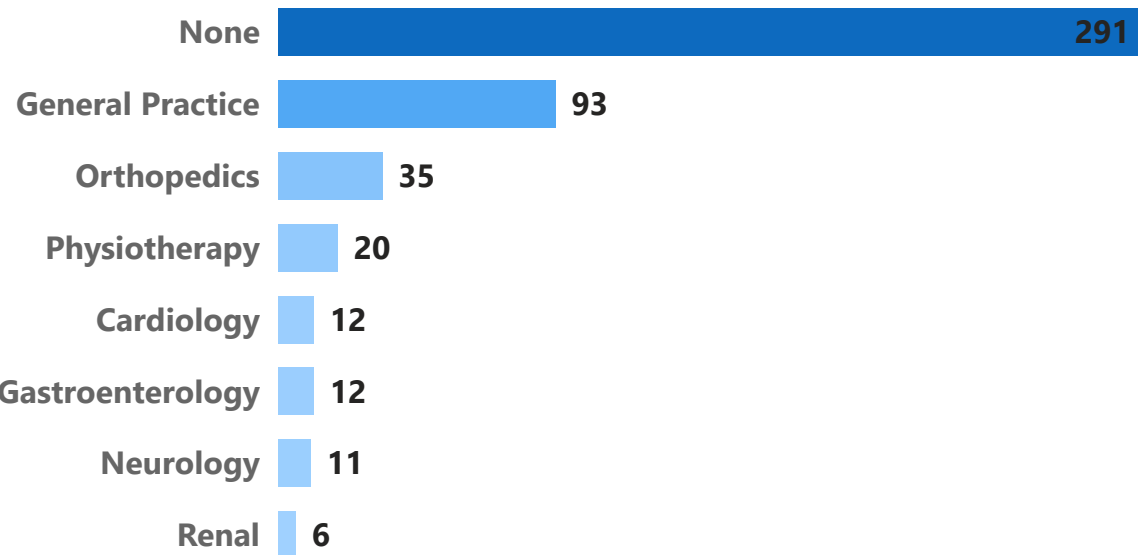
No.Of.Patients by Gender



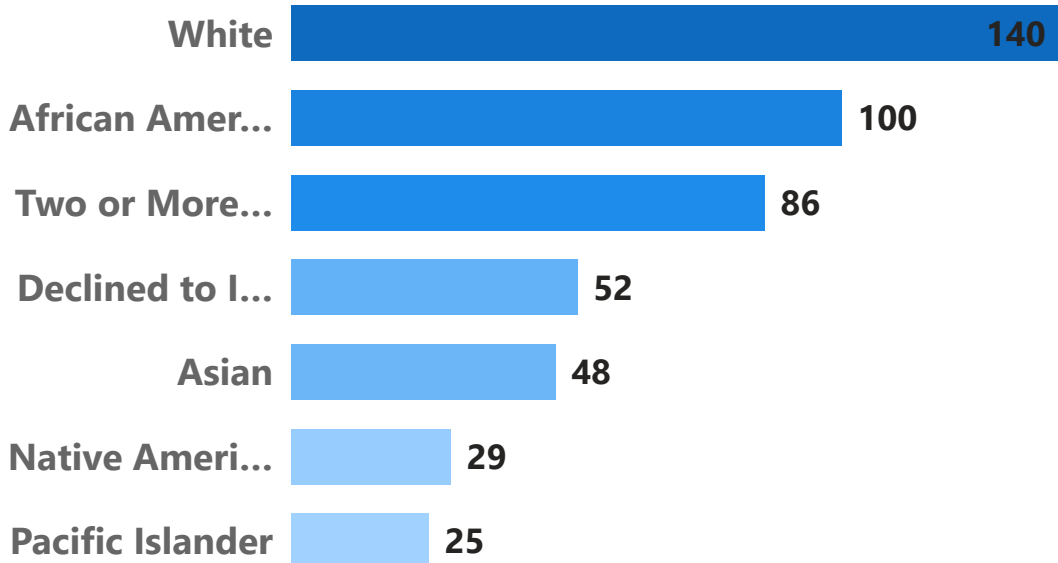
No.Of.Patients by Age Group



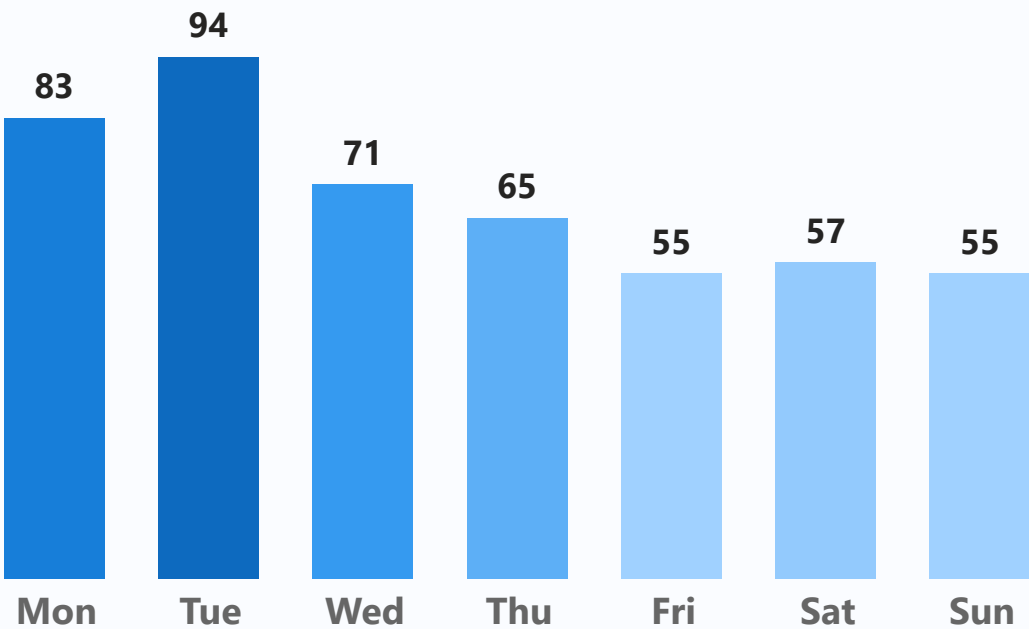
No.Of.Patients by Department Referral



No.Of.Patients by Patient Race



No.Of.Patients by DAY Name



wait time interval	Mon	Tue	Wed	Thu	Fri	Sat	Sun
00-02	10	3	9	4	9	4	5
03-04	5	11	4	8	1	4	3
05-06	9	11	7	6	6	6	9
07-08	6	10	7	6	3	7	4
09-10	12	9	5	7	5	6	3
11-12	4	7	4	3	6	4	3
13-14	7	7	4	8	3	9	3
15-16	4	7	8	6	3	4	5
17-18	6	7	8	4	3	2	10
19-20	10	8	6	7	7	3	3
21-22	5	10	6	3	2	5	3
23-24	5	4	3	3	7	3	4



HOSPITAL PERFORMANCE DASHBOARD

CONSOLIDATED VIEW

Date

16-06-2023

29-10-2024

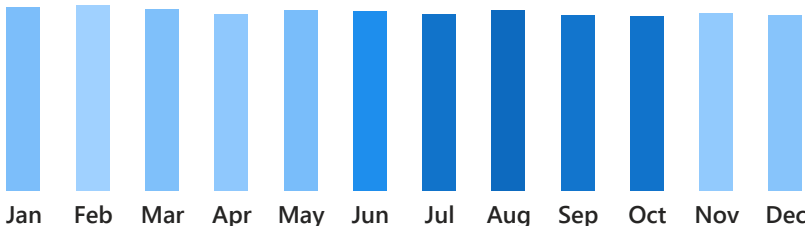
No. Of .Patients

7980



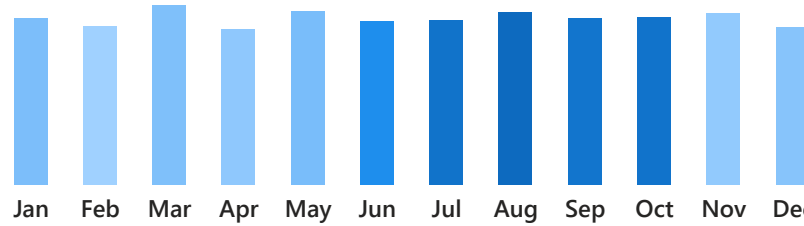
Avg . Wait . Time

35.3 Min



Patient satisfaction score

4.95



No. of. Patients Referred

3289



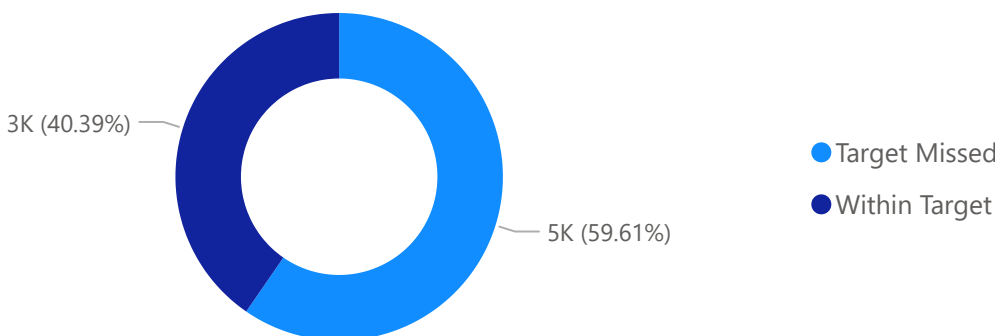
Patient Admission Status

Admission status No.Of.Patients % of total

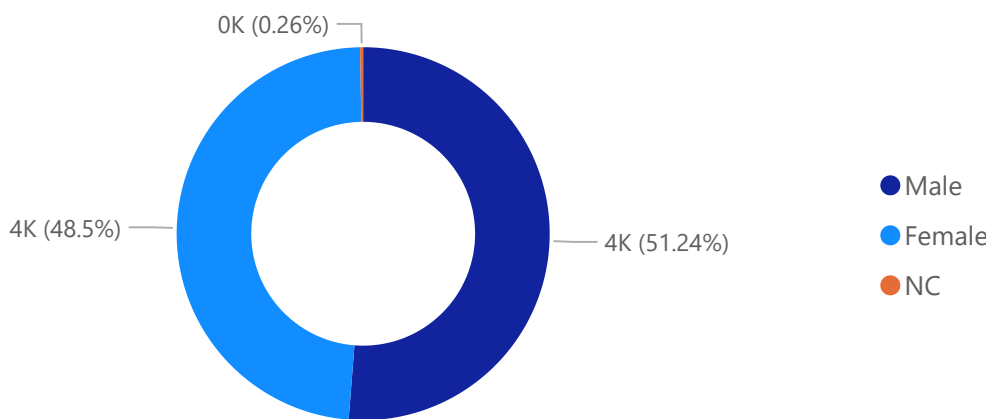
Admitted	4009	50.2%
Not Admitted	3971	49.8%



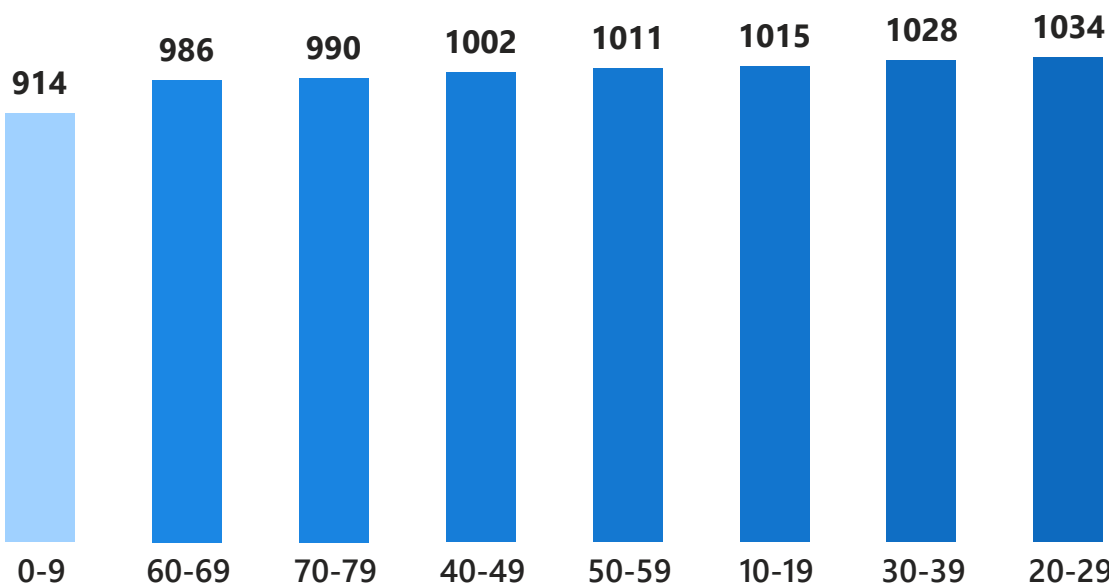
No.Of.Patients by Within 30 Min



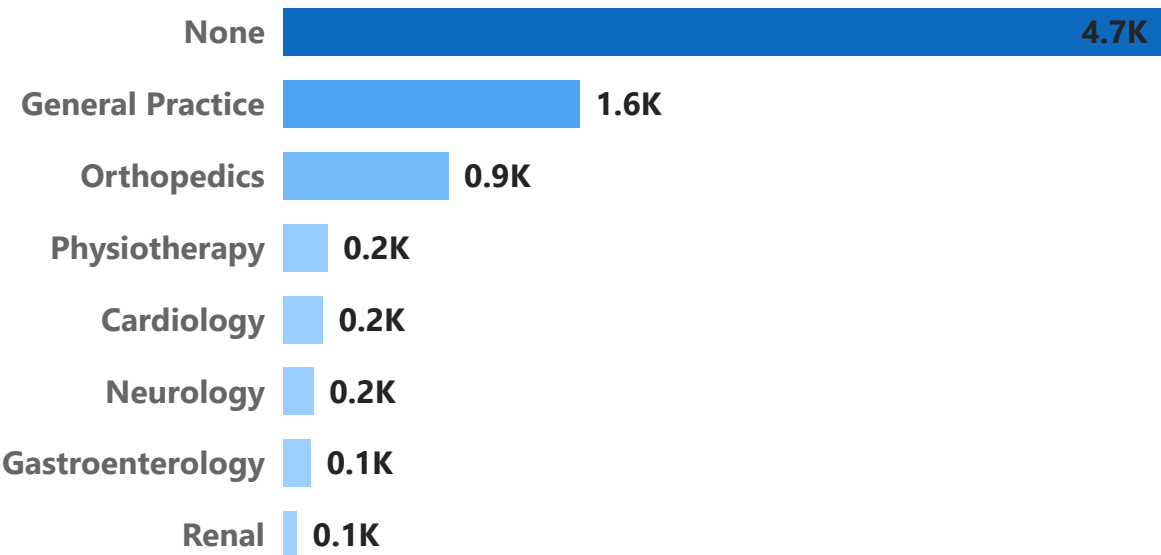
No.Of.Patients by Gender



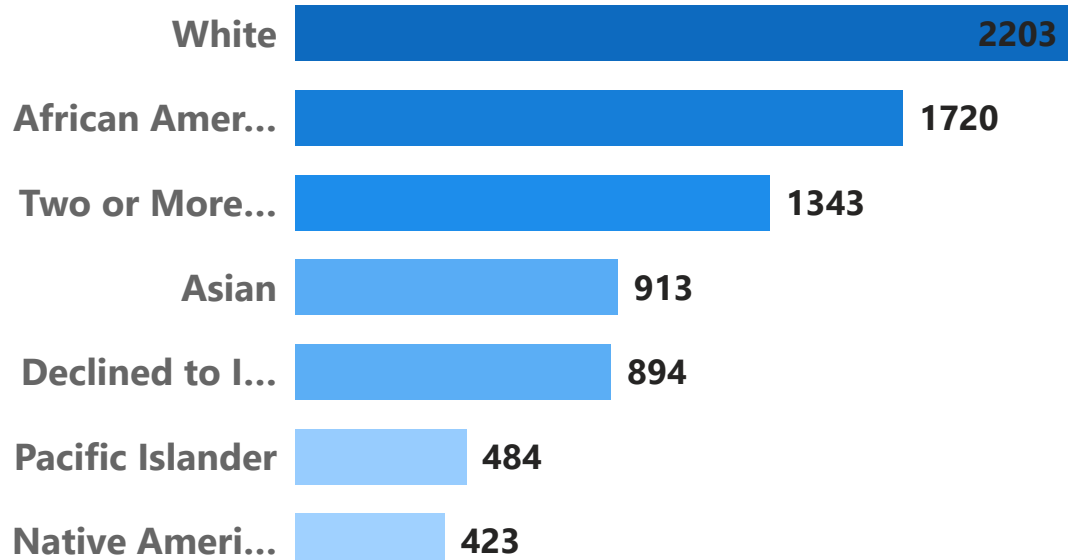
No.Of.Patients by Age Group



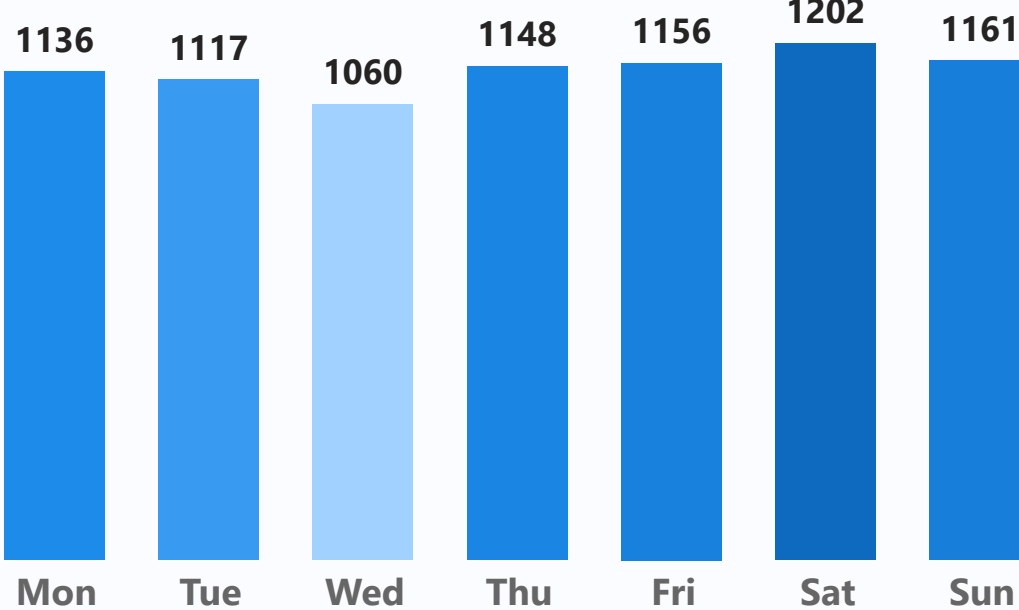
No.Of.Patients by Department Referral



No.Of.Patients by Patient Race



No.Of.Patients by DAY Name



wait time interval	Mon	Tue	Wed	Thu	Fri	Sat	Sun
00-02	98	95	86	92	97	100	105
03-04	99	87	88	82	102	108	89
05-06	102	100	86	90	87	103	93
07-08	73	105	94	112	112	87	108
09-10	97	94	90	92	89	110	85
11-12	94	89	89	99	105	99	88
13-14	97	93	102	88	99	99	89
15-16	89	84	93	91	92	98	115
17-18	94	102	85	106	87	90	83
19-20	103	70	75	91	107	102	95
21-22	98	88	79	101	79	93	110
23-24	92	110	93	104	100	113	101

	HOSPITAL PERFORMANCE DASHBOARD							<div>Date<div>01-04-2023<div></div></div><div>29-10-2024<div></div></div><div><div></div><div></div></div></div>	
	PATIENT DETAILS								
	Patient Id	patient Name	Patient Gender	Patient Age	Patient Race	Patient Waittime	Department Referral	Admission status	
	111-90-3138	P Claige	Male	1	African American	10	Orthopedics	Admitted	
	113-95-3971	B Preto	Male	1	African American	25	Orthopedics	Not Admitted	
	115-71-1308	A Jeggo	Female	1	White	12	None	Not Admitted	
	155-92-4223	I Sheppey	Male	1	White	14	Orthopedics	Admitted	
	156-92-5624	D Peirson	Female	1	Two or More Races	19	None	Not Admitted	
	170-42-6194	N Huntriss	Female	1	White	29	Orthopedics	Not Admitted	
	176-25-2920	B Shanklin	Female	1	African American	39	Orthopedics	Admitted	
MONTHLY VIEW	179-33-1012	Y Stockings	Male	1	Two or More Races	40	None	Admitted	
	180-76-2943	X Zarfai	Female	1	White	29	None	Not Admitted	
	185-43-6846	W Forgie	Female	1	Pacific Islander	54	None	Not Admitted	
CONSOLIDATED VIEW	189-45-0235	S Dickerson	Male	1	Asian	54	Orthopedics	Admitted	
	207-58-3631	W MacElharge	Female	1	Asian	32	Physiotherapy	Not Admitted	
	208-33-2877	P Chomicki	Female	1	Declined to Identify	36	Physiotherapy	Admitted	
	212-14-9787	R Holhouse	Female	1	White	41	None	Admitted	
PATIENT DETAILS	213-89-6553	S Fountain	Male	1	White	38	General Practice	Not Admitted	
	216-39-5937	P Dupre	Female	1	White	34	None	Not Admitted	
	220-21-6446	E Yewdell	Male	1	African American	25	None	Admitted	
	249-15-8609	Q Crammy	Female	1	Two or More Races	20	General Practice	Admitted	
	253-21-4540	R Kilduff	Female	1	African American	43	None	Admitted	
	254-25-5430	W Gerrels	Male	1	White	35	None	Not Admitted	
	260-50-0772	O Coston	Male	1	Two or More Races	19	None	Admitted	
	275-12-2439	N Stimson	Male	1	African American	39	General Practice	Not Admitted	
314-15-4273	H Poulden	Female	1	White	55	None	Not Admitted		
325-89-2126	Q Tubby	Male	1	Asian	21	General Practice	Admitted		
328-12-4206	K Bexon	Male	1	White	11	Cardiology	Not Admitted		
334-77-7420	G Hill	Male	1	White	14	None	Not Admitted		
344-56-0209	G Yeaman	Male	1	White	41	None	Admitted		
Total				366836	324416				