

ST. JOHANNES INTERNATIONAL SCHOOL
SUMMER HOLIDAY HOME WORK
CLASS-UKG



Summer is here in all its glory. And if summers are here holidays can't be too far behind. Its time to enjoy your vacation with family and friend. It is also time to learn new things from your surrounding experience. Explore new place, listen to new story, try new skill draw and colour, play both indoor and out door game, and keep your self fit. We wish you an enjoyable and fun packed summer break from May 19th 2025.

**We will meet again after the vacation on 1st July 2025.
Remember to bring along your holiday activity folder**

HAPPY HOLIDAY

NAME _____

CLASS _____

Do's and don'ts in summer break

- Eat good food, drink plenty of water and have lots of fun
- Do not waste all your time to play video games and mobile games
- Do not go out during the hour of peak sunshine
- Try some indoor activity
- Wake up early and develop a morning routine, do yoga, meditation or just a brisk walk.
- Start learning new skill like painting, dance, music or public speaking
- Visit your Courson's or plan a trip with family
- Help your mother in folding cloth
- Watering the plant daily
- Make a bird feeder and keep it in your balcony and tarres.

Make sure to be consistent with the holiday home work. Avoid completing it for last day.

- **Complete all the work given in notebook.**

- i. Number fun book – Do till page no 75 in book
- ii. First step of English – Do page no 24 to 74
- iii. Hindi Preset – Do page number 45 to 80
- iv. Maths Preset – Do till page number 75
- v. हिंदी प्रवेशिका - Pg no – 50 तक पठन का अभ्यास करे
- vi. First step of English – Reading practice at home till page no 50
- vii. Do all the work which is given in notebook
- viii. Do worksheet which is given on whatsapp group
- ix. Apart from this you have to give 20 minutes to daily reading (Hindi & English)
- x. Practice cursive writing daily

Name _____

Let's Think About Numbers 1-100



Write the missing numbers.











1			4		6	7	8		10
	12	13		15		17		19	20
21		23	24		26		28		
31	32		34			37		39	40
		43			46		48		50
	52		54		56			59	60
61		63		65		67			70
	72		74		76		78	79	
81		83		85		87		89	90
91	92		94			97	98		100


Name.....

Class:.....

Date:.....

Count and write with our Friend Clever Caterpillar

Thank you for joining me,  Happy Learning

- Write before, after and between numbers for the following.

	17	
--	----	--

14		16
----	--	----

	10	
--	----	--

9		11
---	--	----

18		20
----	--	----

	13	
--	----	--

	19	
--	----	--

	5	
--	---	--

	18	
--	----	--

8		10
---	--	----

	15	
--	----	--

10		12
----	--	----

	16	
--	----	--

12		14
----	--	----

7		9
---	--	---

17		19
----	--	----

	13	
--	----	--

	19	
--	----	--

15		17
----	--	----

	6	
--	---	--

16		18
----	--	----

	11	
---	----	--

	18	
--	----	--

	14	
--	----	--

1-Write the numbers.

30 _____

50 _____

24 _____

71 _____

84 _____

38 _____

73 _____

67 _____

40 _____

45 _____

92 _____

56 _____

29 _____

11 _____

13 _____

2 _____

2- Choose the correct answer.

Twenty-two 23 42 22

Sixty-nine 69 79 39

Thirty-six 35 36 46

Seventy-two 62 72 27

Ninety-four 84 94 49

Forty-seven 47 57 74

Ninety-five 85 75 95

Fifty-one 51 61 15

Eighty-three 83 23 38

One hundred and ten 110 102

3- Unscramble the number names.

entwy- _____

leven- _____

eetnthir- _____

eteorfo- _____

ent- _____

lewtve- _____

dredhun- _____

eevtnsy- _____

Bb

Lesson 6 • Worksheet 3

Name _____

Initial sounds



boomerang

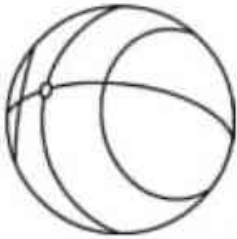
1 Add **b**. Read the word.



 b ee



 ear




 all



 ook



 ag



 ath




 ell



 alloon

2 Draw the bug's legs.




'ee' Phonic 4 letter words




f _ _ t



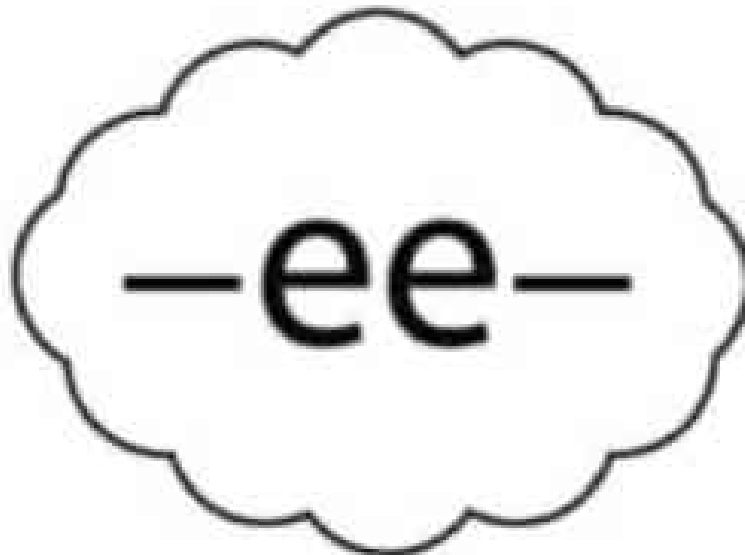
h _ _ l



s _ _ d



b _ _



p _ _ l



j _ _ p



b _ _ p



m _ _ t

Name: _____

Pick the Blend

Chose the correct blend to complete the word:

dr

fr


tr

br

cr



____og



____uck



____um



____ush



____unk



____op



____uit




____ink



____ab



____ee



Read.




This is a fan.

The fan is green.

Look at the green fan.

The green fan is big.



This is a fish.

The fish is green.

Look at the green fish.

The green fish is big.



This is a frog.

The frog is green.

Look at the green frog.

The green frog is big.

Fill in the Vowels



ppl



gr_p_



b_n_n_



b_rry



pl_m



_r_ng_



l_m_n



ch_rry



k_w_



p__r



--	--	--	--

Pre-Primary Assessment Worksheets

Subject :English

8. Make new words .

f
p
m

an

s
g
b

et

n
b
c

ut



Name: _____

