

ENGLISH

- 1) Write a poem on Tree Plantation. Make a poster as creative and colorful on the theme-ONE WHO PLANTS A TREE, PLANTS A HOPE! Use A4 size colored practical sheets.
- 2) Make a collage based on the advertisements of "Health products". Give suitable title and tagline to each advertisement (any10).(This will be done on a chart).
- 3) Write about your experience of places you have visited in your summer vacations. If you have not visited any place, write your experience about how you have spent your vacations in 80-100 words. Use A4 size colored practical sheets.
- 4) Do the following exercises from Communicate in English (Literature):
Ch 1-Ex-K Ch 2 -Ex-L (The answers to be written in rough notebook)

Grammar: Kinds of Adjectives: Do Exercise F and DIY pg.32 **Comparatives:** Do Exercises F,G and DIY pgs. 46-47

Articles: Do Exercise A and DIY pgs. 21-28

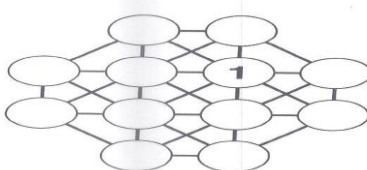
HINDI

- 1) अपने परिवार के प्रत्येक सदस्य का चित्र सहित संक्षेप में वर्णन करें व आप प्रत्येक सदस्य की कौन सी एक अच्छी बात ग्रहण करना चाहते हैं बताइए।
- 2) दी गई कहानी के चित्र व पत्रों को देख कर अपने शब्दों में कहानी लिखिए।
- 3) प्रतिदिन का एक सुलेख लिखिए।

MATHS

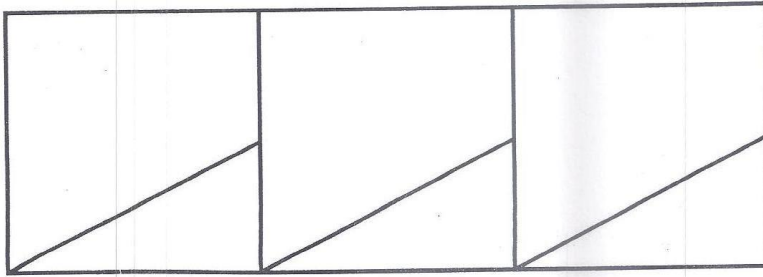
Do the following questions –

- 1) 12 ANGRY NUMBERS
The numbers 1 through 12 are really angry! No two consecutive numbers want to be next to each other. Can you help them? Write the numbers in the circles so that no line connects two consecutive numbers.


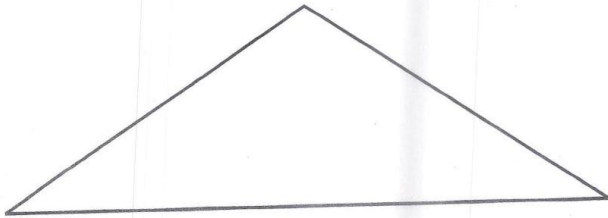


Ques2)

Cut each piece along the solid lines. You will get three triangles and three quadrilaterals.



Try to form the following shapes with the block pieces and paste any one of them below.



What other shapes can you make?

You can play this game with your friends. So go ahead and enjoy!

Ques3) Find the numbers and fill in the box.

2	+	18	=	
+		-		+
	-		=	4
=		=		=
14	+		=	

SCIENCE

- 1) Write down the following emergency telephone numbers in your scrap book
 - Fire brigade
 - Ambulance
 - Nearest hospital
 - Family doctor
 - Police station
- 2) Collect pictures of some rare animals and birds and Write their names in scrap book
- 3) Draw a labeled diagram of eye given on pg 83 using half chart.
- 4) Collect and paste pictures related to environment pollution in your scrapbook.
- 5) There are words from Chapter- 3 “Safety and first Aid ”. Find the words and circle the words using colour pencil.

A	G	V	C	B	F	F	I	E	B	F	H	Y
F	V	E	F	H	I	I	D	C	S	R	B	D
S	F	B	V	F	R	R	A	B	I	E	S	K
X	S	B	Y	R	E	S	L	I	N	G	P	B
F	C	J	S	A	F	T	K	D	Z	F	R	U
Q	Y	L	J	C	I	A	T	Y	Q	W	A	D
I	H	U	N	T	G	I	A	D	F	J	I	B
P	K	R	L	U	H	D	I	M	J	G	N	L
M	R	F	S	R	T	I	B	U	R	N	S	P
H	N	O	D	E	I	H	K	W	A	D	P	R
C	Z	A	B	A	N	D	A	G	E	Y	M	D
J	G	V	A	M	G	T	S	J	B	K	K	H

SOCIAL. SCIENCE

FOOD PLATTER

- (a) Paint a plain thermocol plate with any bright fabric paint.
- (b) Let it dry for 3-4 hours.
- (c) Paste the pictures of 5 popular dishes of the continent allotted to you.

Roll No.

1 – 5

Asia

6 – 10	Africa
11 – 15	Australia
16 – 20	North America
21 – 25	South America
26 – 30	Europe

- Make antique jewellery like Egyptians .you can use small broom sticks or any waste material.
- Prepare at least 5 lines on each topic to enact in front of your class 4 assembly after vacations.

GENERAL KNOWLEDGE

Do Holidays Homework-1 given on Pg 30-31 of your G.K book

ARTS

Do the following pages of your ARTS book

- Pg no. 4 (Wax Crayons)
- Pg no. 7 (paste pencil wastes with the help of glue)
- Pg no.13 (Sabudana pasting)
- Pg no. 14 (Straw Pasting)

INFORMATION TECHNOLOGY

- Differentiate between Hardware and Software and write on A3 size sheet.
- Collect 10 pictures of smart gadgets from newspaper and paste on A3 size sheet
- Design these posters in MS Word and take prints of them.

Project 1: Design an attractive poster on Summer Camp.



Project 2: Make a poster. Take a print out and paste on your desk wall.

