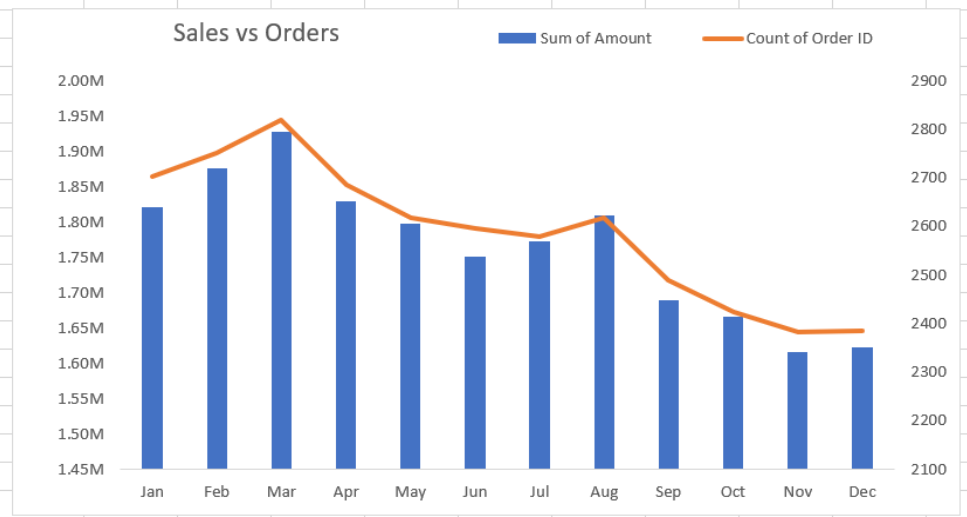


File Home Insert Page Layout Formulas Data Review View Developer Help Inquire Power Pivot Tell me what you want to do

Clipboard Font Alignment Number Styles Cells Editing Add-ins

	A	B	C	D	E	F	G	H	I	J	K	L	M	N	O	P	Q	R	S	T	U
1																					
2																					
3	Row Labels	Sum of Amount	Count of Order ID																		
4	Jan	1820601	2702																		
5	Feb	1875932	2750																		
6	Mar	1928066	2819																		
7	Apr	1829263	2685																		
8	May	1797822	2617																		
9	Jun	1750966	2597																		
10	Jul	1772300	2579																		
11	Aug	1808505	2617																		
12	Sep	1688871	2490																		
13	Oct	1666662	2424																		
14	Nov	1615356	2383																		
15	Dec	1622033	2384																		
16																					
17																					
18																					
19																					
20																					
21																					
22																					
23																					
24																					
25																					
26																					
27																					
28																					
29																					
30																					



Clipboard: Cut, Copy, Paste, Format Painter

Font: Calibri, 11, Bold, Italic, Underline, Text Color, Background Color

Alignment: Wrap Text, Merge & Centre

Number: General, Currency, Percentage, Decimals

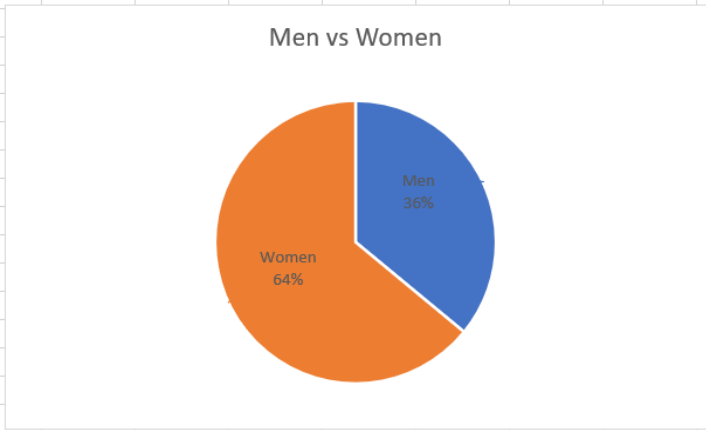
Styles: Conditional Formatting, Format as Table, Cell Styles

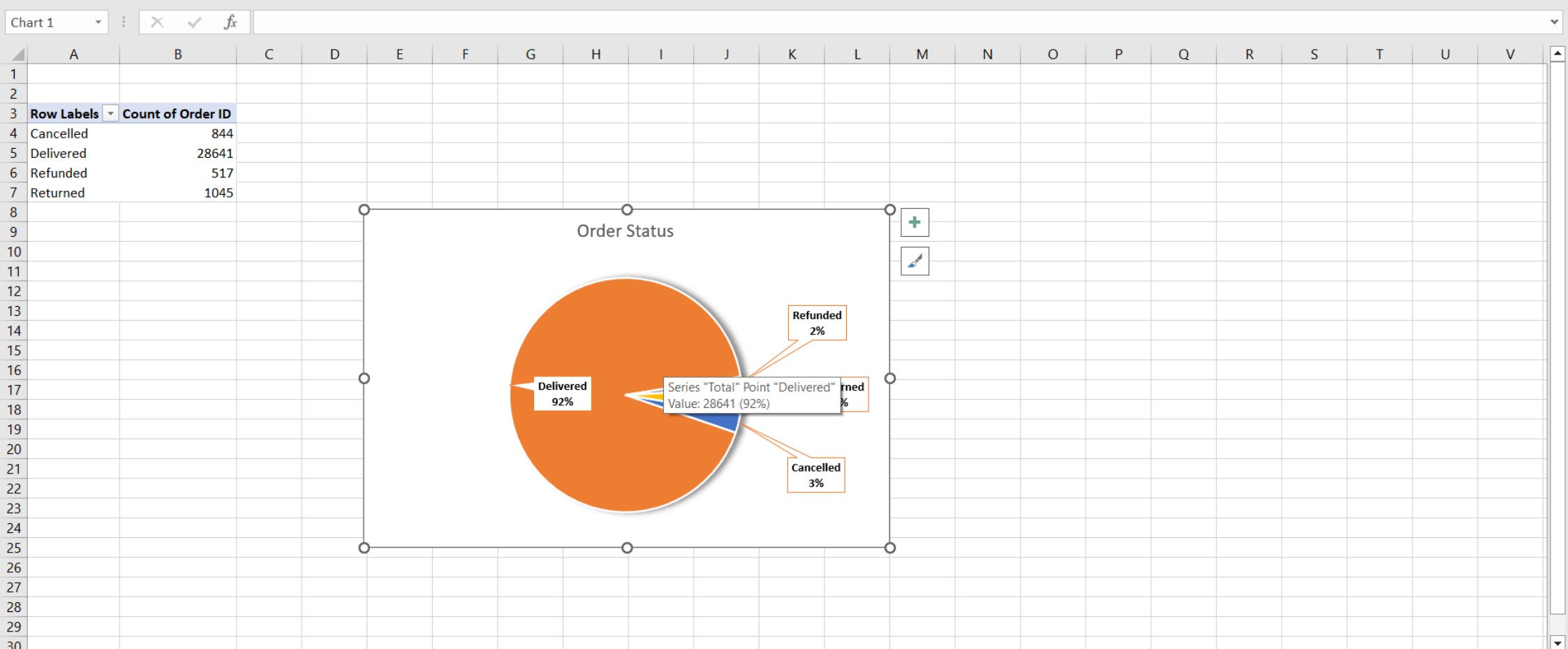
Cells: Insert, Delete, Format

Editing: AutoSum, Fill, Clear, Sort & Filter, Find & Select

Add-ins: Add-ins

	A	B	C	D	E	F	G	H	I	J	K	L	M	N	O	P	Q	R	S	T	U	V
1																						
2																						
3	Row Labels	Sum of Amount																				
4	Men	7613604																				
5	Women	13562773																				
6																						
7																						
8																						
9																						
10																						
11																						
12																						
13																						
14																						
15																						
16																						
17																						
18																						
19																						
20																						
21																						
22																						
23																						
24																						
25																						
26																						
27																						
28																						
29																						
30																						





File Home Insert Page Layout Formulas Data Review View Developer Help Inquire Power Pivot Tell me what you want to do

Clipboard: Cut, Copy, Paste, Format Painter

Font: Calibri, 11, Bold, Italic, Underline, Text Color, Background Color

Alignment: Wrap Text, Merge & Centre

Number: General, Currency, Percentage, Decimals

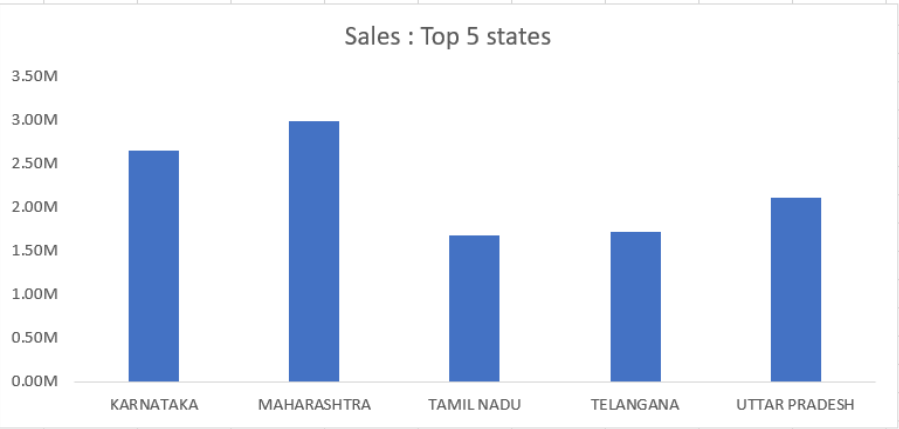
Styles: Conditional Formatting, Format as Table, Cell Styles

Cells: Insert, Delete, Format

Editing: AutoSum, Fill, Clear, Sort & Filter, Find & Select

Add-ins

	A	B	C	D	E	F	G	H	I	J	K	L	M	N	O	P	Q	R	S	T	U	V
1																						
2																						
3	Row Labels	Sum of Amount																				
4	KARNATAKA	2646358																				
5	MAHARASHTRA	2990221																				
6	TAMIL NADU	1678877																				
7	TELANGANA	1712439																				
8	UTTAR PRADESH	2104659																				
9																						
10																						
11																						
12																						
13																						
14																						
15																						
16																						
17																						
18																						
19																						
20																						
21																						
22																						
23																						
24																						
25																						
26																						
27																						
28																						
29																						
30																						



File Home Insert Page Layout Formulas Data Review View Developer Help Inquire Power Pivot Tell me what you want to do

Clipboard: Cut, Copy, Paste, Format Painter

Font: Calibri, 11, Bold, Italic, Underline, Text Color, Background Color

Alignment: Wrap Text, Merge & Centre

Number: General, Currency, Percentage, Decimals

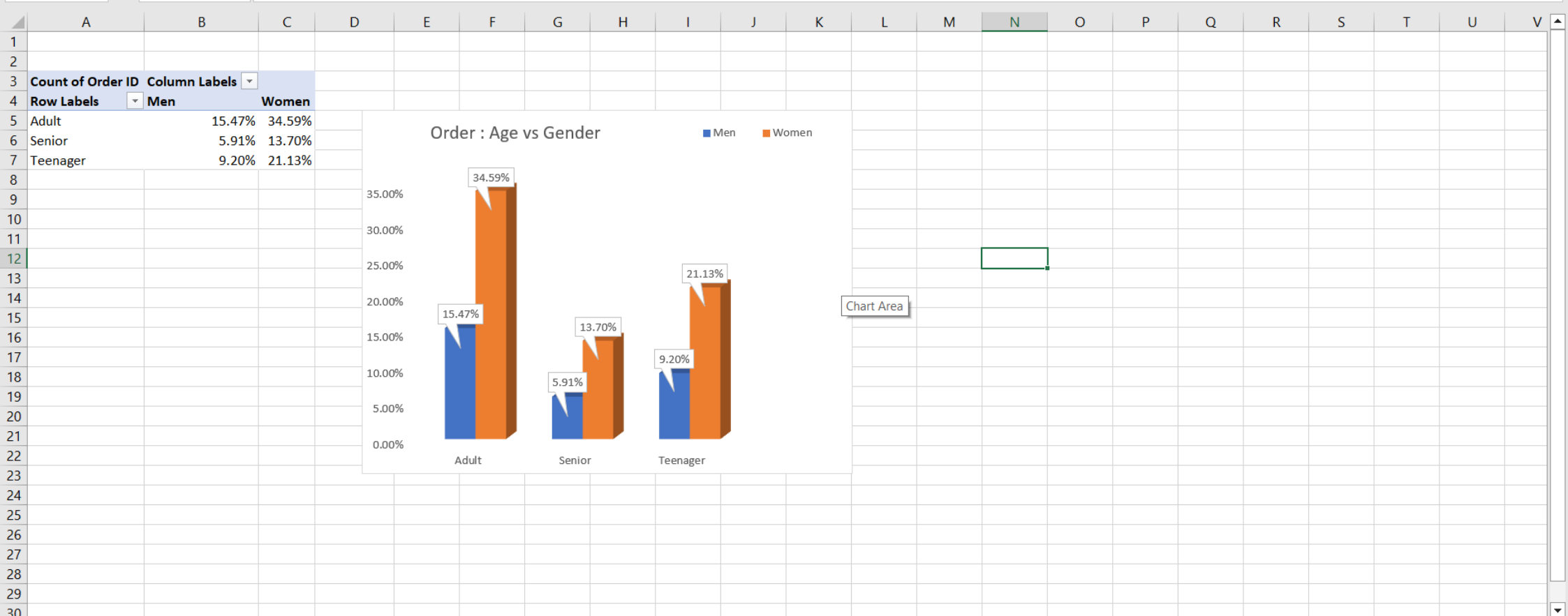
Styles: Conditional Formatting, Format as Table, Cell Styles

Cells: Insert, Delete, Format

Editing: AutoSum, Fill, Clear, Sort & Filter, Find & Select

Add-ins

N12



P11 f_x

[illegible]

File Home Insert Page Layout Formulas Data Review View Developer Help Inquire Power Pivot Tell me what you want to do

Clipboard: Cut, Copy, Paste, Format Painter

Font: Calibri, 11, Bold, Italic, Underline, Text Color, Background Color

Alignment: Wrap Text, Merge & Centre

Number: General, Currency, Percentage, Decimals

Styles: Conditional Formatting, Format as Table, Cell Styles

Cells: Insert, Delete, Format

Editing: AutoSum, Fill, Clear, Sort & Filter, Find & Select

Add-ins

A1

A B C D E F G H I J K L M N O P Q R S T U V W

Vrinda Store Data

