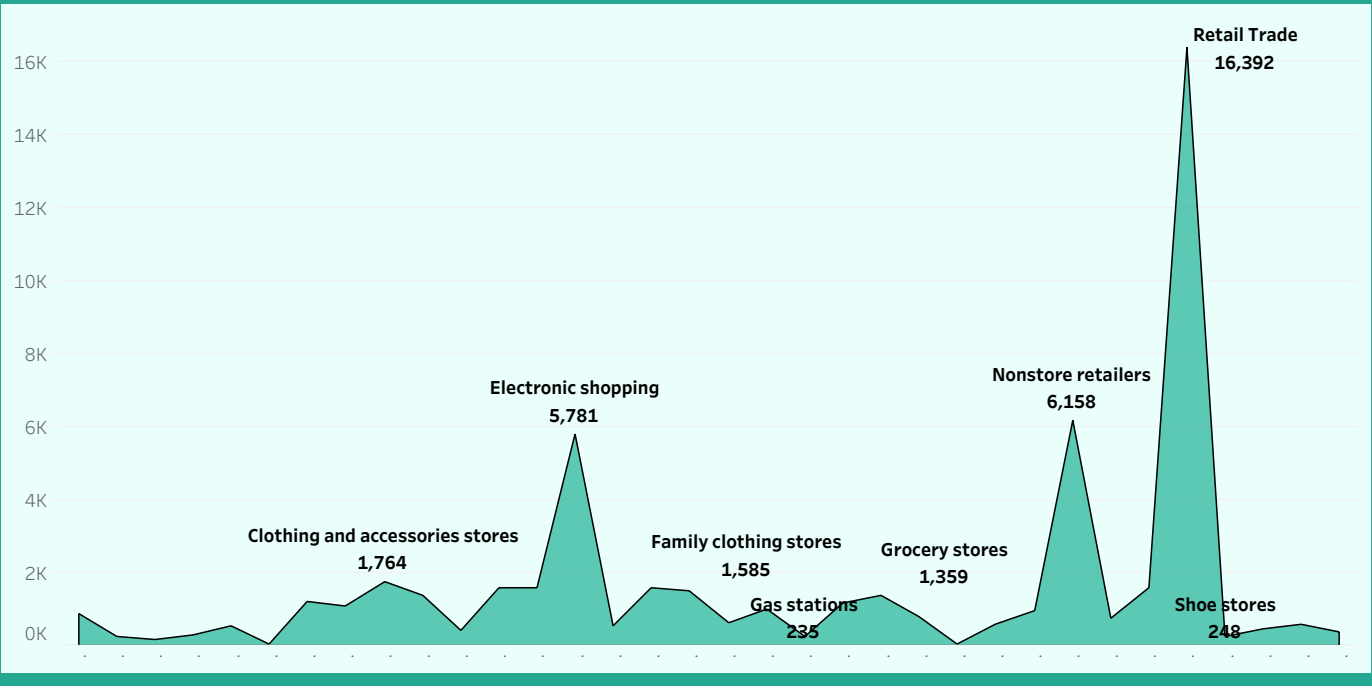


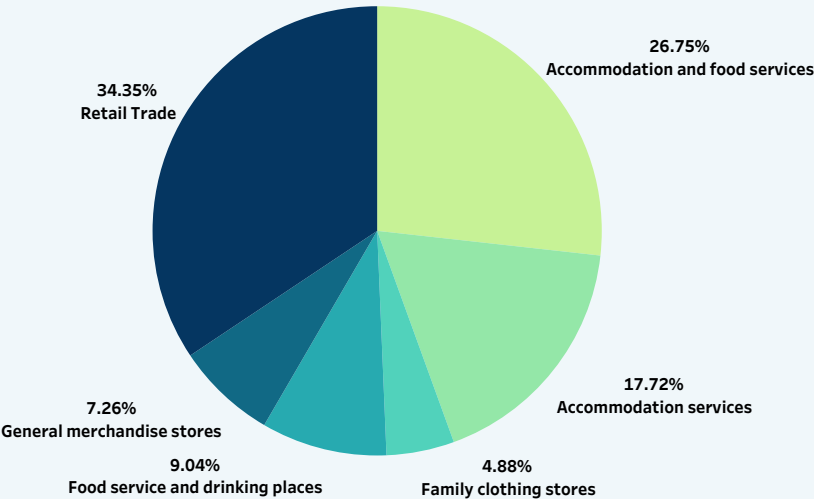
Expenses_2

Transporation: This density map portra..	Taxes & Licenses: This pie chart illustr..	Employee Cost: This split bar chart provi..	Fuel: This pie chart illustrates the prop..	Expenses YoY: This line chart presents ..	Maintenance: This line chart illustrate..
------------------------------------------	--------------------------------------------	---------------------------------------------	---------------------------------------------	-------------------------------------------	-------------------------------------------



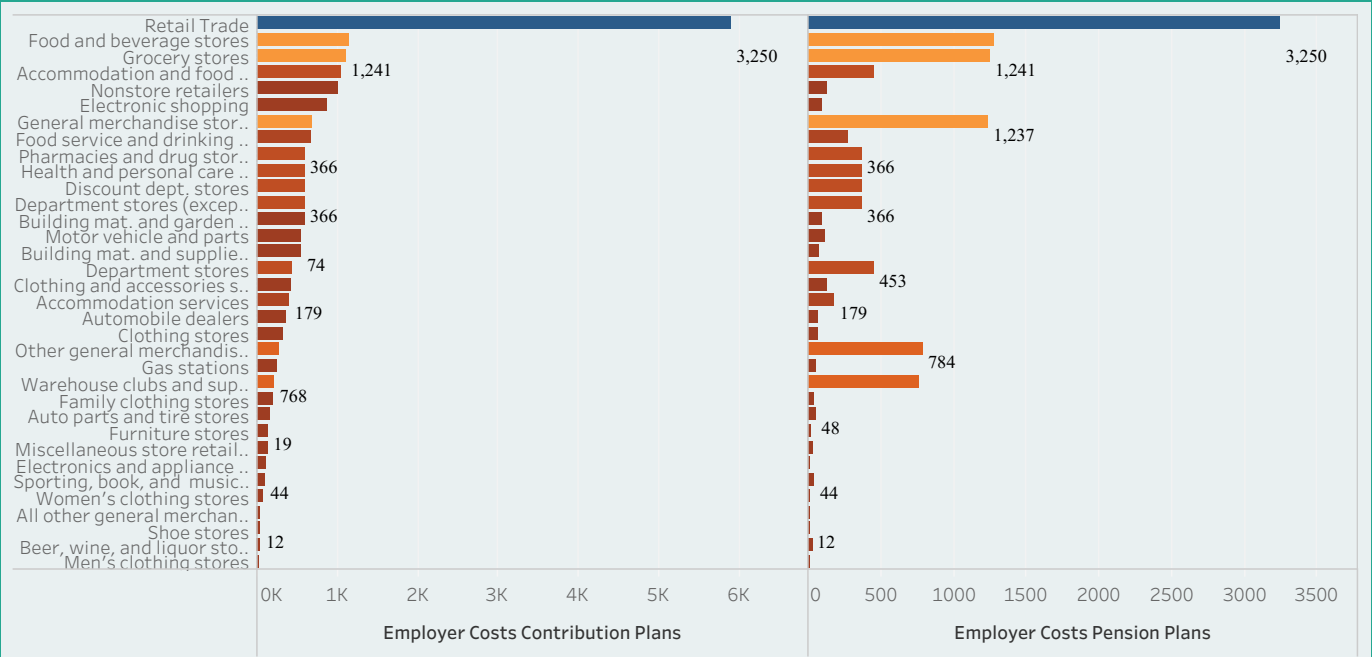
Expenses_2

Transporation: This density map portra..	Taxes & Licenses: This pie chart illustr..	Employee Cost: This split bar chart provi..	Fuel: This pie chart illustrates the prop..	Expenses YoY: This line chart presents ..	Maintenance: This line chart illustrate..
------------------------------------------	--------------------------------------------	---------------------------------------------	---------------------------------------------	-------------------------------------------	-------------------------------------------



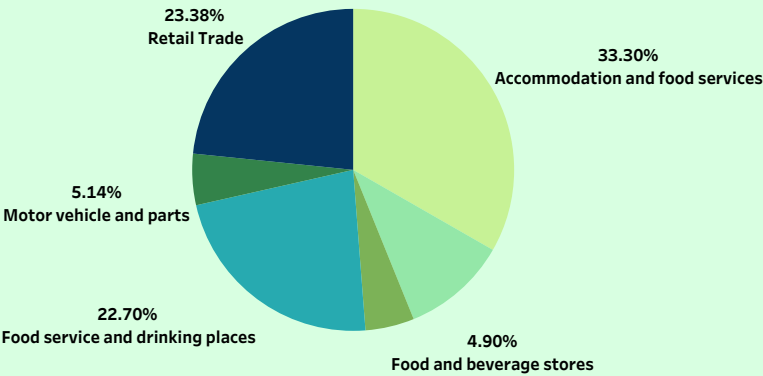
Expenses_2

Transportation: This density map portra..	Taxes & Licenses: This pie chart illustr..	Employee Cost: This split bar chart provi..	Fuel: This pie chart illustrates the prop..	Expenses YoY: This line chart presents ..	Maintenance: This line chart illustrate..
-------------------------------------------	--------------------------------------------	---------------------------------------------	---------------------------------------------	-------------------------------------------	-------------------------------------------



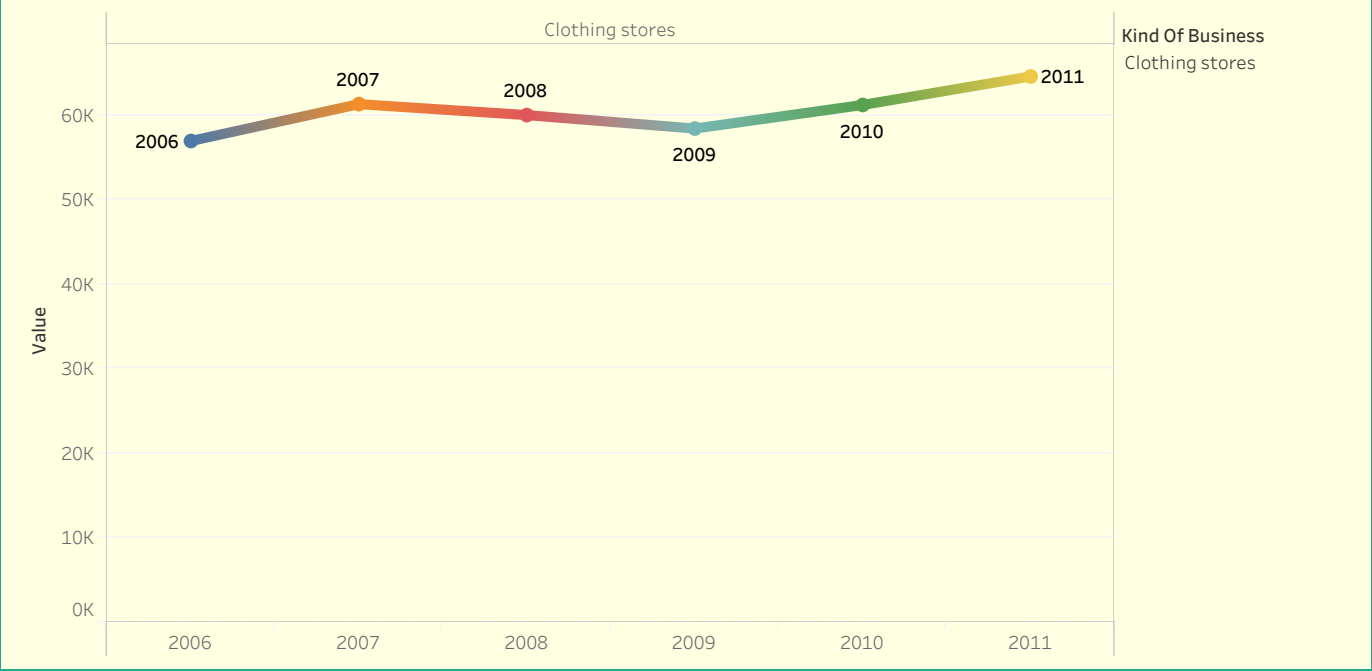
Expenses_2

Transporation: This density map portra..	Taxes & Licenses: This pie chart illustr..	Employee Cost: This split bar chart provi..	Fuel: This pie chart illustrates the prop..	Expenses YoY: This line chart presents ..	Maintenance: This line chart illustrate..
------------------------------------------	--------------------------------------------	---------------------------------------------	---------------------------------------------	-------------------------------------------	-------------------------------------------



Expenses_2

Transporation: This density map portra..	Taxes & Licenses: This pie chart illustr..	Employee Cost: This split bar chart provi..	Fuel: This pie chart illustrates the prop..	Expenses YoY: This line chart presents ..	Maintenance: This line chart illustrate..
------------------------------------------	--------------------------------------------	---------------------------------------------	---------------------------------------------	-------------------------------------------	-------------------------------------------



Expenses_2

Transporation: This density map portra..	Taxes & Licenses: This pie chart illustr..	Employee Cost: This split bar chart provi..	Fuel: This pie chart illustrates the prop..	Expenses YoY: This line chart presents ..	Maintenance: This line chart illustrate..
------------------------------------------	--------------------------------------------	---------------------------------------------	---------------------------------------------	-------------------------------------------	-------------------------------------------

