

PIZZA SALES REPORT

Pizza Category

All



Home

Best/Worst Sellers

Next

817.86K

Total Revenue

50K

Total Pizzas Sold

21K

Total Orders

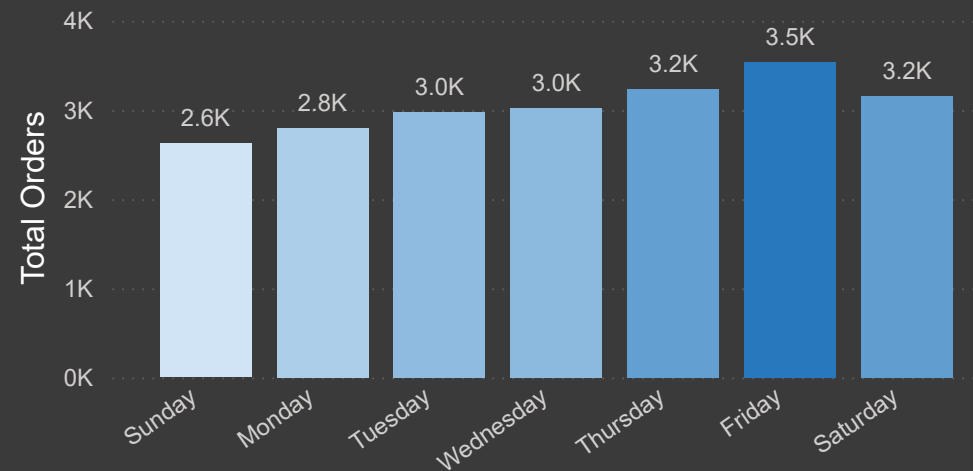
2.32

Avg Pizzas Per Order

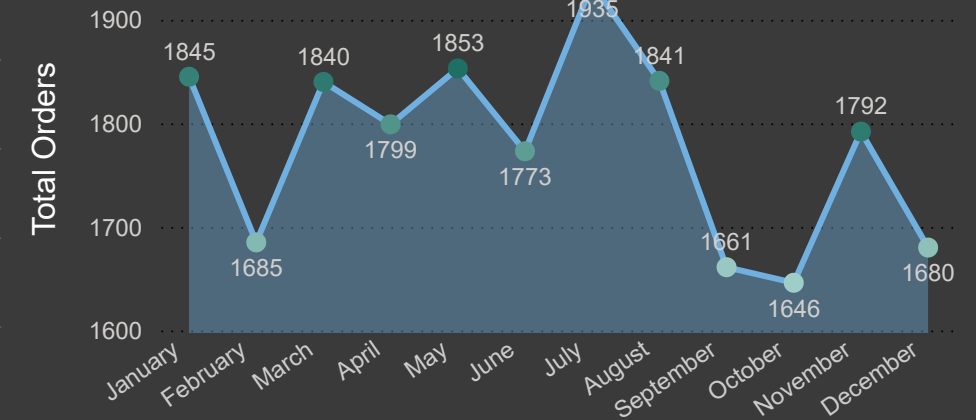
38.31

Avg Order Value

Daily Trend for Total Orders



Monthly Trend for Total Orders



BUSIEST DAYS & TIME

DAYS

Orders are **highest** on **Thursday** and **Friday** evenings.

MONTHS

There are the **highest** number of orders in **January** and **July**

SALES PERFORMANCE

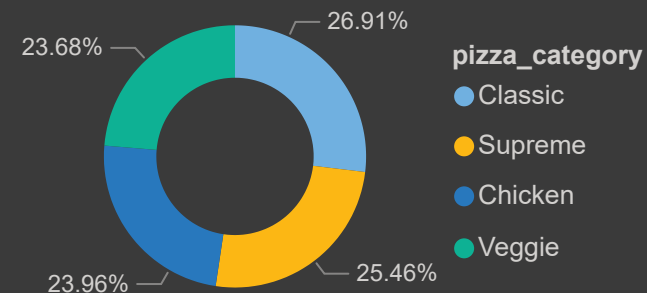
CATEGORY

Classic Category contributes to **maximum** sales and total orders.

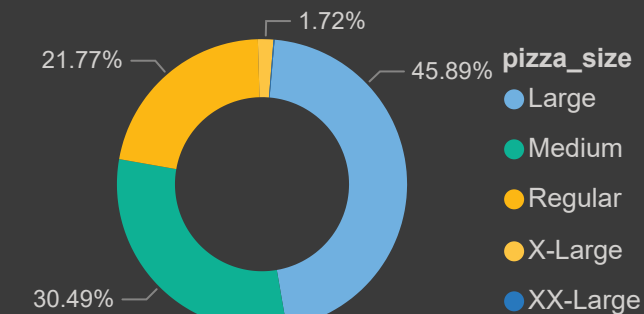
SIZE

Large size pizza contributes to **maximum** sales.

Percentage of Sales By Pizza Category



Percentage of Sales By Pizza Size



Total Pizzas Sold by pizza_category

