

Super Store Sales Dashboard

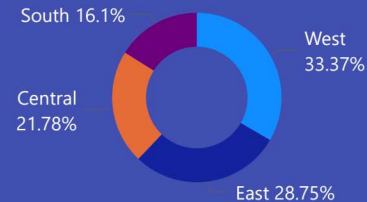
Central

East

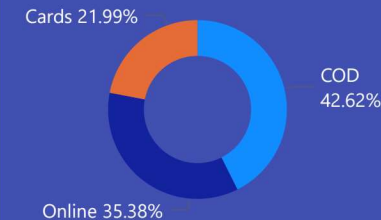
South

West

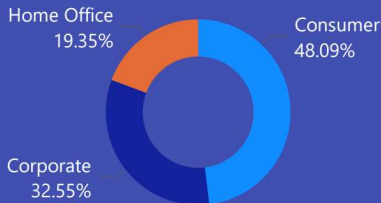
Sales by Region



Sum of Sales by Payment Mode



Sum of Sales by Segment



Quantity

22K

Sales

1.57M

Profit

175.2...

Ship Date

10

Sales by Year

Year ● 2019 ● 2020



Monthly Profit by Year

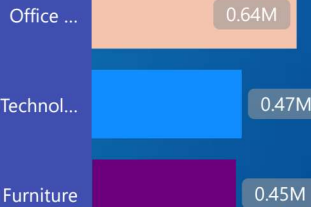
Year ● 2019 ● 2020



Sales by Ship Mode



Sales by Category



Sum of Sales by State



Sales by Sub Category

