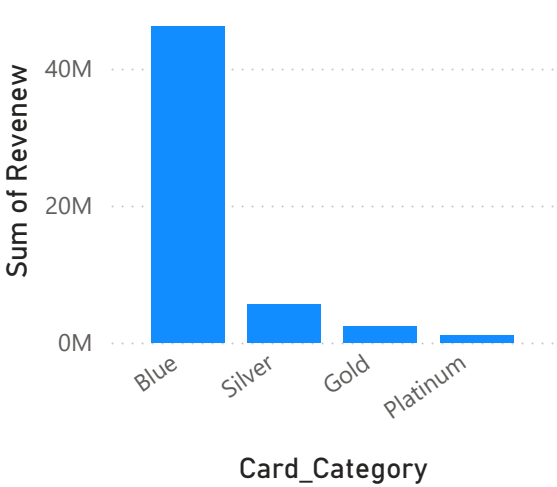


Sum of Revenew by Card_Category

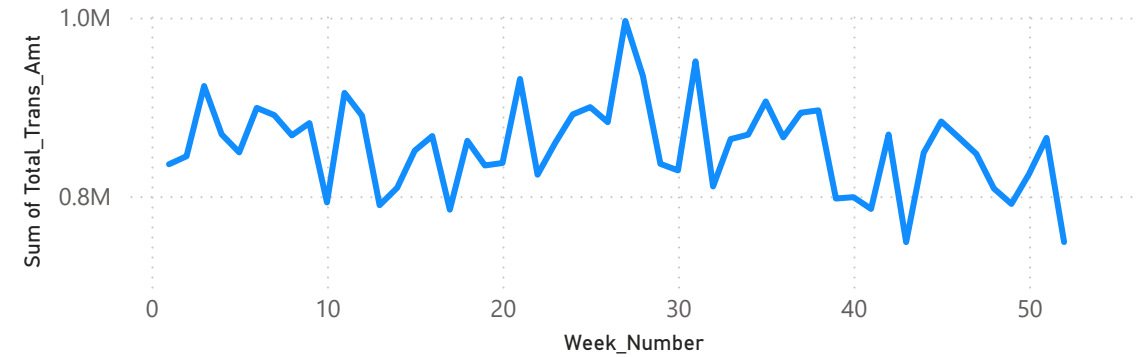


Week_Number	Previous_week_Revenew	Current_week_Revenew	wow_revenew
52	10,70,439.10	933134	-13%
51	10,26,549.11	1070439	4%
50	9,80,152.37	1026549	5%
49	10,08,776.60	980152	-3%
48	10,47,120.33	1008777	-4%
47	10,78,915.24	1047120	-3%
46	10,94,926.59	1078915	-1%
45	10,63,063.37	1094927	3%
44	9,34,631.07	1063063	14%

Delinquent_Acc	%GT Count of Delinquent_Acc
0	93.93%
1	6.07%
Total	100.00%

Activation_30_Days	%GT Count of Activation_30_Days
0	42.53%
1	57.47%
Total	100.00%

Sum of Total_Trans_Amt by Week_Number



Delinquent_Acc	Blue-collar	Businessman	Govt	Retirees	Selfemployeed	White-collar	Total
0	1492	1800	1412	925	2408	1457	9494
1	87	101	113	61	167	85	614
Total	1579	1901	1525	986	2575	1542	10108

Credit Card Transaction Report

Total Revenue

55M

Total Interest

8M

Transaction
Amount

45M

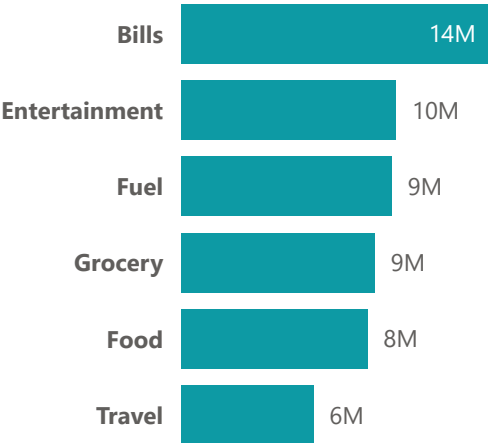
Transaction
Count

656K

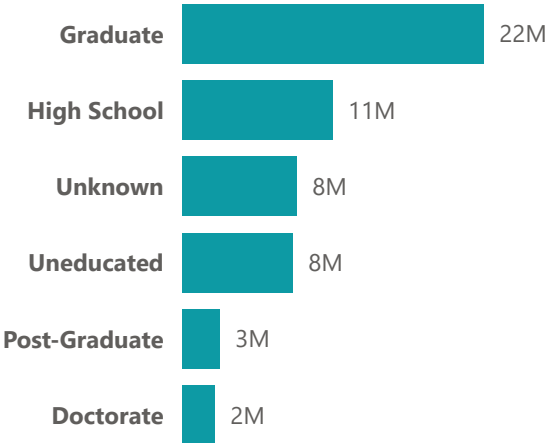
Card_Category Sum of Revenew Sum of Interest_Earned Sum of Annual_Fees

Blue	46139398	6495888	2685635
Gold	2454072	373784	56210
Platinum	1135608	161629	20665
Silver	5586332	812081	187505
Total	55315410	7843382	2950015

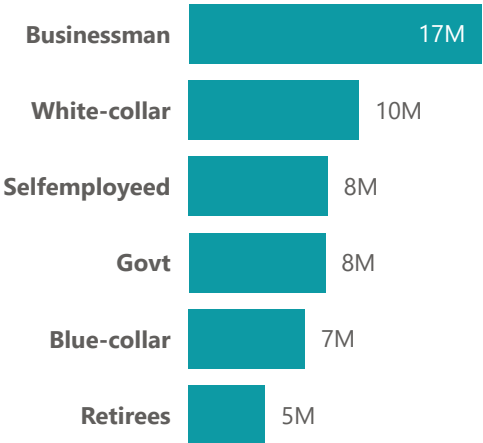
Revenue by Expenditure Type



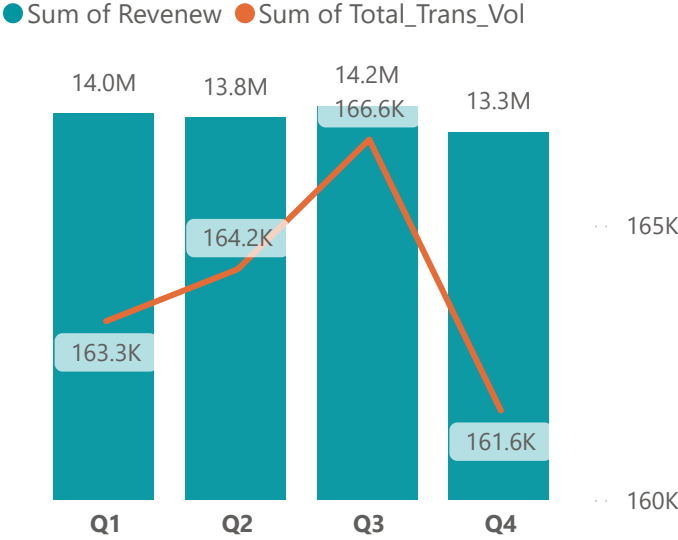
Revenue by Education



Revenue by Customer Job



QTR Revenue and Total Trans Count



Week_Start_Date

All

F

M

Silver

Blue

Gold

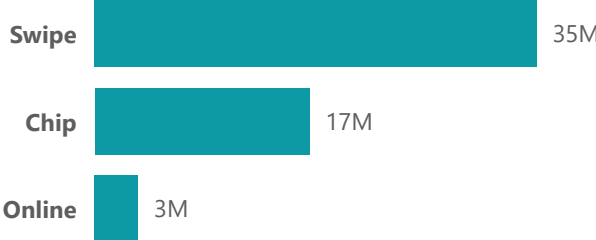
Platinum

low

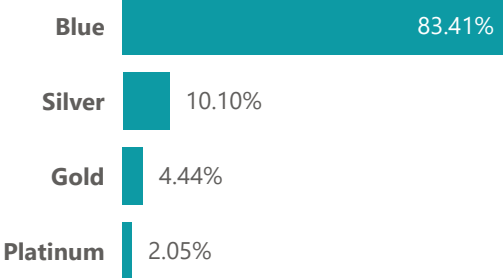
Med

High

Revenue by Use Chip



Revenue by Card Category



Credit Card Customer Report

Total Revenue

55M

Total Income

576M

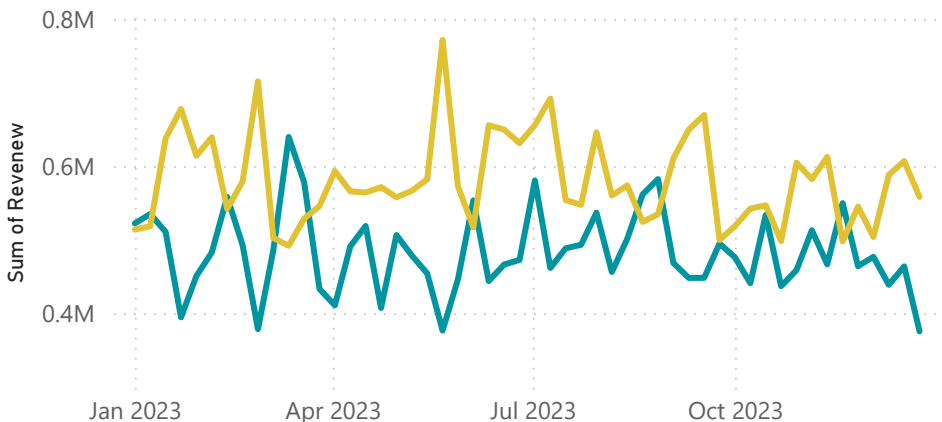
Total Interest

8M

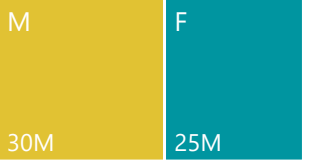
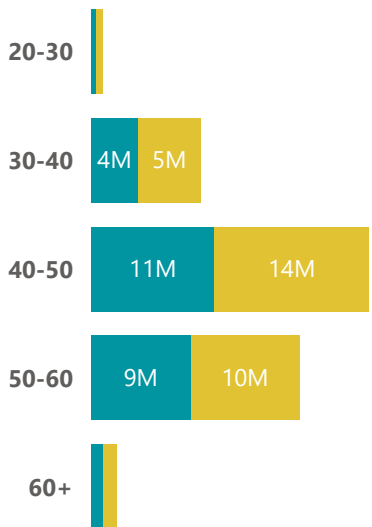
CSS

3.19

Revenue by Week



Revenue by Age_Group



Week_Start_Date

All

Swipe

Online

Chip

Silver

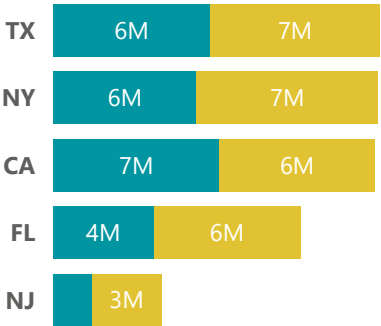
Blue

Gold

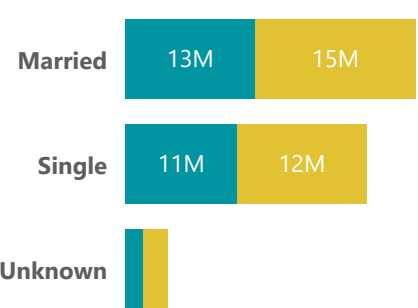
Platinum

Customer_Job	Sum of Reneww	Sum of Interest_Earned	Sum of Income
Blue-collar	6904279	952801	72262158
Businessman	17387832	2539390	186959919
Govt	8111701	1160016	88773989
Retirees	4535184	630359	48675030
Selfemployeed	8261758	1119742	75313288
Total	55315410	7843382	575914439

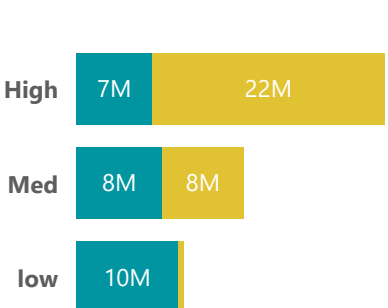
Top 5 States



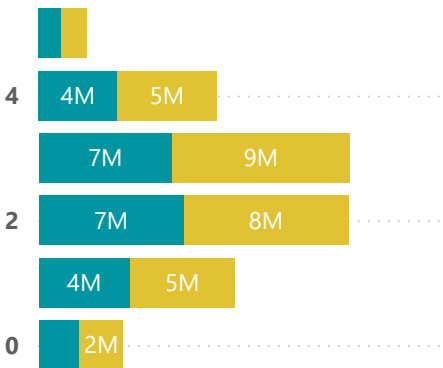
Revenue By Marital Status



Revenue by Income Group



Revenue by Dependent



Revenue by Education

