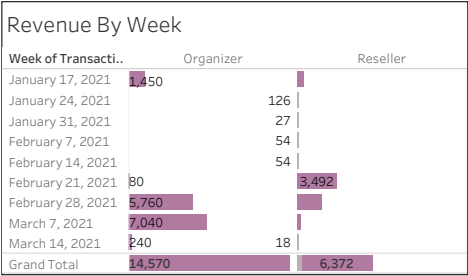
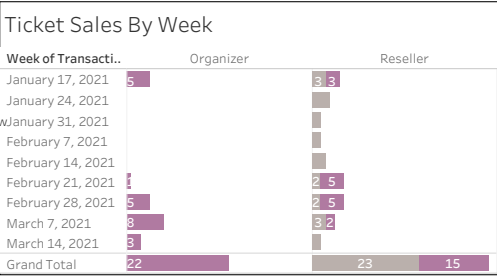
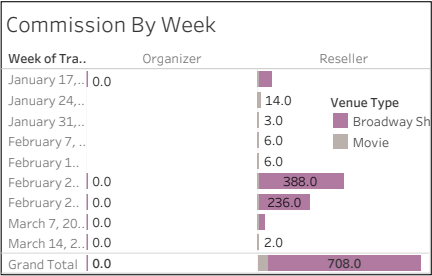


FlickFix- Movie Analytics Dashboard



Ticket Sales By Show

		Venue Nm									
Venue Type	Show Nm	Ticket_id_count					Total_revenue				
		Ambas sado..	AMC Midt..	Belasc o The..	Gersh win T..	Majes tic Th..	Amba ssad..	AMC Midt..	Belasc o The..	Gersh win T..	Majes tic Th..
Broadway Show	Company				18					3,074	
	Girl From The ..		3							504	
	The Phantom ..					13					####
	Wicked	3					720				
	Total	3		3	18	13	720		504	3,074	####
Movie	Ford v Ferrari		3							54	
	Forrest Gump		3					63			
	Inception		3					45			
	Joker		3					45			
	Soul		3					54			
	Star Wars Epis..		5					117			
	The Lord of Th..		3					45			
	Total		23					423			
Grand Total		3	23	3	18	13	720	423	504	3,074	####

Sales_details

Type	Sales Channel	Ticket_id_count	Total Sale	Commission Payable	Total_revenue	Average_revenue
Organizer	Box_Office	5	1,450	0	1,450	250
	Online	7	12,000	0	12,000	2,800
	Website	10	1,120	0	1,120	400
	Total	22	14,570	0	14,570	3,450
Reseller	Android	9	830	83	747	306
	Booth	3	560	56	504	108
	IOS	13	1,180	118	1,062	333
	Website	13	4,980	498	4,482	1,521
	Total	38	7,550	755	6,795	2,268
Grand Total		60	22,120	755	21,365	5,718