

Credit Card Transaction Report

Revenue
Generated

56.5M

Interest
Earned

8.0M

Transaction
Amount

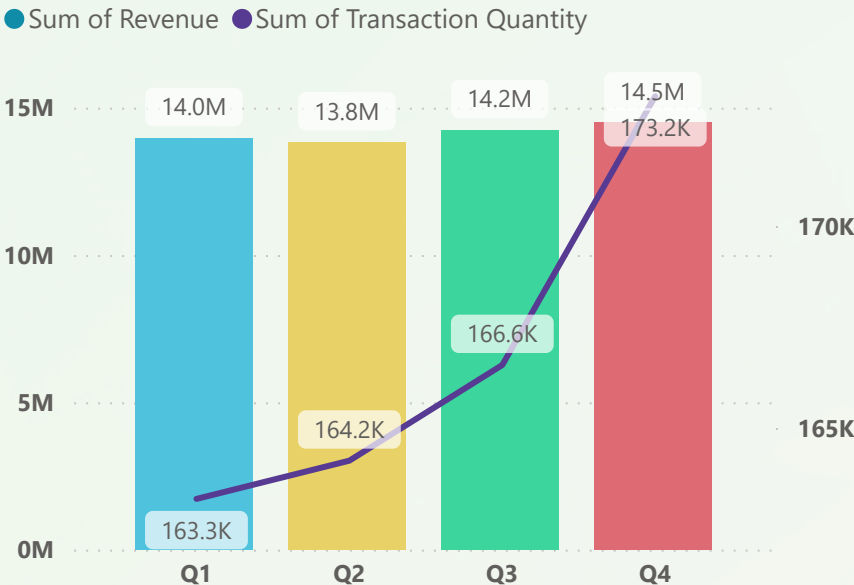
45.5M

Transaction
Count

667.2K

Card Category	Revenue	Transaction Amount	Interest Earned
Blue	47188612	37840749	6614173
Silver	5659109	4647596	821923
Gold	2533682	2091362	384755
Platinum	1135608	953314	161629
Total	56517011	45533021	7982480

Revenue and Transaction Quantity by Quarter



Week

All

F

M

Gold

Silver

Blue

Platinum

Low

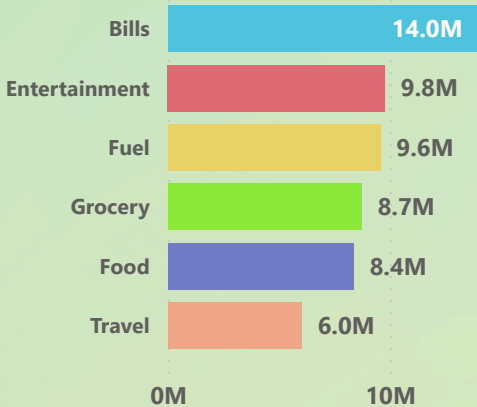
Medium

High

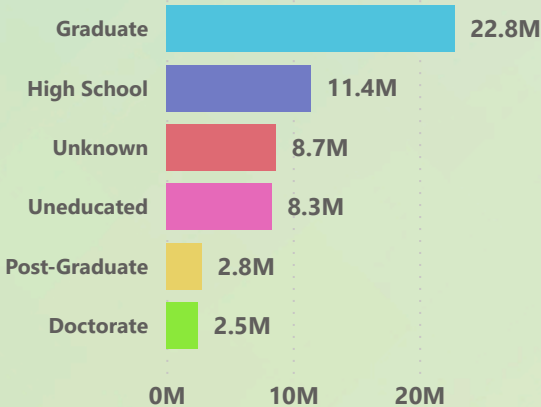
Revenue by Payment Mode



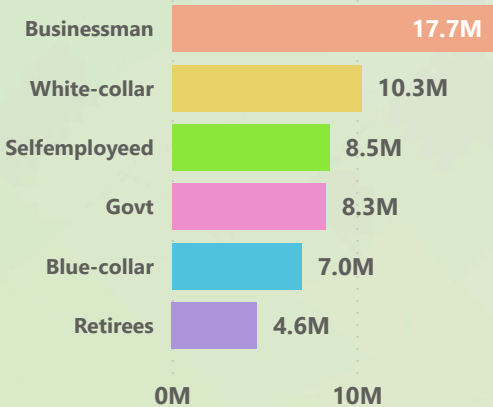
Revenue by Expenditure Type



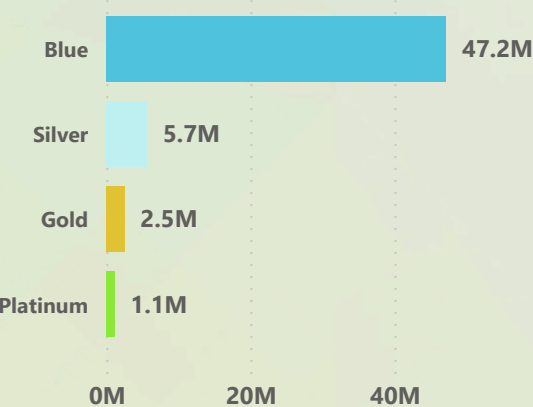
Revenue by Education Level



Revenue by Customer Job



Revenue by Card Category



Credit Card Customer Report

Q4

Q3

Q2

Q1

Week

All

Revenue Generated

56.5M

Interest Earned

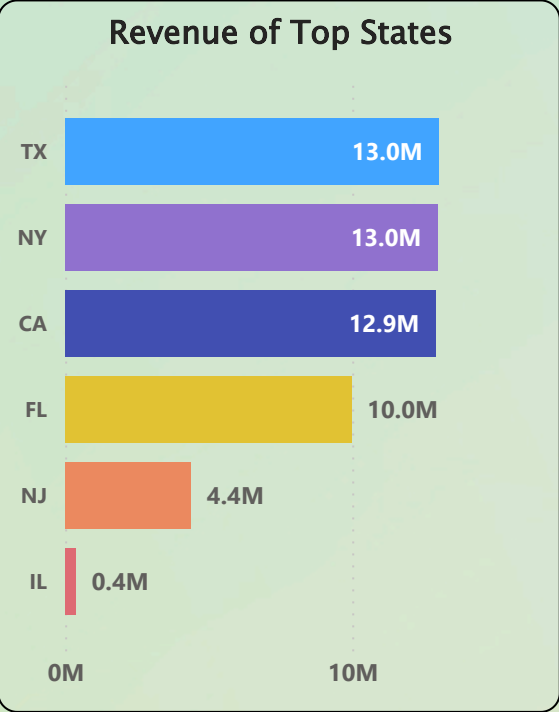
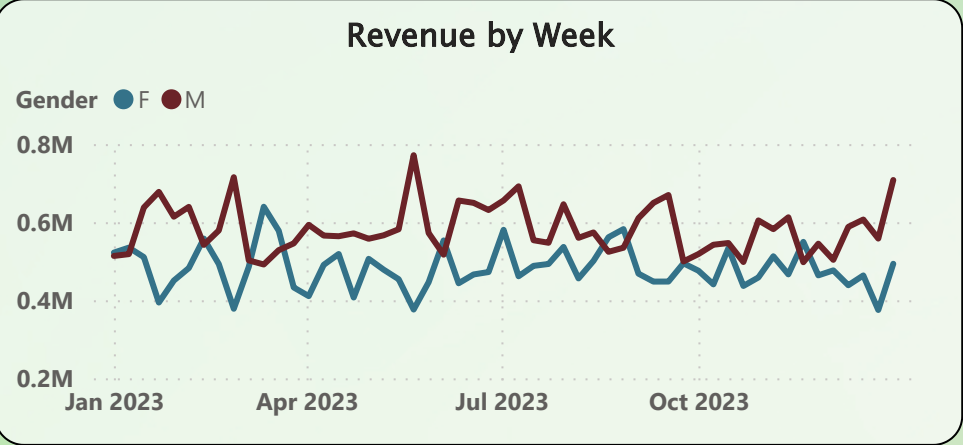
8.0M

Average Income

57K

Satisfaction Score

3.19



M

F

Gold

Silver

Blue

Platinum

Swipe

Online

Chip

Customer Job	Revenue	Interest Earned	Avg Income
Retirees	4617448	641692	49323.4
Blue-collar	7040606	967751	45776.4
Selfemployeed	8542826	1141510	29551.0
Govt	8335534	1182231	58452.2
White-collar	10283124	1464691	67531.0
Businessman	17697472	2584604	98372.3

