












**Conduit Layout (Typical Floor)**

## Legend:

-  F= Ceiling Fan
-  S= 5A-2 pin Switched Socket
-  TV= TV outlet with 3/4" PVC pipe
-  TL= Telephone outlet with 3/4" PVC pipe
-  L=Incandescent Wall Mounted Bracket Light Fitting
-  R= 20A-3pin Switched Socket at 36" Level
-  LCE=Energy Saving Light Fitting (Ceiling Mounted)
-  Ex= Exhaust Fan
-  SB= Switch Board
-  SDB= Sub Distribution Board
-  2 SB get power from 1 line

Project Title	Project Name	Project Address	Group Member's Name and ID	DATE:	SHEET NO.
Conduit Layout	Residential	Mirpur 2	Md Asib Hossain ID: 17181108006 (22)	10 August 2021	05
Typical Floor	Building		Resayet Ahmed ID: 17181108010 (22)	SCALE:  INCH	
			Sujon Saha ID: 17181108012 (22)		
			Uzzal Chakma ID: 17181108028 (22)		