

Credit Card Transaction Report

Silver

Blue

Gold

Platinum

Week_Start_Date

All

Revenue

55M

Total Interest

8M

Amount

45M

Count

656K

F

M

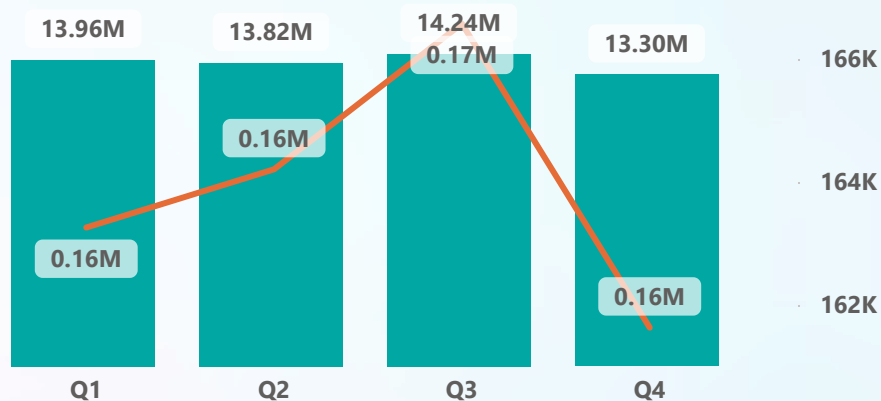
Q4

Q3

Q2

Q1

● Sum of Revenue ● Sum of Total_Trans_Vol



Client by income Group

Med

low Income

High

Type	Total Revenue	Total Amount	Total Interest
------	---------------	--------------	----------------

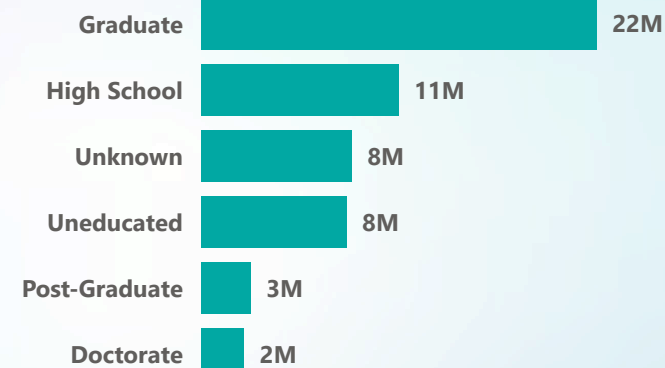
Swipe	34,912,812.00	27894782	4945695
-------	---------------	----------	---------

Chip	16,966,817.00	13850621	2406041
------	---------------	----------	---------

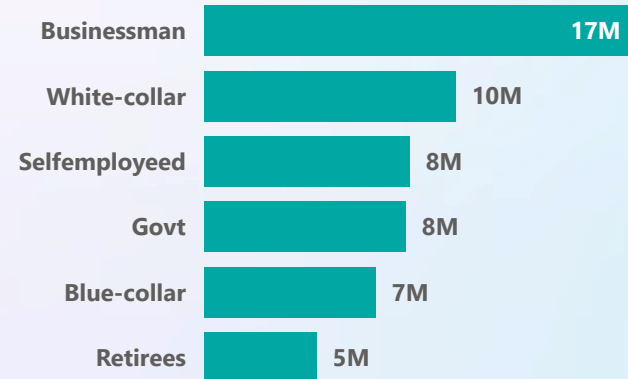
Online	3,435,804.00	2776610	491669
--------	--------------	---------	--------

Total	55,315,433.00	44522013	7843405
-------	---------------	----------	---------

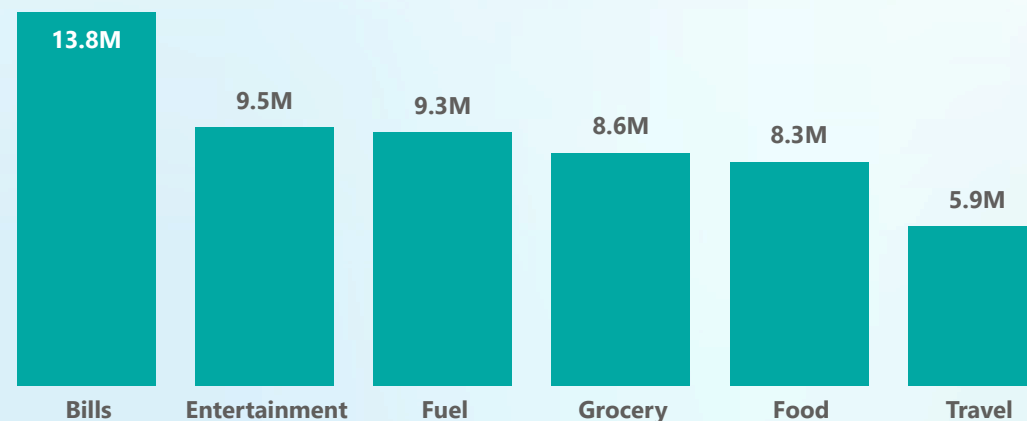
Total Revenue by Education_Level



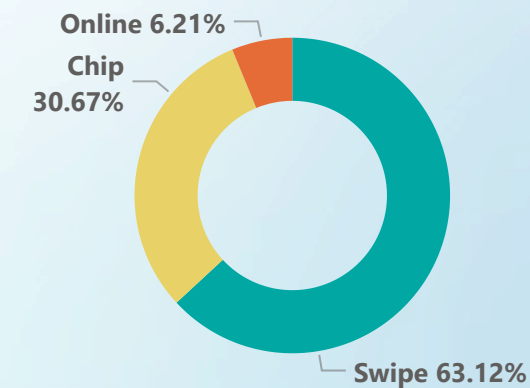
Total Revenue by Customer_Job



Total Revenue by Exp Type



Total Revenue by Use Chip



Credit Card Customer Report

Silver

Blue

Gold

Platinum

Week_Start_Date

All

Revenue

55M

Total Interest

8M

Income

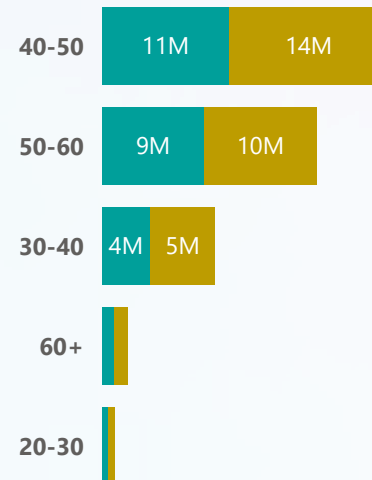
576M

CSS

3.19

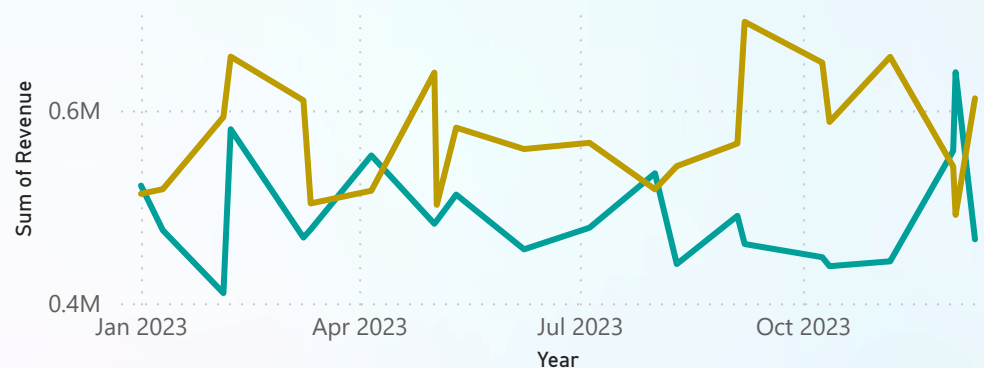
Revenue by AgeGroup

Gender F M



Revenue by Week

Gender F M

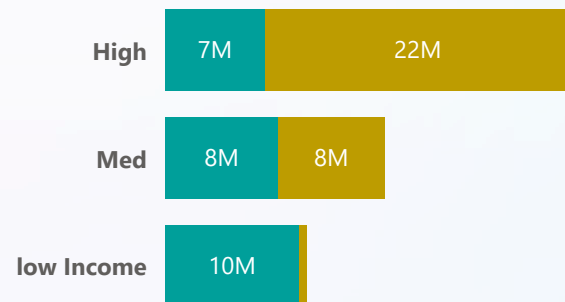


Customer_Job Sum of Revenue Sum of Income Total Interest

Customer_Job	Sum of Revenue	Sum of Income	Total Interest
Blue-collar	6,904,286.00	72262158	952808
Businessman	17,387,832.00	186959919	2539390
Govt	8,111,713.00	88773989	1160028
Retirees	4,535,185.00	48675030	630360
Selfemployed	8,261,747.00	75313288	1119731
White-collar	10,114,670.00	103930055	1441088
Total	55,315,433.00	575914439	7843405

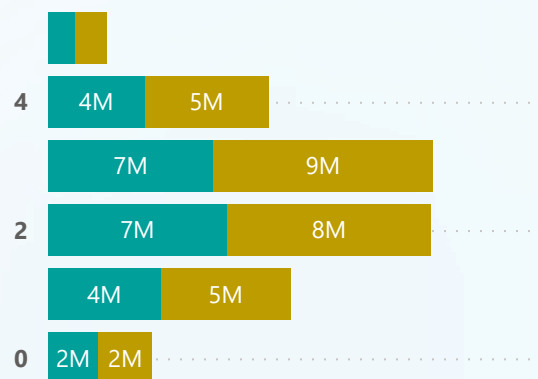
Total Revenue by incomeGroup

Gender F M



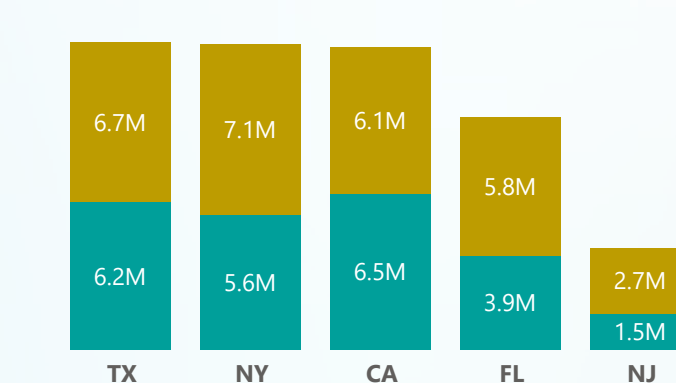
Revenue by Dependent_Count

Gender F M



Top 5 State

Gender F M



Total Revenue by Marital_Status

Gender F M

