

Bank Loan Report | SUMMARY

Summary

Overview

Details

State

All

Grade

All

Purpose

All

Total Loan Applications

38.6K

MTD

MoM

4.3K

6.9%

Total Funded Amount

\$435.8M

MTD

MoM

\$54.0M

13.0%

Total Amount Received

\$473.1M

MTD

MoM

\$58.1M

15.8%

Average Interest Rate

12.0%

MTD

MoM

12.4%

3.5%

Average DTI

13.3%

MTD

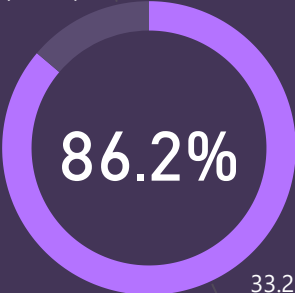
MoM

13.7%

2.7%

Good Loan

5.3K (13.8%)



33.2K  
(86.2%)

Good Loan Applications

33.2K

Good Loan Funded Amount

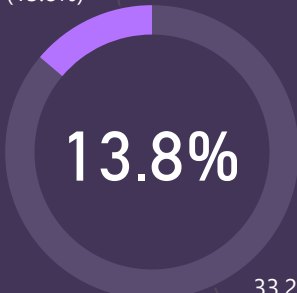
\$370.2M

Good Loan Received Amount

\$435.8M

Bad Loan

5.3K (13.8%)



33.2K  
(86.2%)

Bad Loan Applications

5.3K

Bad Loan Funded Amount

\$65.5M

Bad Loan Received Amount

\$37.3M

Loan Status

Loan Status	Total Loan Application	Total Funded Amount	Total Amount Received	MTD Funded Amount	MTD Total Amount Received	Avg Interest Rate	Average DTI
Charged Off	5333	\$65,532,225	\$37,284,763	\$8,732,775	\$5,324,211	13.88%	14.00%
Current	1098	\$18,866,500	\$24,199,914	\$3,946,625	\$4,934,318	15.10%	14.72%
Fully Paid	32145	\$351,358,350	\$411,586,256	\$41,302,025	\$47,815,851	11.64%	13.17%
Total	38576	\$435,757,075	\$473,070,933	\$53,981,425	\$58,074,380	12.05%	13.33%

# Bank Loan Report | OVERVIEW

Summary

Overview

Details

Select Measure

Total Amount Received

State

All

Grade

All

Good Vs Bad Loan

All

Total Loan Applications

38.6K

MTD

MoM

4.3K

6.9%

Total Funded Amount

\$435.8M

MTD

MoM

\$54.0M

13.0%

Total Amount Received

\$473.1M

MTD

MoM

\$58.1M

15.8%

Average Interest Rate

12.0%

MTD

MoM

12.4%

3.5%

Average DTI

13.3%

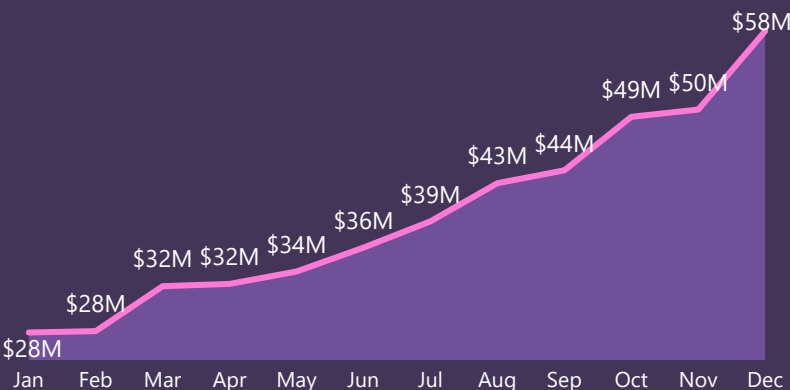
MTD

MoM

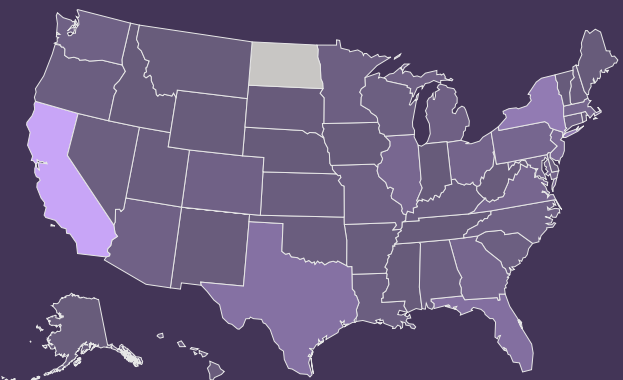
13.7%

2.7%

Total Amount Received by Month

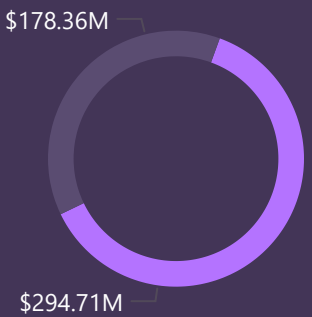


Total Amount Received by Address State

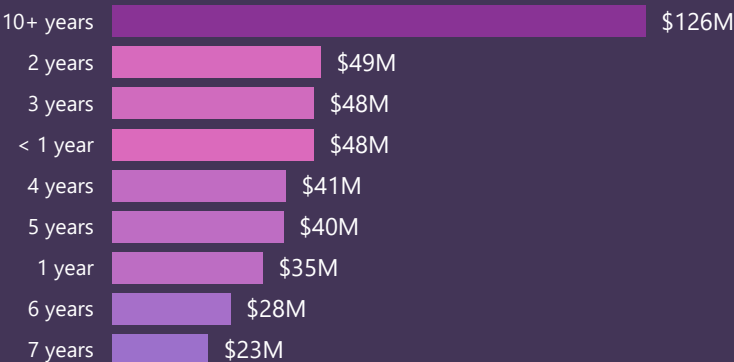


Total Amount Received by term

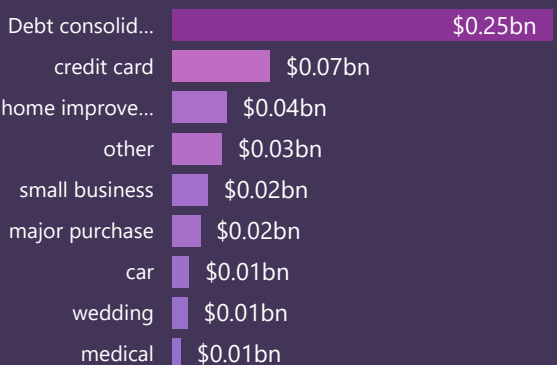
Term 36 months 60 months



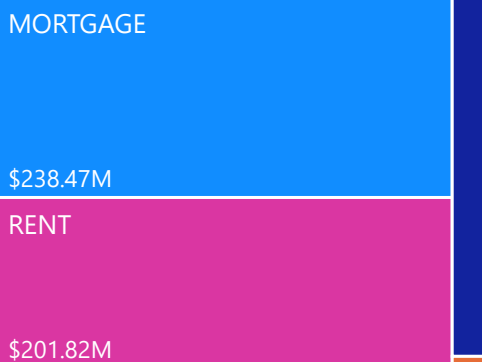
Total Amount Received by Employee Length



Total Amount Received by purpose



Total Amount Received by Home Ownership



# Bank Loan Report | DETAILS

Summary

Overview

Details

Select Measure

Total Amount Received

State

All

Grade

All

Good Vs Bad Loan

All

Total Loan Applications

38.6K

MTD

MoM

4.3K

6.9%

Total Funded Amount

\$435.8M

MTD

MoM

\$54.0M

13.0%

Total Amount Received

\$473.1M

MTD

MoM

\$58.1M

15.8%

Average Interest Rate

12.0%

MTD

MoM

12.4%

3.5%

Average DTI

13.3%

MTD

MoM

13.7%

2.7%

ID	Purpose	Home Ownership	Grade	Sub Grade	Issue Date	Total Funded Amount	Interest	Installment	Total Amount Received
54734	Debt consolidation	RENT	B	B4	August-09-21	\$25,000	0.12	829.10	\$29,330
55742	credit card	RENT	B	B5	May-08-21	\$7,000	0.11	228.22	\$8,216
57245	Debt consolidation	OWN	C	C2	March-10-21	\$1,200	0.13	40.50	\$1,458
57416	Debt consolidation	RENT	C	C3	November-09-21	\$10,800	0.14	366.86	\$13,208
58915	Debt consolidation	RENT	B	B3	April-08-21	\$7,500	0.10	162.34	\$5,844
59006	credit card	MORTGAGE	C	C5	September-09-21	\$3,000	0.14	102.92	\$3,705
61390	credit card	MORTGAGE	A	A5	February-10-21	\$4,000	0.08	125.13	\$4,452
61419	Debt consolidation	RENT	D	D2	February-10-21	\$5,600	0.15	194.02	\$6,475
62102	Debt consolidation	RENT	B	B1	April-10-21	\$3,200	0.10	103.08	\$3,414
65426	car	MORTGAGE	B	B1	August-09-21	\$4,000	0.11	131.22	\$2,755
65618	Debt consolidation	MORTGAGE	C	C3	March-09-21	\$5,000	0.11	87.10	\$3,454
Total						\$435,757,075	4,647.96	12,609,065.75	\$473,070,933