



noteIt

By Team CubeX

24 September 2015



Introduction

- notIt is an android application built for automatic task scheduling according to priority and deadlines.

- **Client Team : N-DAARP**

- **SQA Team : N-Li8**



Team Members

- Asif Sheikh(Captain)
- Vishaka Gupta (Vice Captain)
- Farha Naaz
- Kunal Mehta
- Pallavi Panchal
- Ayushi Agarwal

Client Team Members

- Anuraj Singh
- Rashmi Gulhane
- Aakansha Gupta
- Digvijay Singh
- Naveen Jaiswal
- Pooja Ruhal



Uptill Now...

- Prototype of design was discussed and also wireframes were presented to client team
- Product Backlog was discussed .



Features Implemented

- Sign in using g+ account
- Task Dashboard
- Sub-Task Dashboard
- Add , Update and Delete Task
- Add , Update and Delete Subtask
- Tracking of Task according to user input



Splash Screen





Google Sign-In
notelt

Google+ Sign in

User is asked to sign in using
google+ account .

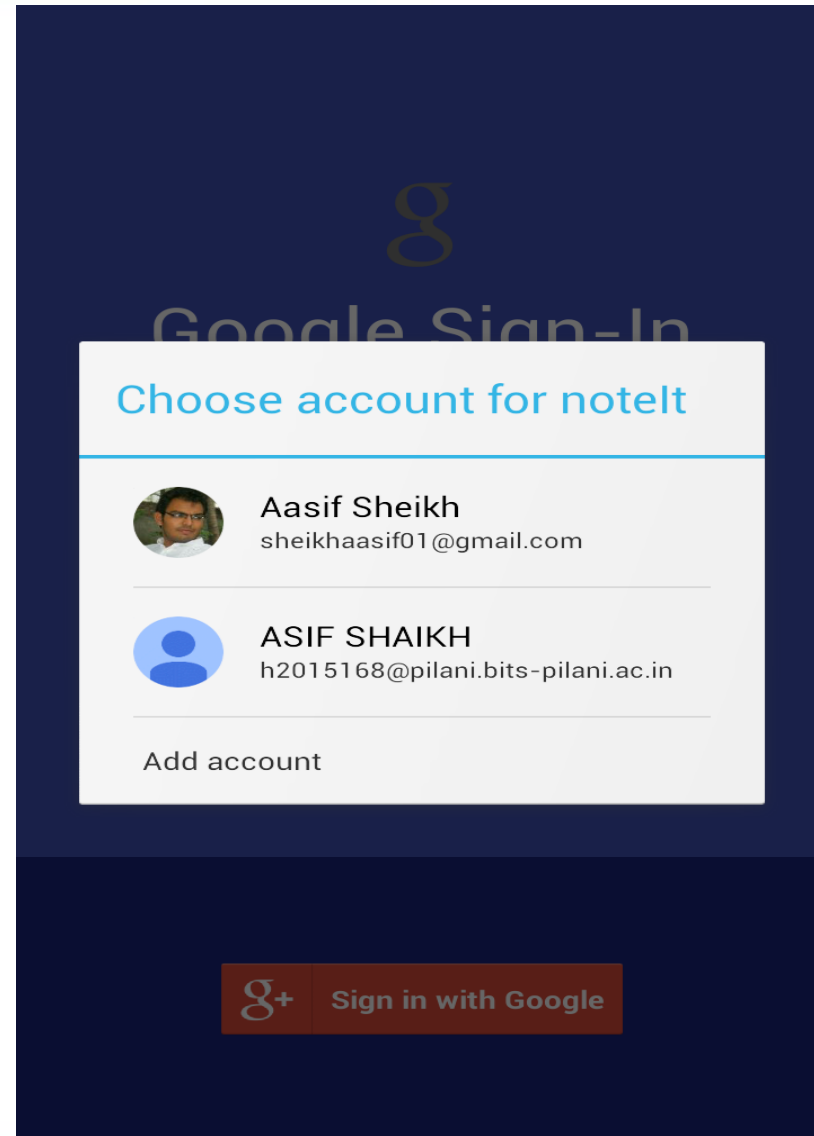


Sign in with Google



g+ Sign in

After user enters his credentials and information is sent to google server for authentication





Google Sign-In notelt

Signed in as: Aasif Sheikh

User Authentication

User is authenticated



Sign in with Google



notelt



No tasks to do !!!



Welcome Aasif Sheikh

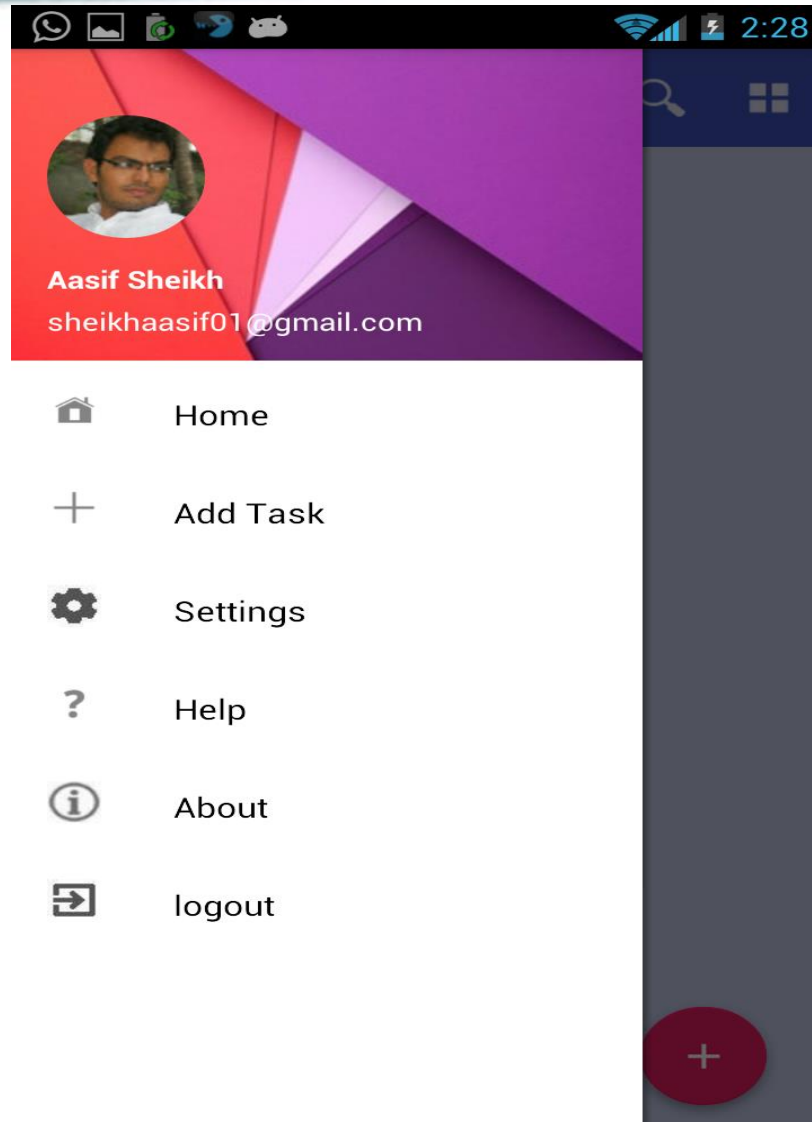


Task Dashboard

Summary of pending Task

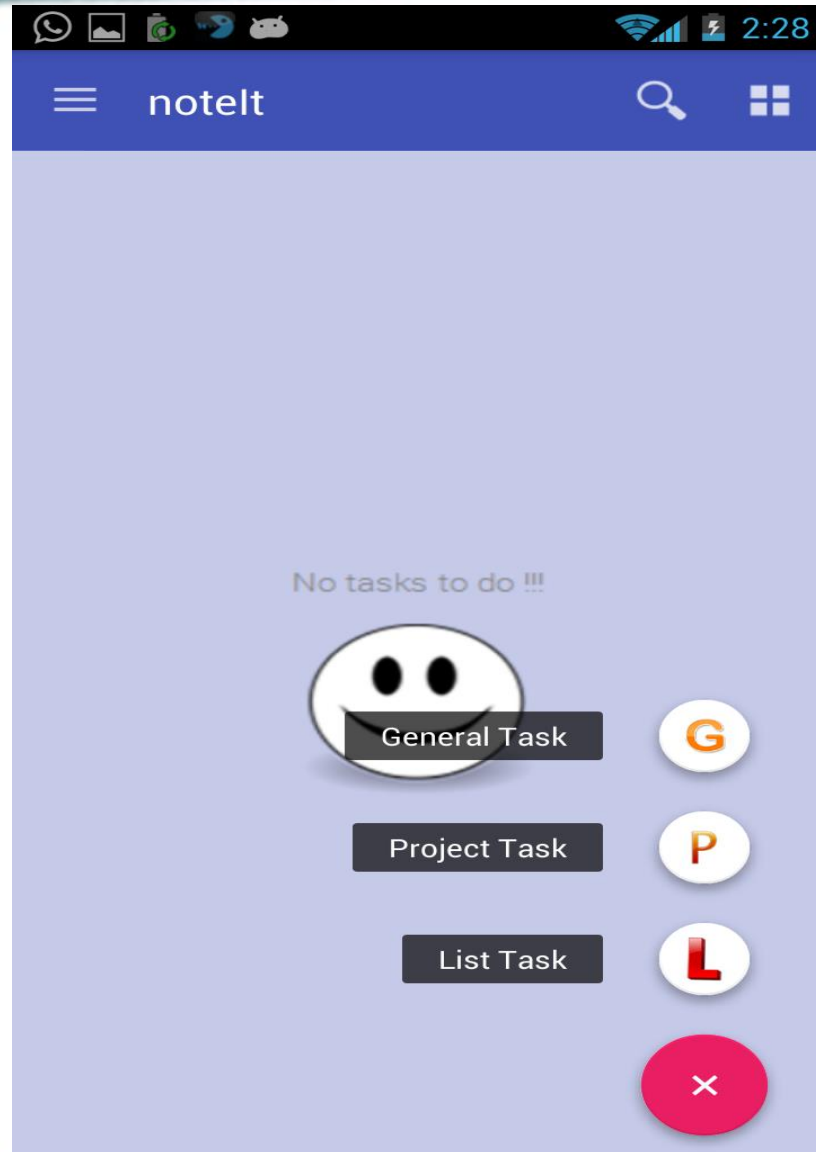
Navigation Drawer

Lists all basic functionalities of applications



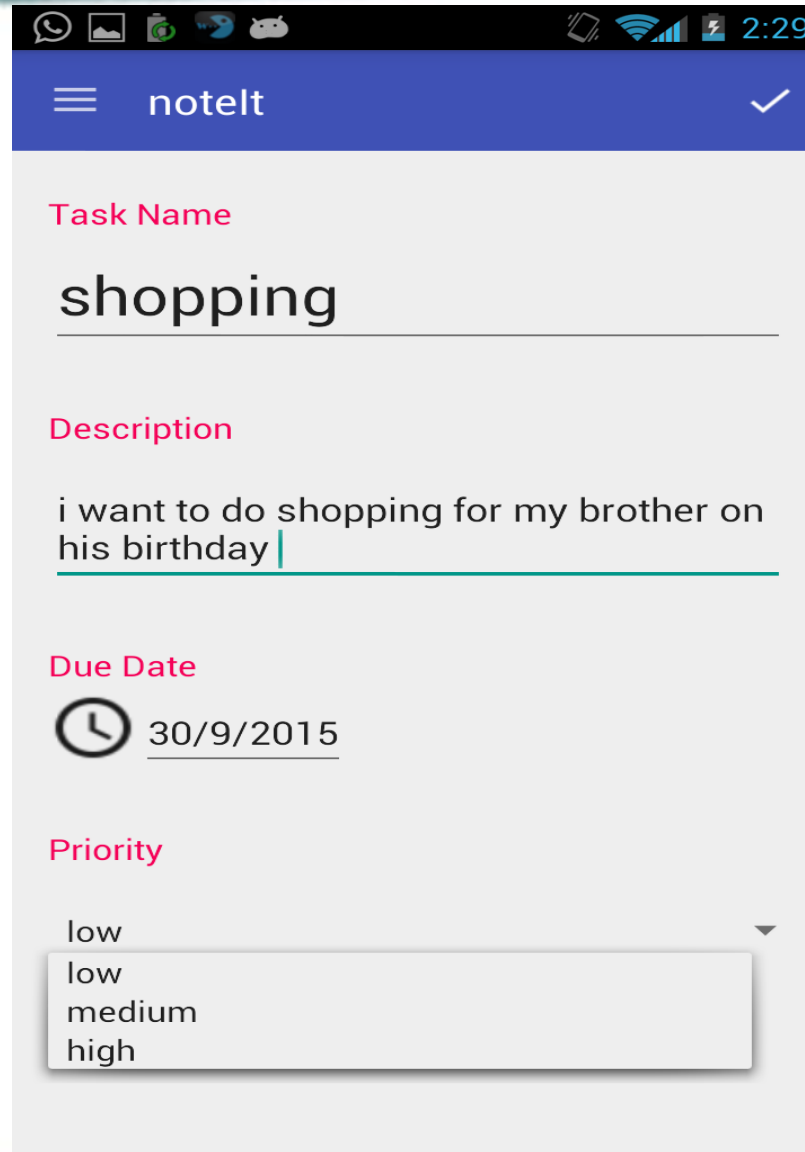
Create Task

Select from list of tasks appear
after Add task button is clicked



Enter Task Details

Enter Task name ,description of task , due date of task and priority of task.



The screenshot shows a mobile application interface for entering task details. At the top, there is a status bar with various icons and the time 2:29. Below the status bar is a blue header bar with a menu icon, the text 'notelt', and a checkmark icon. The main content area is light gray and contains four sections: 'Task Name' with the text 'shopping', 'Description' with the text 'i want to do shopping for my brother on his birthday', 'Due Date' with a clock icon and the date '30/9/2015', and 'Priority' with a dropdown menu showing 'low', 'low', 'medium', and 'high'.

Task Name

shopping

Description

i want to do shopping for my brother on his birthday

Due Date

30/9/2015

Priority

low

low

medium

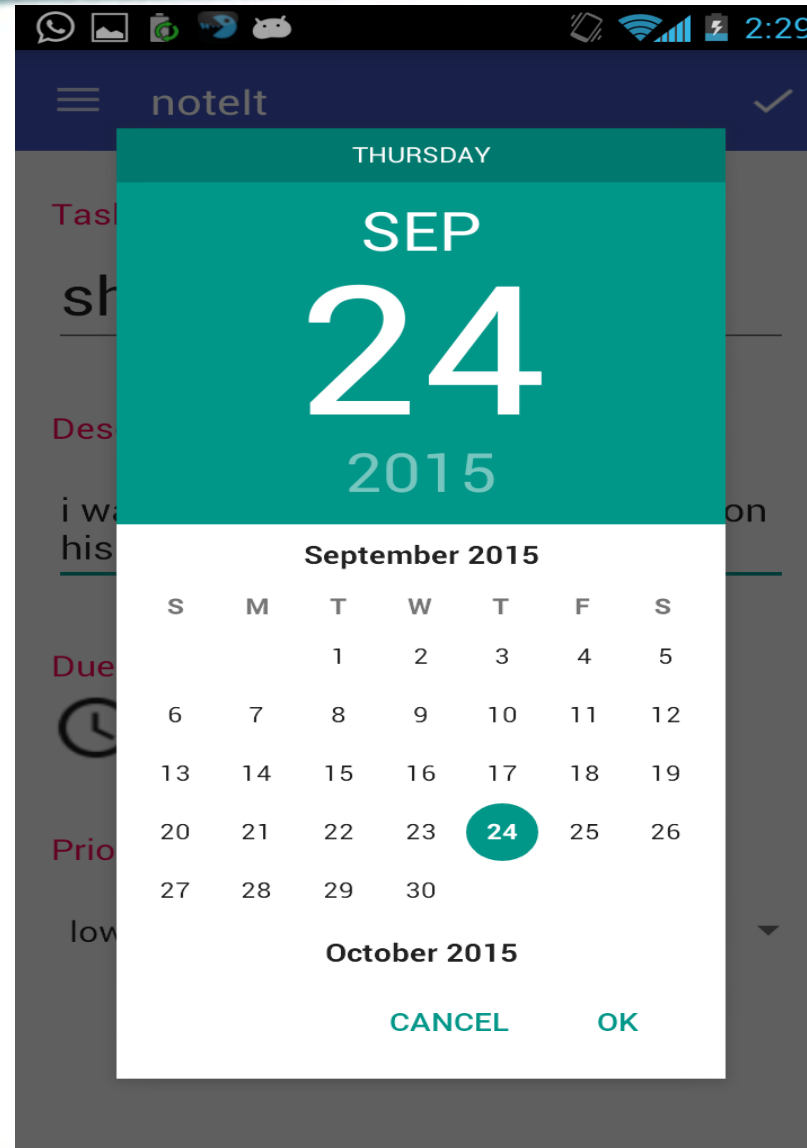
high





Create Task – Set due date

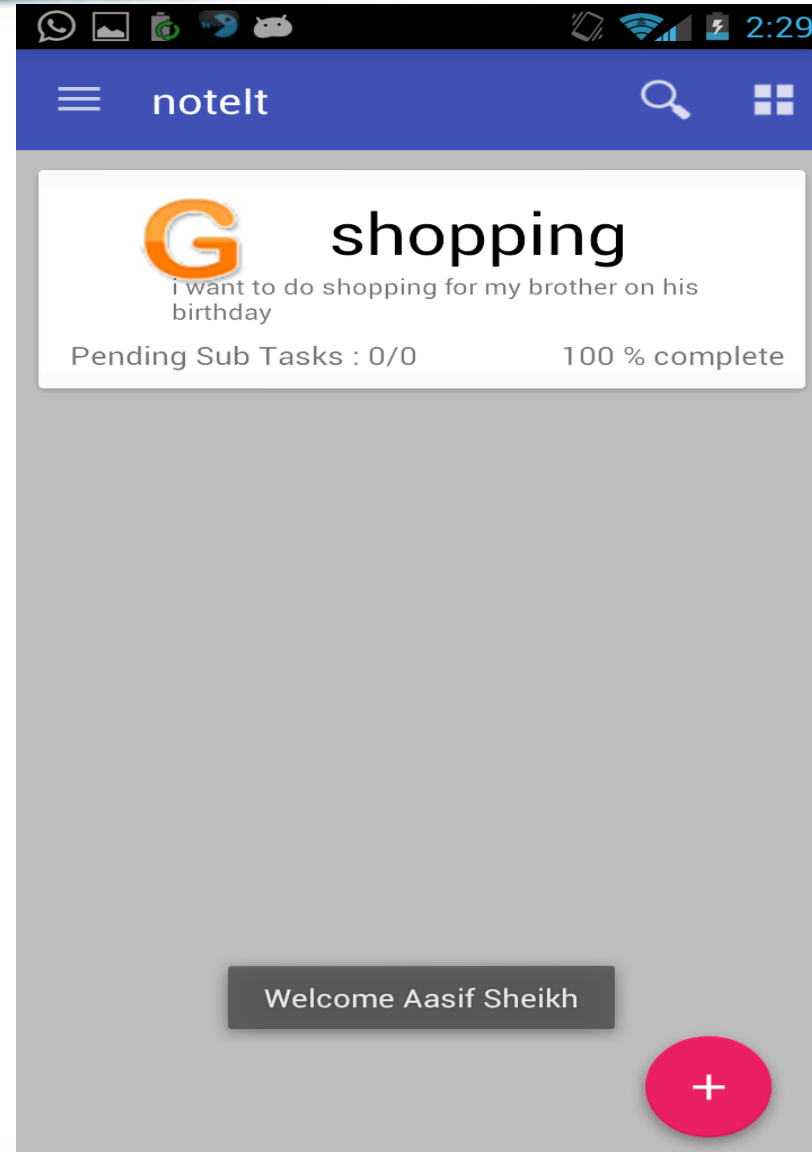
Set Due Date for a task created





Task DashBoard

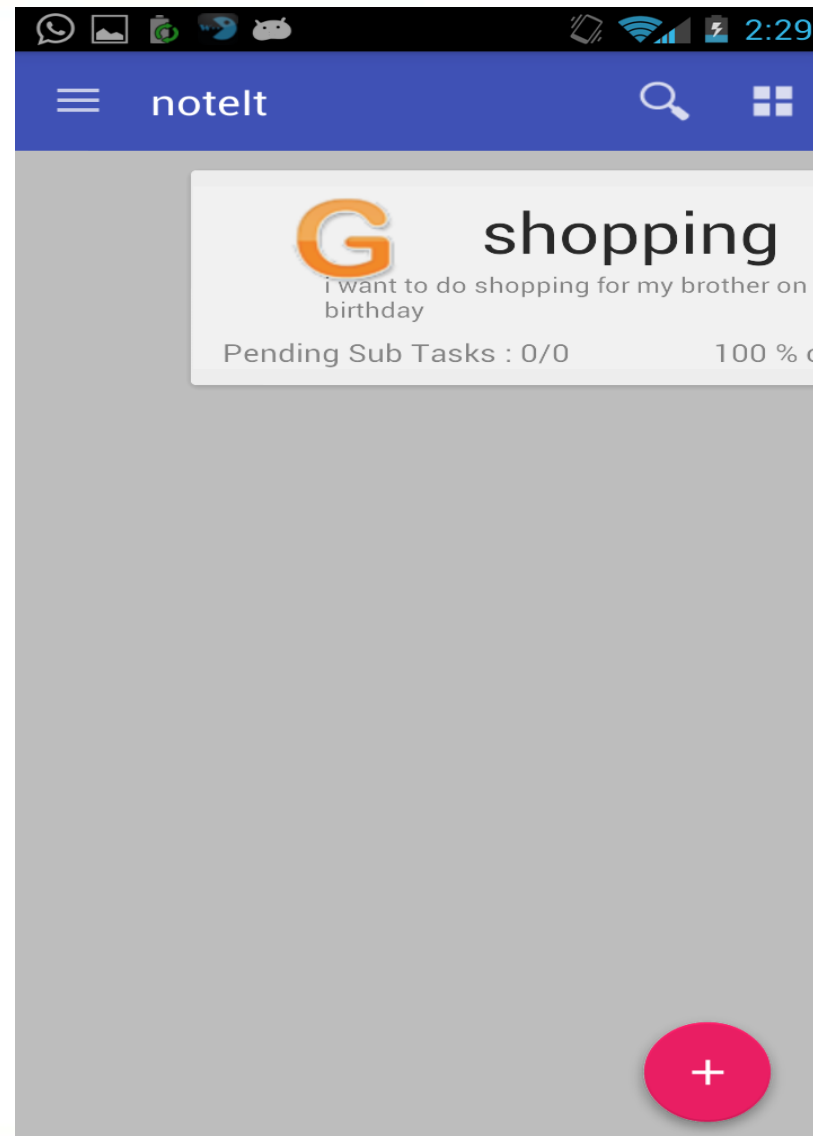
Summary of all tasks created and which are yet to be completed





Update/Delete Task

Remove Task after it is completed by swiping right or left





noteIt - Help

noteIt-help

- You have to first create the task in order to add notes to that task.
- Tasks completed will not be deleted automatically without your permission.
- Reminders can be at task level as well as notes level.
- You have to check the note done in order to track the task progress.
- Entering the deadline helps us to determine priority for your task.
- All your task details will be saved on your google drive.
- For any further assistance mail us at cubex@gmail.com

noteIt-about



noteIt - About

Version : 1.0

For comments and queries about notelt ,
Contact : cubex@gmail.com

Designed and developed by:



cubeX



Future Work

- AppData Synchronization with Google App Engine Data Store
- Group Task Creation
- Custom Sign In
- Adding generic subtask

THANK YOU

Any Queries ...