

Installation of GRADLE Setup:

Step 01:

Go to link given below:

<https://gradle.org/install/>

Then install the binary-only zip file

Installing manually

Step 1. [Download](#) the latest Gradle distribution

The current Gradle release is version 7.4.2, released on 31 Mar 2022. The distribution zip file comes in two flavors:

- [Binary-only](#)
- [Complete](#), with docs and sources

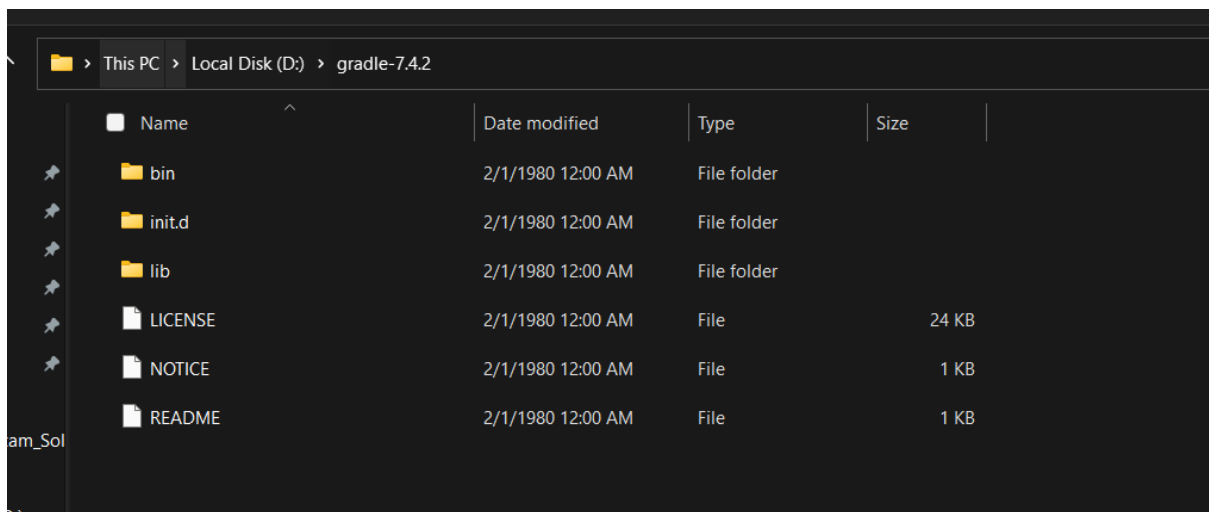
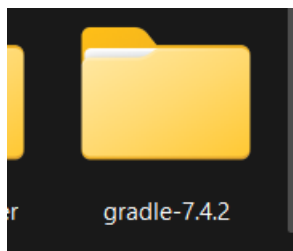
If in doubt, choose the binary-only version and browse [docs](#) and [sources](#) online.

Need to work with an older version? See the [releases](#) page.

Step 02:

Extract the file.

Step 03:

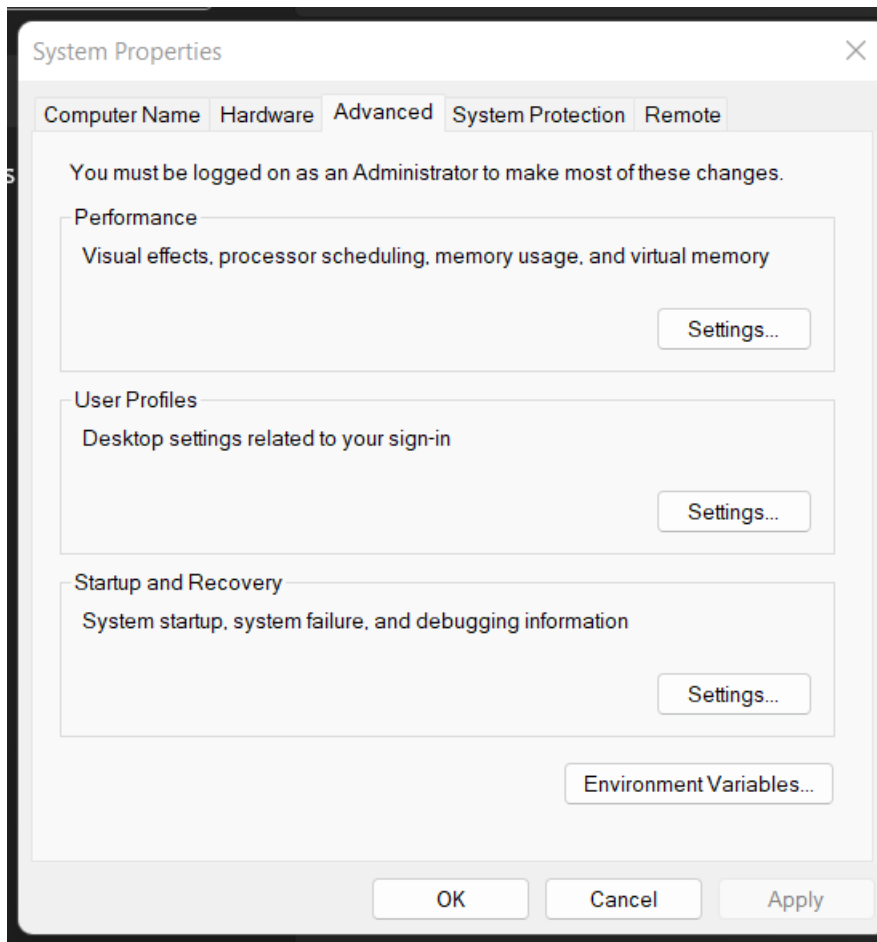


Step 04:

Now set Environment Variables.

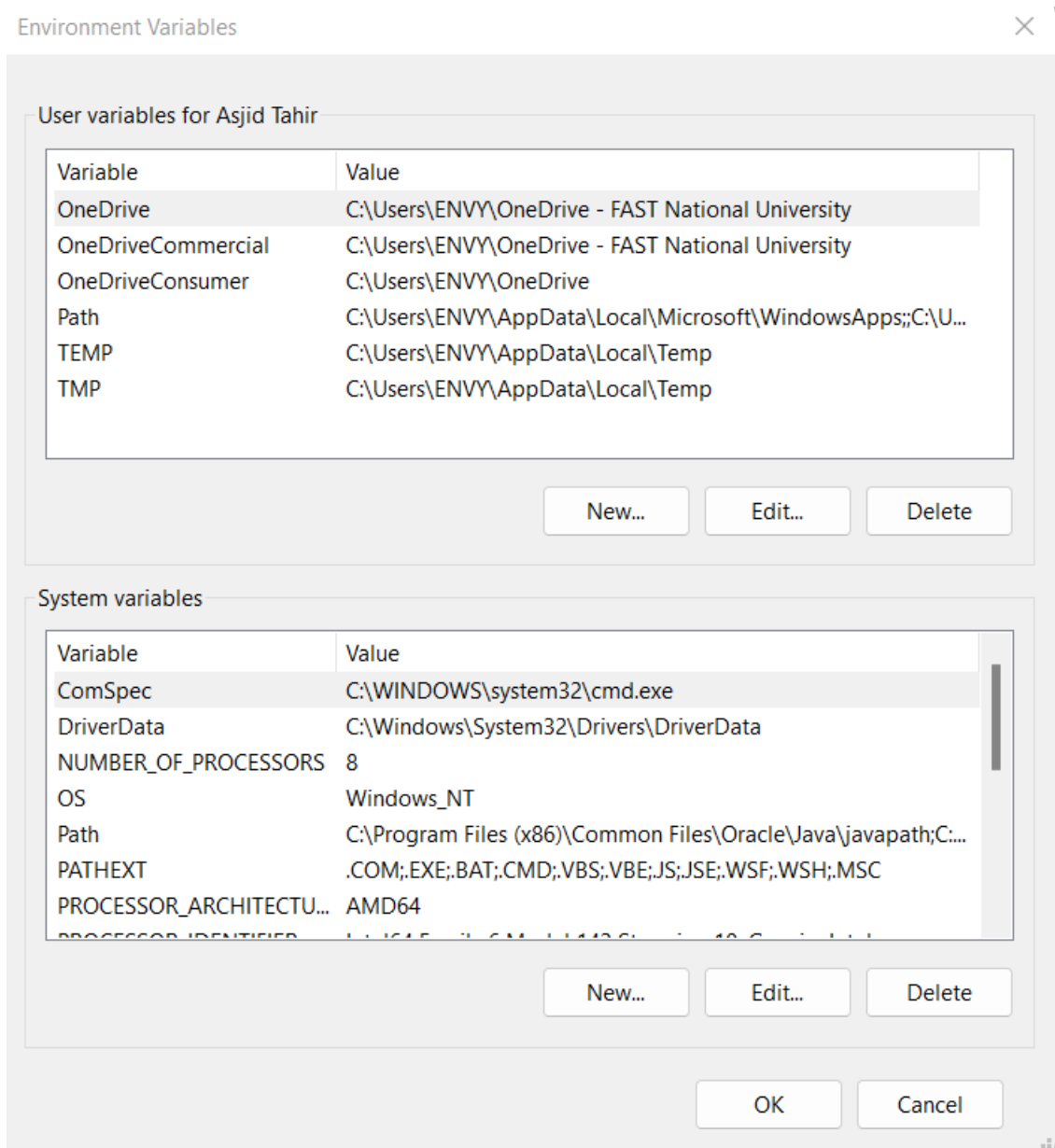
This PC Properties.

Go to **Advanced System Settings**.



Step 05:

Go to Environment Variables option.



Step 06:

Add Gradle directory by clicking new option.

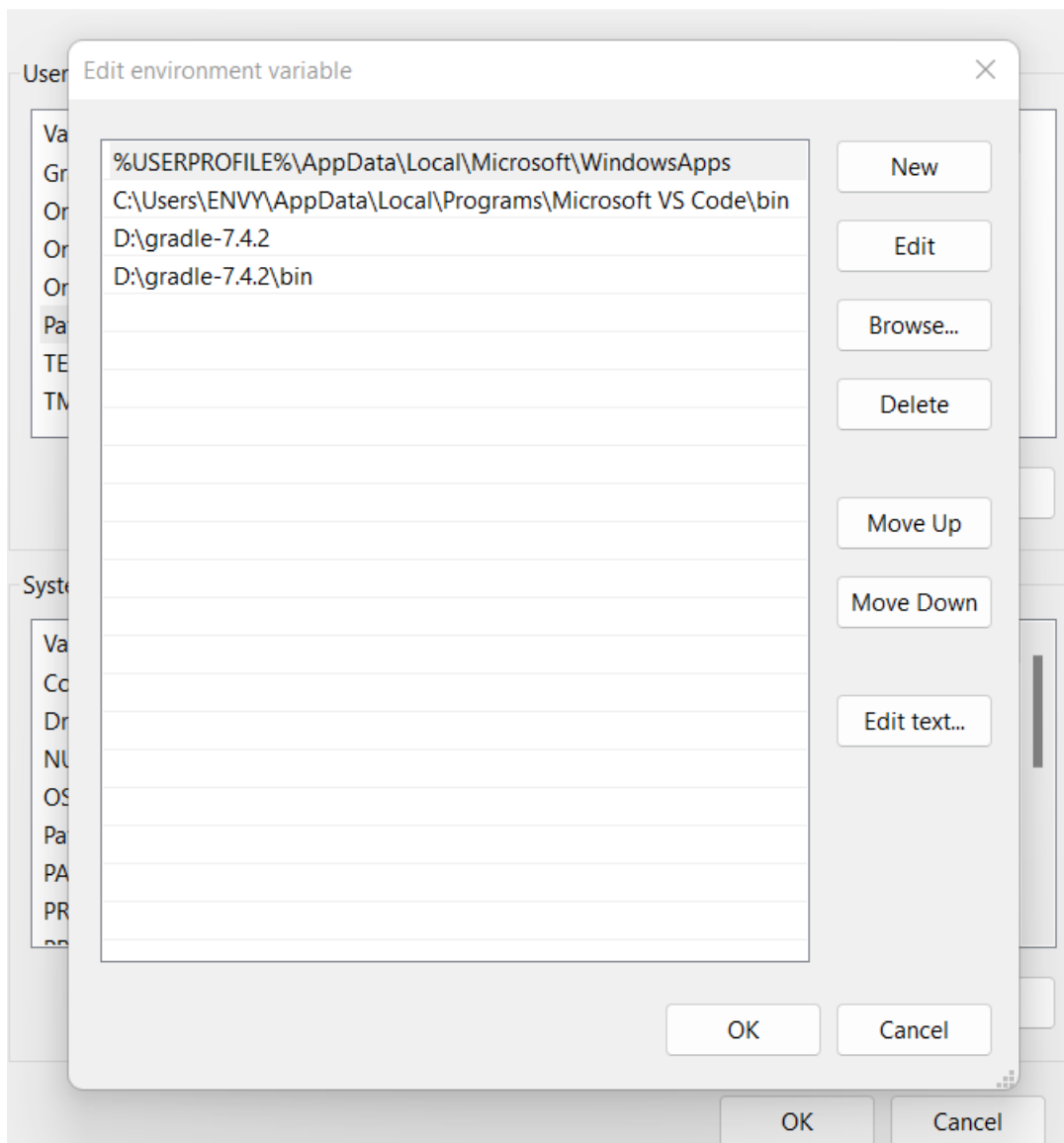
Variable	Value
Gradle	D:\gradle-7.4.2
OneDrive	C:\Users\ENVY\OneDrive - FAST National University
OneDriveCommercial	C:\Users\ENVY\OneDrive - FAST National University
OneDriveConsumer	C:\Users\ENVY\OneDrive
Path	C:\Users\ENVY\AppData\Local\Microsoft\WindowsApps;C:\U...
TEMP	C:\Users\ENVY\AppData\Local\Temp
TMP	C:\Users\ENVY\AppData\Local\Temp

Step 07:

Add the path by clicking path.

Also add the bin path.

Environment Variables



Step 08:

Go to CMD and check the installation of graddle is done or not by given below command.

gradle -version

```
Command Prompt
Microsoft Windows [Version 10.0.22000.708]
(c) Microsoft Corporation. All rights reserved.

C:\Users\ENVY>gradle --version

Welcome to Gradle 7.4.2!

Here are the highlights of this release:
- Aggregated test and JaCoCo reports
- Marking additional test source directories as tests in IntelliJ
- Support for Adoptium JDKs in Java toolchains

For more details see https://docs.gradle.org/7.4.2/release-notes.html

-----
Gradle 7.4.2
-----

Build time:   2022-03-31 15:25:29 UTC
Revision:     540473b8118064efcc264694cbcaa4b677f61041

Kotlin:       1.5.31
Groovy:       3.0.9
Ant:          Apache Ant(TM) version 1.10.11 compiled on July 10 2021
JVM:          1.8.0_202 (Oracle Corporation 25.202-b08)
OS:           Windows 10 10.0 amd64

C:\Users\ENVY>
```

Step 09:

Add plugin in Eclipse IDE and use it.

