



# ROAD ACCIDENT ANALYSIS

Road\_Surface\_Conditions

All

Weather\_Conditions

All

Total CY Casualties

195.7K

-11.9%

Total CY Accidents

144.4K

-11.7%

CY Fatal Casualties

2.9K

-33.3%

CY Serious Casualties

27.0K


-16.2%

CY Slight Casualties

165.8K


-10.6%

Casualties by Vehicle Type




Agricultural

399




Bike

15610




Bus

6573




Car

155804



Other

1446



Van

15905

