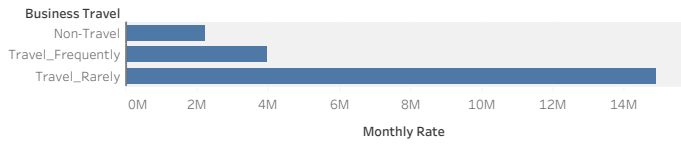
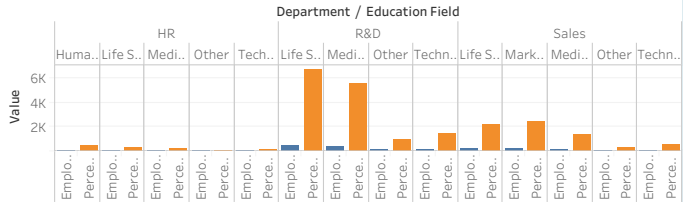


MEASURING SUCCESS IN TALENT MANAGEMENT

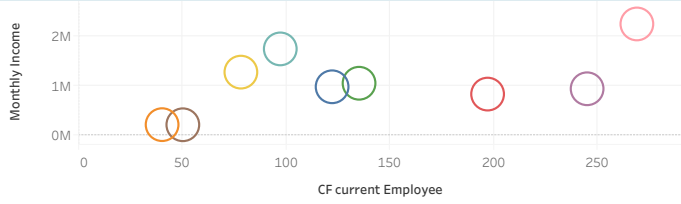
A Bar graph representing the Business Travel and Monthly rate



Value Of Talent Management In Education Field



Salary Based Accounts



Employee Job Satisfaction Level

		Over Time							
		Daily Rate				Job Satisfaction			
		No		Yes		No		Yes	
JobDa..	500K	1,054		416					
	2K					1,054		416	
		0K	2K	0K	2K	0K	2K	0K	2K
		Performa..		Perform..		Performa..		Perform..	

Stats And Facts On Employee Training Times

Jobba.	Sa.	Stats And Facts On Employee Training Times			
		Job Inv.	Perfor.	Years At Company	Training Times Last Y..
		4K	4K	0K	4K
		1,233	1,233	1K	2K
		1,233	1,233	3K	4K