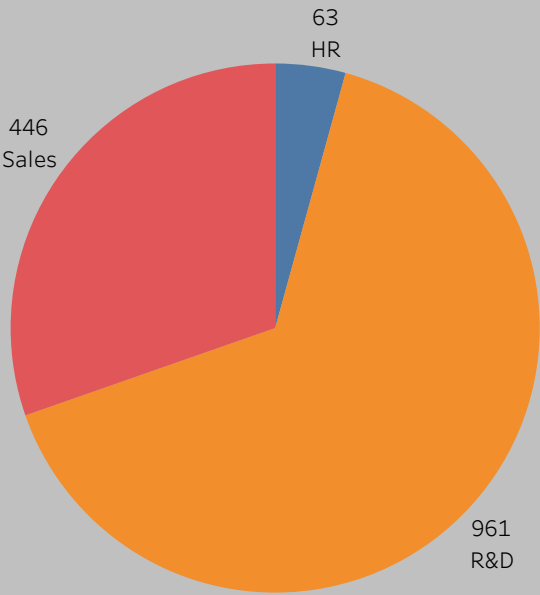


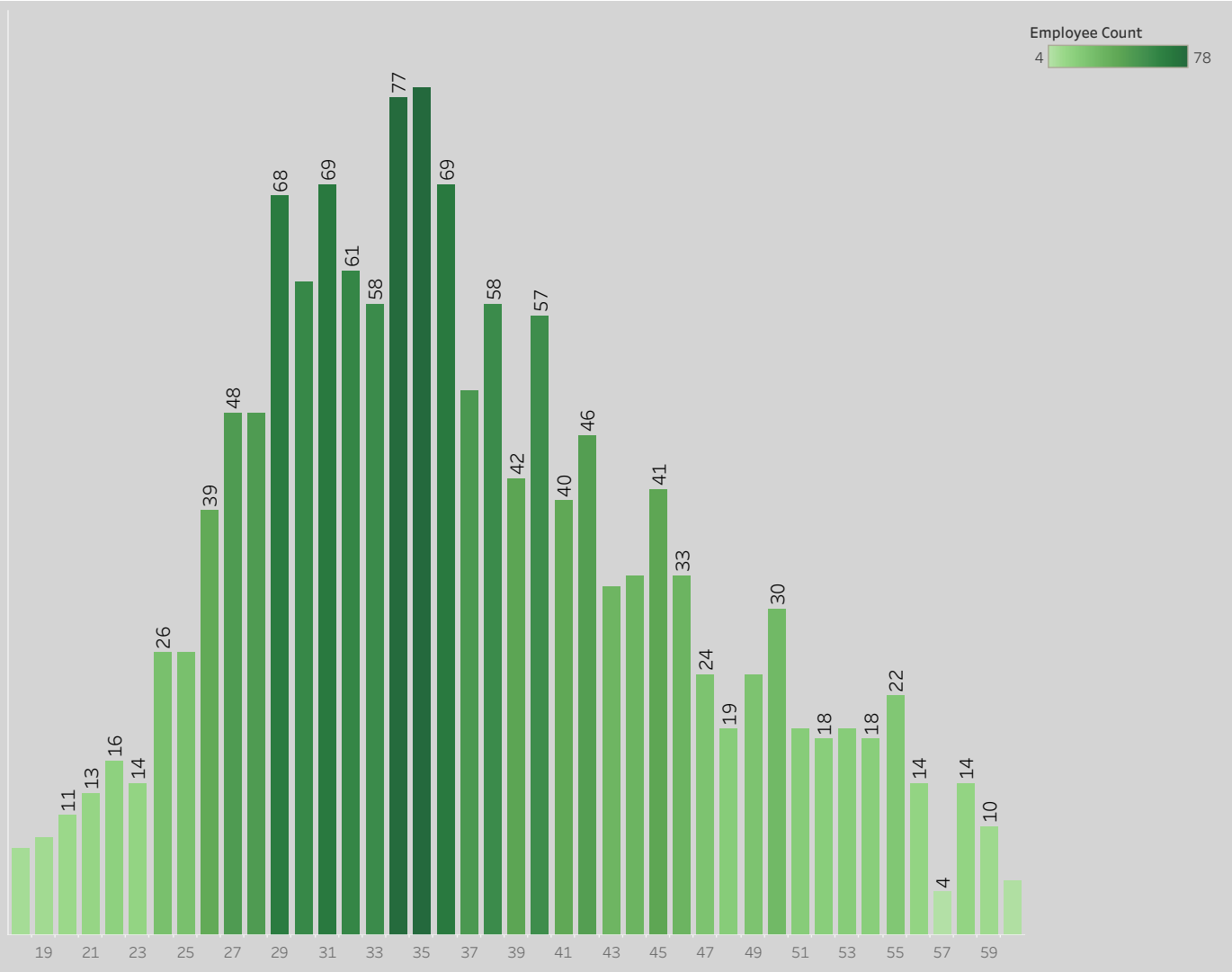
# HR Analytics storyline

R&D department has the highest no. of attrition rate i.e 56.12%as compared to other departments	The highest no.of employees i.e. 77 are employed at the age of 34	Employees are exected to be satisified in sales executive job role.	Modt if the attrition occurs in the field of life sciences.	
---	---	---	---	--



# HR Analytics storyline

R&D department has the highest no. of attrition rate i.e 56.12%as compared to other departments	The highest no.of employees i.e. 77 are employed at the age of 34	Employees are exected to be satisfied in sales executive job role.	Modt if the attrition occurs in the field of life sciences.	
---	---	--	---	--



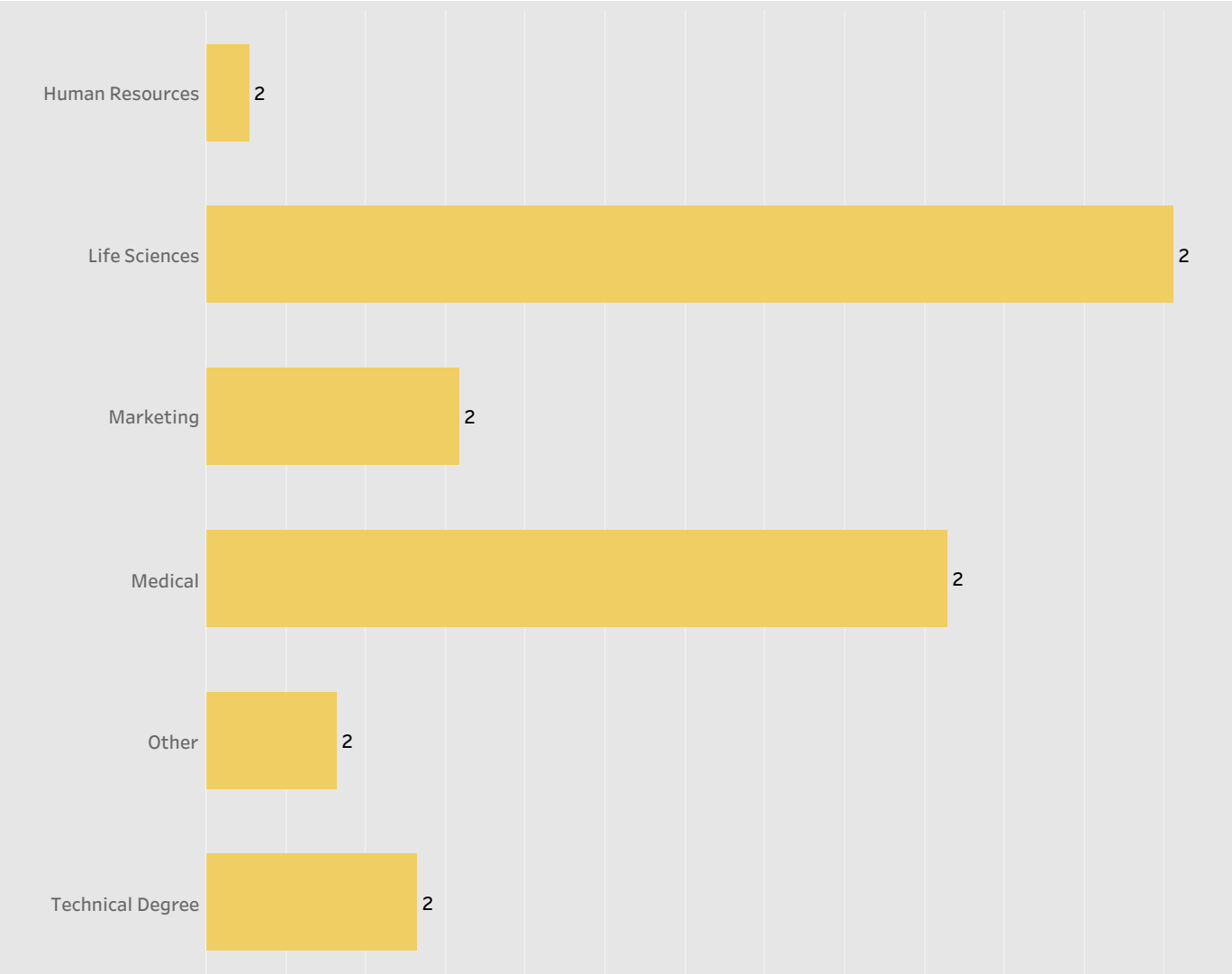
HR Analytics storyline

R&D department has the highest no. of attrition rate i.e 56.12%as compared to other departments	The highest no.of employees i.e. 77 are employed at the age of 34	Employees are exected to be satisfied in sales executive job role.	Modt if the attrition occurs in the field of life sciences.	
---	---	--	---	--

Job Role	Job Satisfaction					Employee Count
	1	2	3	4	Grand Total	
Healthcare Representative	26	19	43	43	131	<div><div></div><div>10112</div></div>
Human Resources	10	16	13	13	52	
Laboratory Technician	56	48	75	80	259	
Manager	21	21	27	33	102	
Manufacturing Director	26	32	49	38	145	
Research Director	15	16	27	22	80	
Research Scientist	54	53	90	95	292	
Sales Executive	69	54	91	112	326	
Sales Representative	12	21	27	23	83	
Grand Total	289	280	442	459	1,470	

HR Analytics storyline

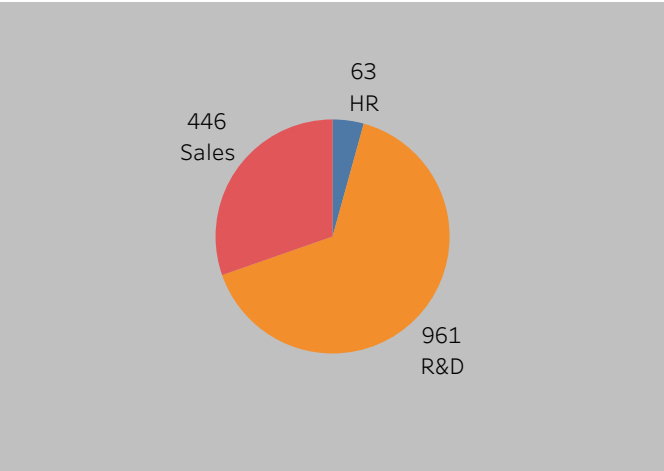
R&D department has the highest no. of attrition rate i.e 56.12%as compared to other departments	The highest no.of employees i.e. 77 are employed at the age of 34	Employees are exected to be satisified in sales executive job role.	Modt if the attrition occurs in the field of life sciences.	
---	---	---	---	--



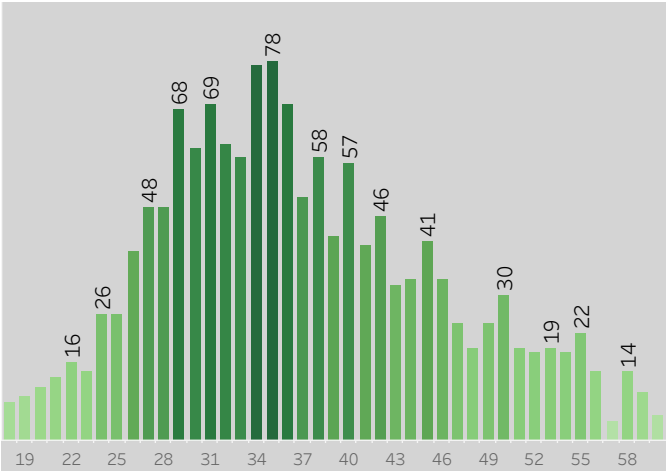
HR Analytics storyline

R&D department has the highest no. of attrition rate i.e 56.12%as compared to other departments	The highest no.of employees i.e. 77 are employed at the age of 34	Employees are exected to be satisfied in sales executive job role.	Modt if the attrition occurs in the field of life sciences.	
---	---	--	---	--

department wise attrition



No.of employees by age group



job satisfaction rating

Job Role	Job Satisfaction				Grand ..
	1	2	3	4	
Healthcare Represe..	26	19	43	43	131
Human Resources	10	16	13	13	52
Laboratory Technici..	56	48	75	80	259
Manager	21	21	27	33	102
Manufacturing Direc..	26	32	49	38	145
Research Director	15	16	27	22	80
Research Scientist	54	53	90	95	292
Sales Executive	69	54	91	112	326
Sales Representative	12	21	27	23	83
Grand Total	289	280	442	459	1,470

Education field wise attrition

