



**Admit Date**

05-Dec-2022



**Discharge Date**

12-Jan-2023



**Follow Up Date**

16-Jan-2023



**Billing Amount**

\$1.61M

**Date Range**

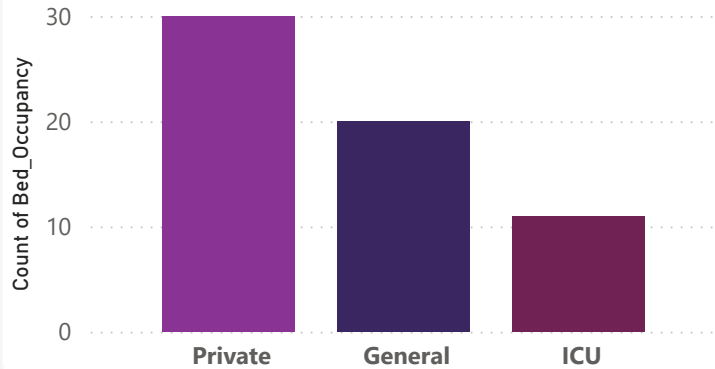
12/5/2022



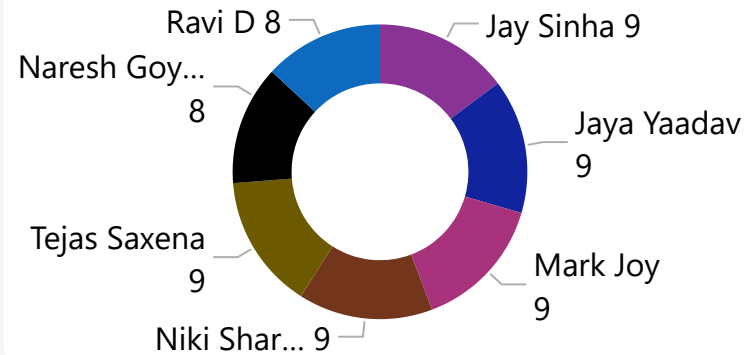
12/31/2022



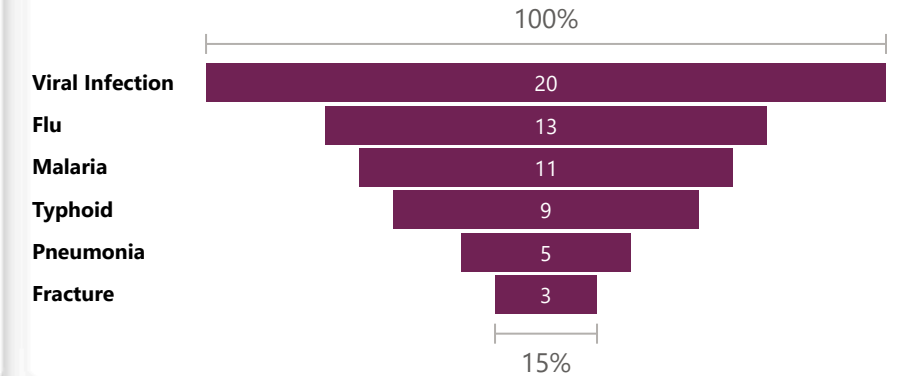
**Bed Occupancy**



**Feedback Volume per Doctor**



**Diagnosis-wise Patient Count**



**Billing Amount VS Health Insurance Amount**

◆ Billing Amount ◆ Health Insurance Amount

