

Credit Card Transaction Report

Revenue

57M

Trans. Count

667K

Trans. Amount

46M

Interest Earned

8M

Average of Client_Num by Qtr

Q4

Q3

Q2

Q1

Week_Start_Date

All

Average of Client_Num by Card_Category

Gold

Silver

Blue

Platinum

Average of Client_Num by gender

F

M

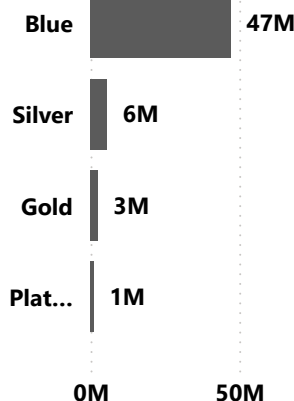
Average of Client_Num by IncomeGroup

Low

Med

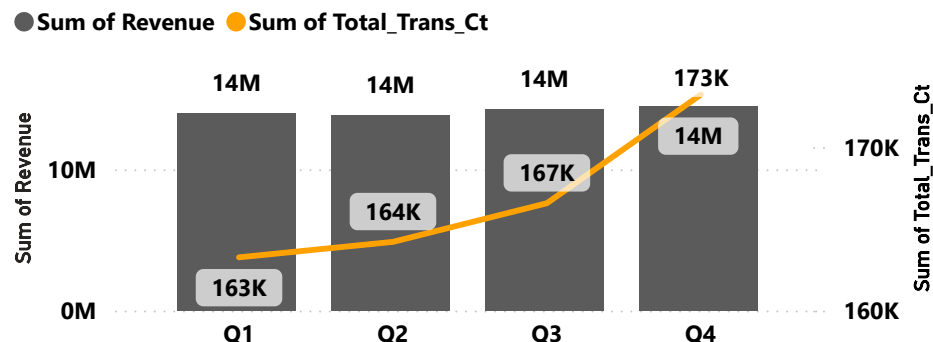
High

Revenue By Card category

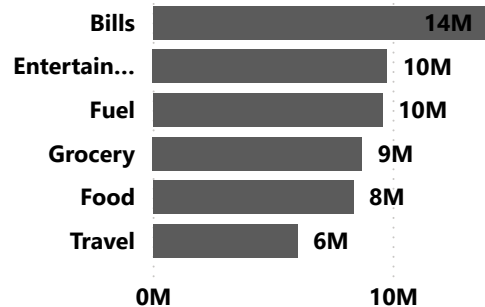


Card_Category	Sum of Revenue	Sum of Total_Trans_Amt	Sum of Interest_Earned
Blue	4,71,88,611.62	37840749	66,14,172.62
Gold	25,33,682.16	2091362	3,84,755.16
Platinum	11,35,608.05	953314	1,61,629.05
Silver	56,59,108.98	4647596	8,21,922.98
Total	5,65,17,010.81	45533021	79,82,479.81

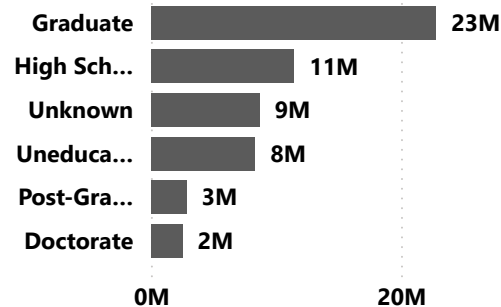
Qtr Revenue and Total Tran Ct



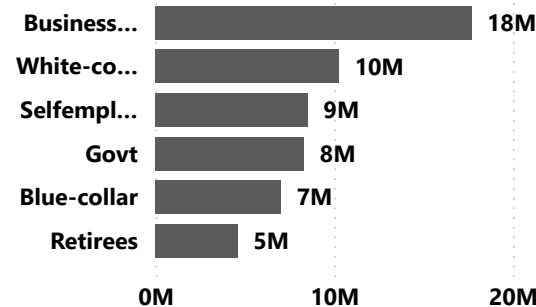
Revenue By Exp_Type



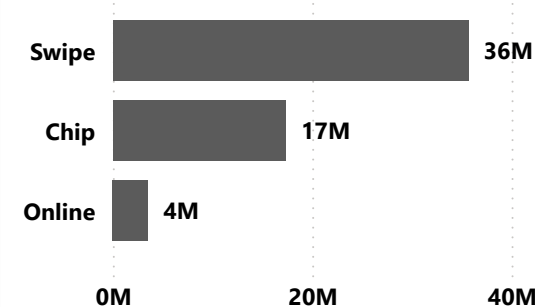
Revenue By Education level



Sum of Revenue by Customer_Job



Revenue By Use Chip



Quick measure