

# *Frontend Development with React.js*

## *Project Documentation for Cryptoverse - Cryptocurrency*

---

### 1. Introduction

- **Project Title:** Cryptoverse – Cryptocurrency
- **Team Members:**
  - ❖ ABISHAKE R (TL) [Email Id: [abishakeraja389@gmail.com](mailto:abishakeraja389@gmail.com)]
  - ❖ AJAY J [Email Id: [ajayyuva2607@gmail.com](mailto:ajayyuva2607@gmail.com)]
  - ❖ AKASH K [Email Id: [akashkumarsundu2004@gmail.com](mailto:akashkumarsundu2004@gmail.com)]
  - ❖ ANNAMALAI R [Email Id: [annamalaiannamalai0208@gmail.com](mailto:annamalaiannamalai0208@gmail.com)]
  - ❖ DHEERAN [Email Id: [dheeran006143@gmail.com](mailto:dheeran006143@gmail.com)]

### 2. Project Overview

- **Purpose:**

Cryptoverse is a web application designed to provide users with real-time cryptocurrency data, including price tracking, market trends, and portfolio management. The goal is to create an intuitive and visually appealing platform for both novice and experienced cryptocurrency enthusiasts.

- **Features:**

- Real-time cryptocurrency price tracking.
- Interactive charts for market analysis.

- Portfolio management to track user investments.
  - News feed for the latest updates in the crypto world.
  - User authentication and profile management.
- 

### 3. Architecture

- **Component Structure:**

The application is built using a modular component structure. Major components include:

- **Header:** Navigation bar with links to different sections.
- **Dashboard:** Displays real-time cryptocurrency data and charts.
- **Portfolio:** Allows users to manage their cryptocurrency investments.
- **NewsFeed:** Fetches and displays the latest cryptocurrency news.
- **Footer:** Contains links to legal information and social media.

- **State Management:**

The application uses **Redux** for global state management. Redux handles the state for user authentication, cryptocurrency data, and portfolio information. Local state is managed using React's `useState` and `useReducer` hooks.

- **Routing:**

The application uses **React Router** for navigation. Routes are defined for the Dashboard, Portfolio, NewsFeed, and User Profile pages.

---

### 4. Setup Instructions

- **Prerequisites:**

- Node.js (v16 or higher)
- npm (v8 or higher)
- Git (for cloning the repository)

- **Installation:**

1. Clone the repository: gitclone  
<https://github.com/asunm12912184/cryptocurrency.git>
2. Navigate to the project directory: cd cryptoverse
3. Install dependencies: npm install

4. Configure environment variables:

Create a .env file in the root directory and add the required API keys and configurations.

5. Start the development server: npm start
- 

## 5. Folder Structure

- **Client:**

- **Src/components:** #Reusable UI components (cryptoPriceTracker,etc.)
- **Src/pages:** #page components (Dashborad, portfolio,etc.)
- **Src/assets:** #Other static files (Image,icons,etc.)
- **Src/utills:** #utility functions and helpers.
- **Src/hooks:** #Custom React hooks
- **Src/store:** #Redux store and slices
- **Src/styles:** #Global and components - Specific styles
- **Src/App.js:** #Main application components
- **Src/index.js:** #Entry point

- **Utilities:**

- **api.js:** Handles API requests to fetch cryptocurrency data.
- **auth.js:** Manages user authentication and token storage.
- **formatters.js:** Utility functions for formatting currency and dates.

---

## 6. Running the Applicationjs

- **Frontend:**
- Run the following command in the project directory:
- `npm start`
- The application will be available at `http://localhost:3000`.

---

## 7. Component Documentation

- **Key Components:**

- **Dashboard:** Displays real-time cryptocurrency prices and charts. Receives data as props from the Redux store.
- **Portfolio:** Allows users to add, edit, and delete cryptocurrency holdings. Uses local state for form inputs.
- **NewsFeed:** Fetches news articles from an external API and displays them in a list.

- **Reusable Components:**

- **CryptoCard:** A card component that displays basic information about a cryptocurrency.
- **Chart:** A reusable chart component that visualizes price trends.

---

## 8. State Management

- **Global State:**

The Redux store manages the following global states:

- User authentication status.
- Cryptocurrency data fetched from APIs.
- Portfolio data for logged-in users.

- **Local State:**

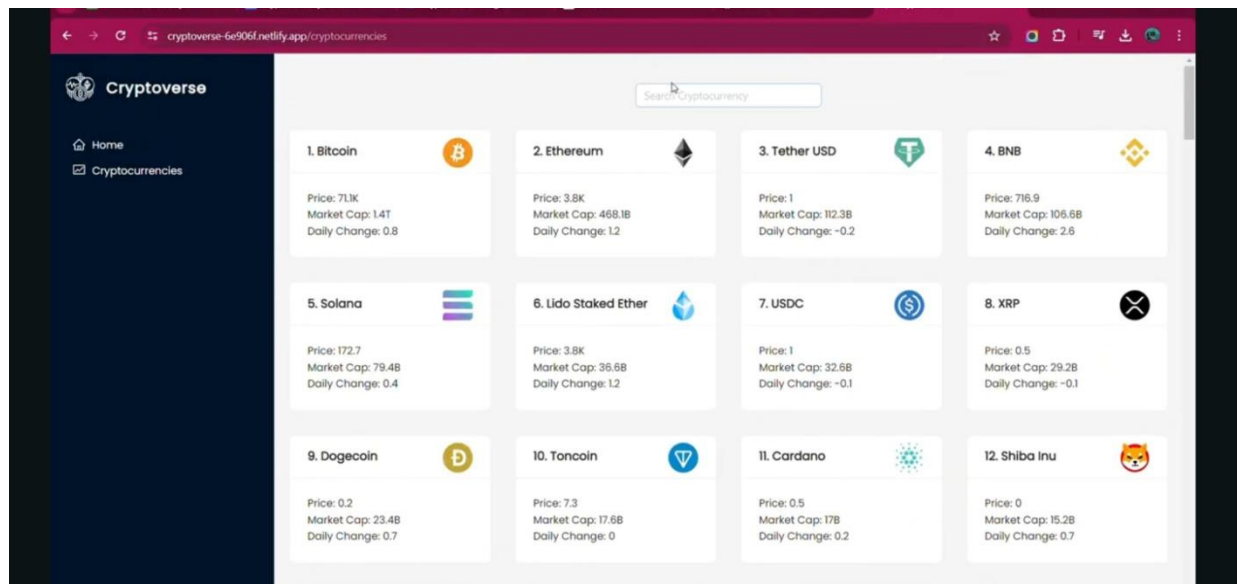
Local state is used within components for form inputs, toggles, and other UI interactions. For example, the Portfolio component uses local state to manage form inputs for adding new holdings.

---

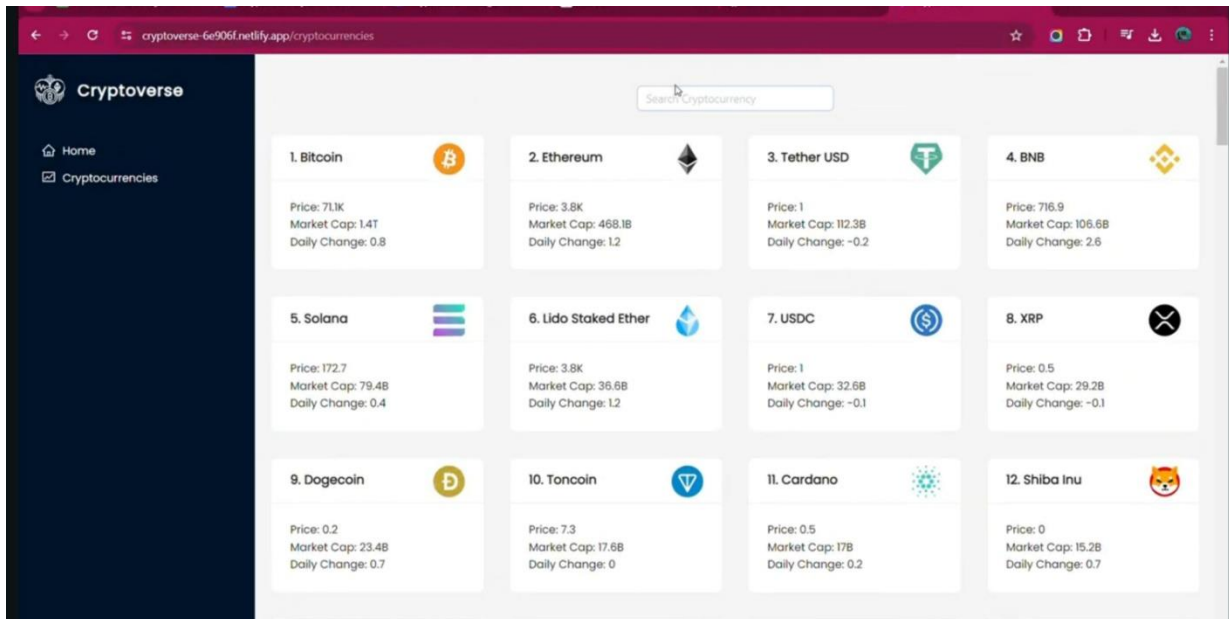
## 9. User Interface

- **Screenshots:**

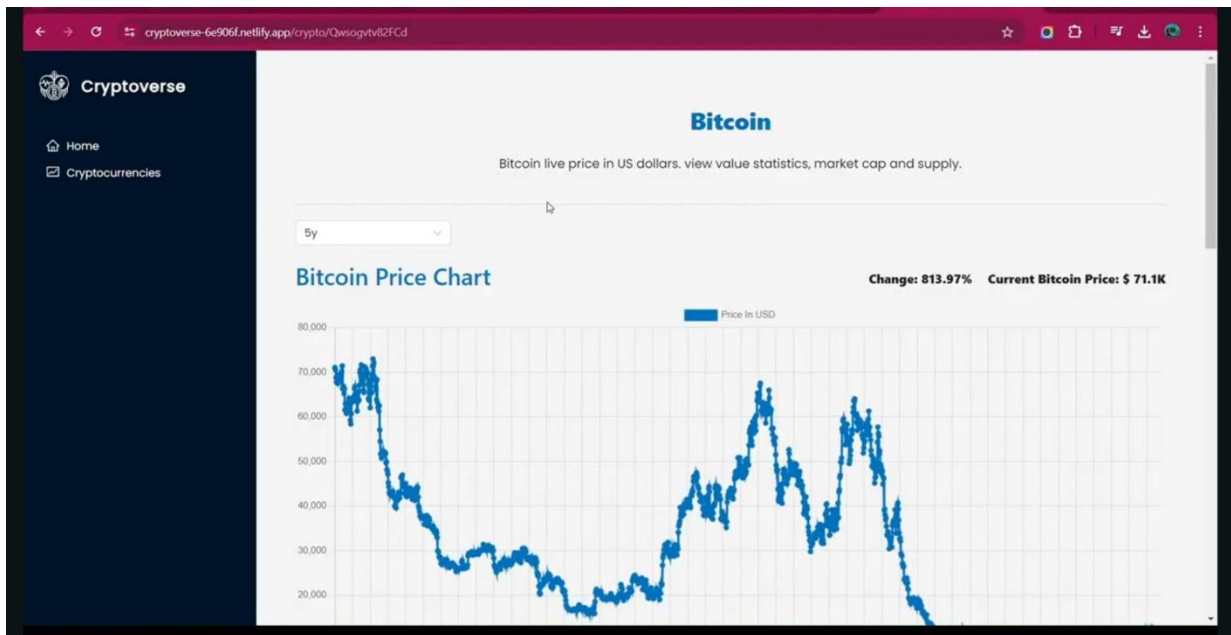
- **Home page:** Providing user with quick access to key statistics and information



**Search page:** Allows user to search for specific cryptocurrencies.



**Bitcoin page:** "Digital Gold" due to its finite supply and store-of-value properties.



---

## 10. Styling

- **CSS Frameworks/Libraries:**

The application uses **Styled-Components** for component-specific styling and **Tailwind CSS** for utility classes.

- **Theming:**

A custom theme is implemented using Styled-Components, allowing for easy switching between light and dark modes.

---

## 11. Testing

- **Testing Strategy:**

- Unit testing is done using **Jest** and **React Testing Library**.
- End-to-end testing is performed using **Cypress**.

- **Code Coverage:**

The project maintains a code coverage of **85%** using Jest's coverage reporting.

---

## 12. Screenshots or Demo

- **Demo Link:**

<https://drive.google.com/drive/folders/12zXOI1yHgXCnKnejvPWL3-TWpypxYrga?usp=sharing>

- **Screenshots:** See Screenshot 9 for UI Screenshot
- 

## 13. Known Issues

- **Issue 1:** The chart component occasionally fails to render on slow network connections.
  - **Issue 2:** The news feed API has a rate limit, which may cause delays in fetching new articles.
- 

## 14. Future Enhancements

- **Future Features:**
    - Add support for more cryptocurrencies.
    - Implement a mobile app version using React Native.
    - Enhance the charting library for better performance.
    - Add social features, such as user comments and sharing.
- 

This documentation provides a comprehensive overview of the Cryptoverse - cryptocurrency project including architecture, setup, instructions, and future plans