

**CURRENT**



Education

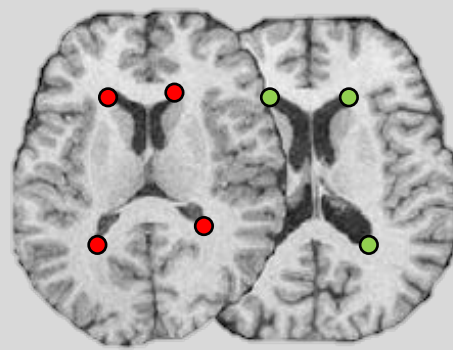


Image Registration

**AFIDS**  
BRAIN IMAGING DATA STRUCTURE

MNI152 & 2009

Colin27

fsaverage

OASIS30ANTS

SNSX (n=32)

HCP (n=30)

OASIS (n=30)

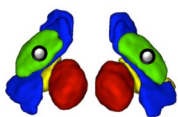
LHSCPD (n=40)

(x, y, z)

Standard Spaces and Open Datasets

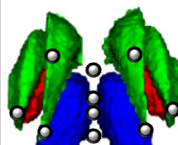
**PROSPECTIVE**

**Target**



(x, y, z)

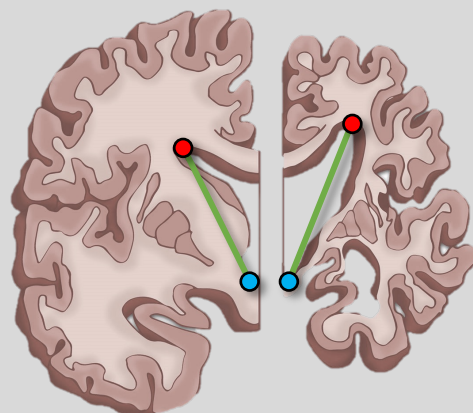
**AFIDs**



(x, y, z)

Machine Learning

Stereotaxy



Disease Biomarker