

CEO Overview

Avg. Length of Stay

13

No. Of Patients

10,720

Avg. Age

55

Revenue

17.14M

Total Cost for Patients

20.95M

Profit

-3.81M

Gender

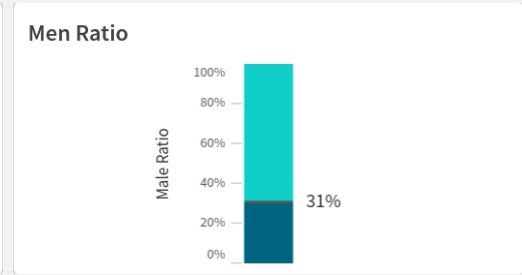
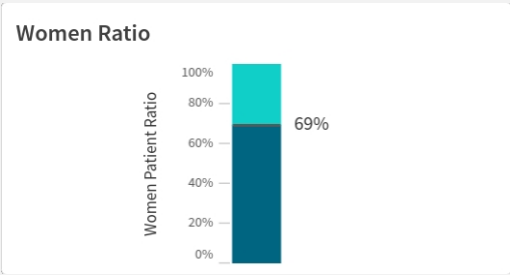
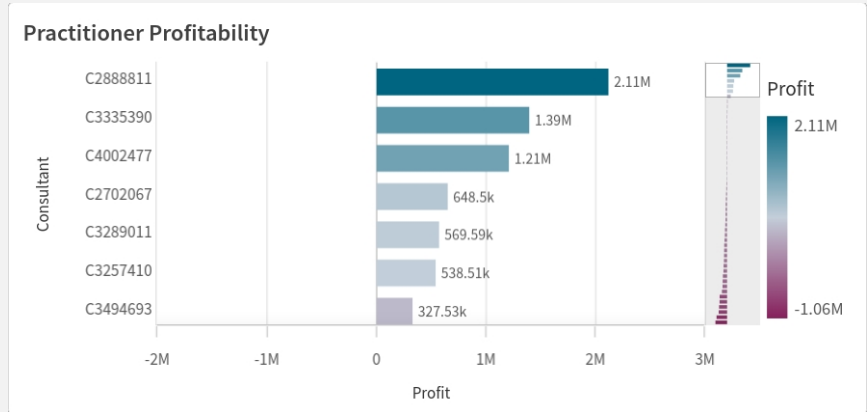
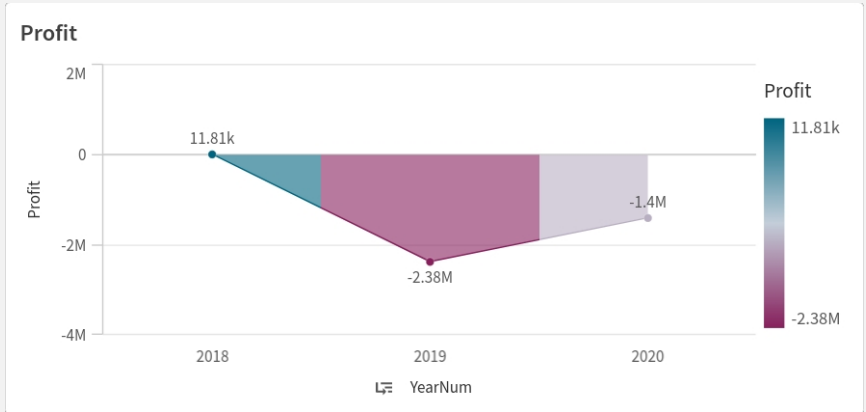
Female	0-11
Male	12-17
Unknown	18-29

Age Drill Down

0-11
12-17
18-29

Admission Date Drill Down

2020
2019
2018



Patient Activity Overview

PatientID	Country	City	Age	Consultant	DaysSinceDisc...
Pat00001	United States	Seattle	57	C2595287	958
Pat00001	United States	Seattle	58	C3083583	850
Pat00001	United States	Seattle	58	C3260018	829
Pat00002	United States	Seattle	86	C3289011	738
Pat00003	United States	Kennewick	84	C3352054	841
Pat00004	United States	Bellevue	74	C3192765	915