

# 2015 HR DASHBOARD

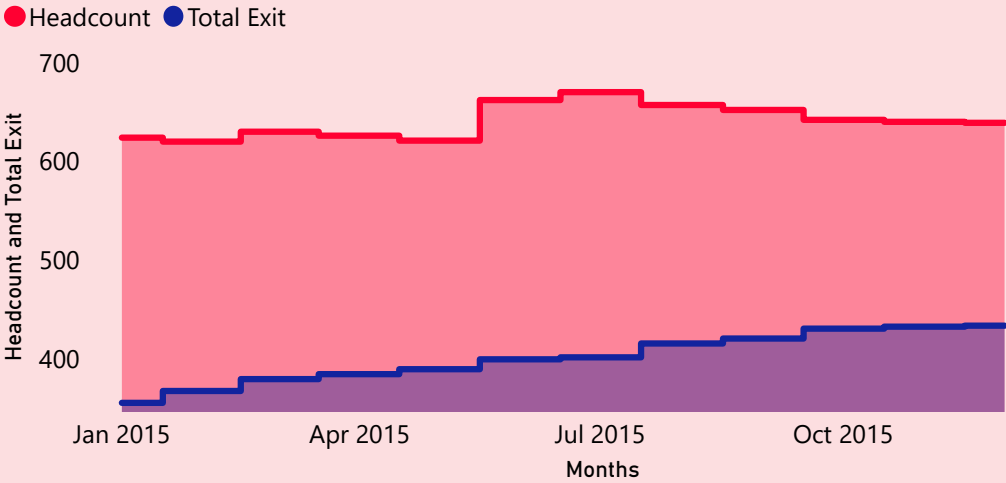
HEADCOUNT  
640

MALE  
376

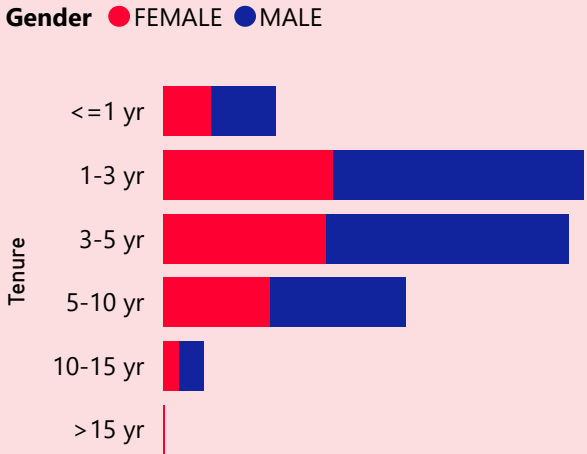
FEMALE  
264

ATTRITION %  
14.06%

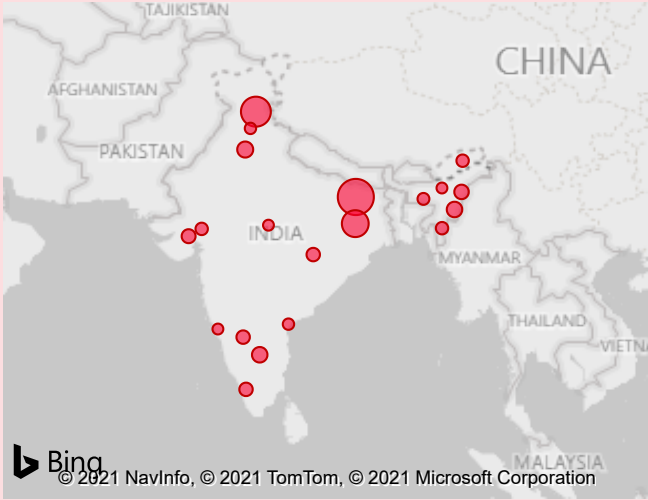
## HEADCOUNT AND TOTAL EXITS BY MONTH



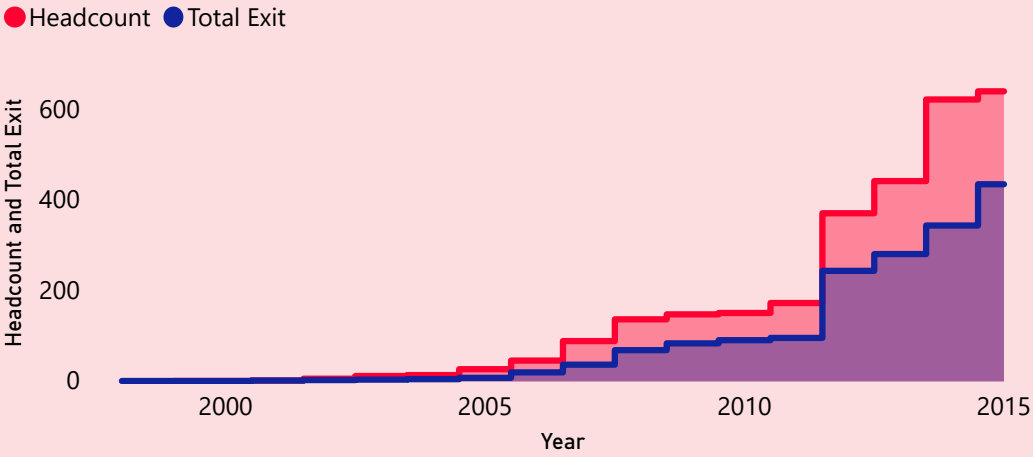
## TENURE ND GENDER WISE HEADCOUNT



## STATE WISE HEADCOUNT



## HEADCOUNT AND TOTAL EXITS BY YEAR



## DEPARTMENT AND TENURE WISE HEADCOUNT

Department	<=1 yr	1-3 yr	3-5 yr	5-10 yr	10-15 yr	>15 yr	Total
Corporate Communications	2	13	8	9	7	1	40
Distribution	4	23	16	20	2		65
Financial Control	20	48	20	13			101
Human Relations		19	28	25	7		79
Operations	16	92	112	47	3		270
Sales	17	25	28	13	2		85
Total	59	220	212	127	21	1	640