

Credit Card Transaction Report

Revenue
55M

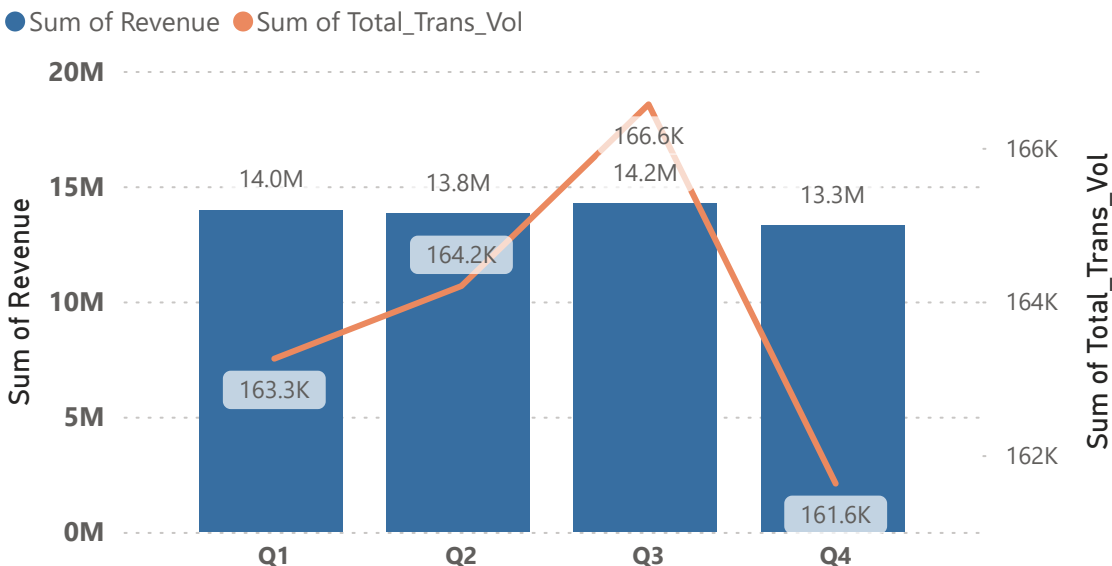
Total Interest
7.84M

Amount
45M

Count
656K

Week_Start_...
All


Qtr Revenue and Total Trans Count



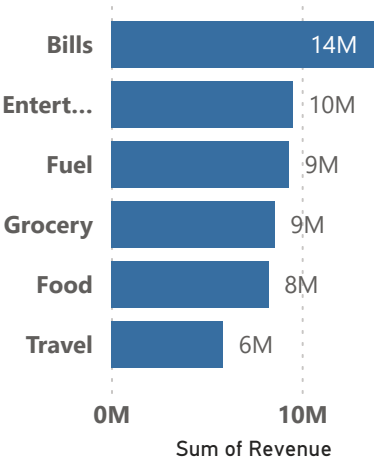
Q4	Q3	Q2	Q1
796.68M	734.04M	715.38M	710.63M

Silver	Gold
740.41M	738.42M
Blue	Platinum
738.99M	729.88M

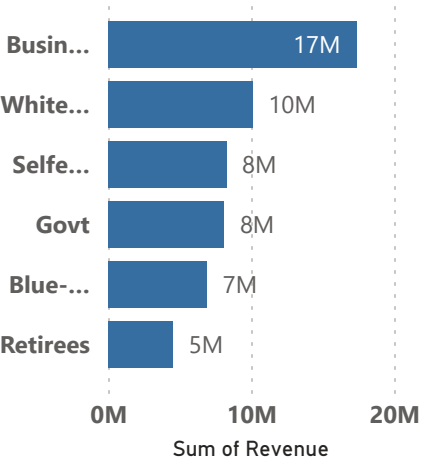
Card_Category	Sum of Revenue	Sum of Total_Trans_Amt	Sum of Interest_Earned
Blue	46139398	36957875	64,95,887.74
Gold	2454072	2024078	3,73,784.16
Platinum	1135608	953314	1,61,629.05
Silver	5586332	4586746	8,12,081.28
Total	55315410	44522013	78,43,382.23



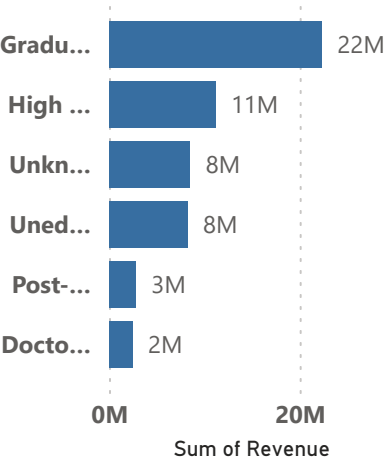
Revenue by Exp Type



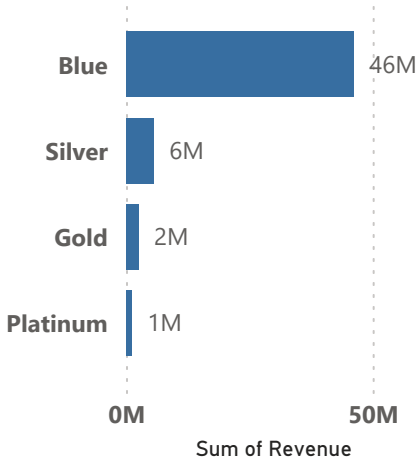
Revenue by Customer Job



Revenue by Customer Job



Revenue by card cat



Revenue by Chip Type

