

DATA VISUALIZATION OF BIRD STRIKE BETWEEN 2000-2011

Count Of Airline

25194

Total Cost

140M

Avg Feet Above Ground

803

No Of People Injured

21

Impact To Flight

All



Is Aircraft Large?

No

Yes

Altitude bin

< 1000 ft

> 1000 ft

No Of Engines

☐ 1

☐ 2

☐ 3

☐ 4

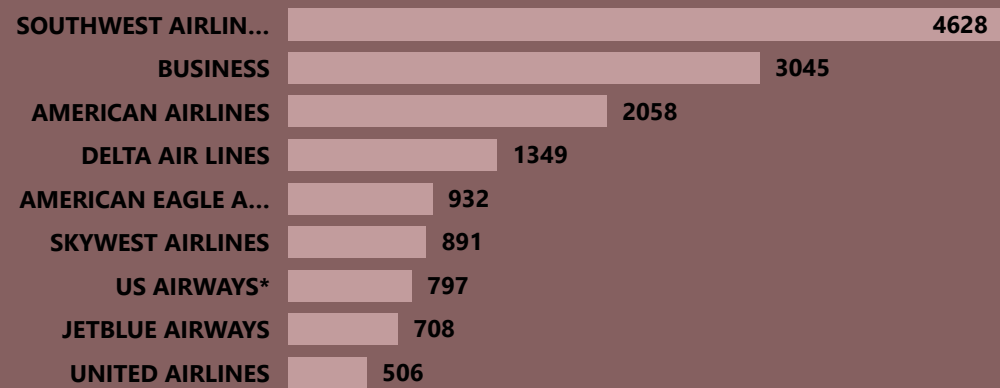
Sky Condition

No Cloud

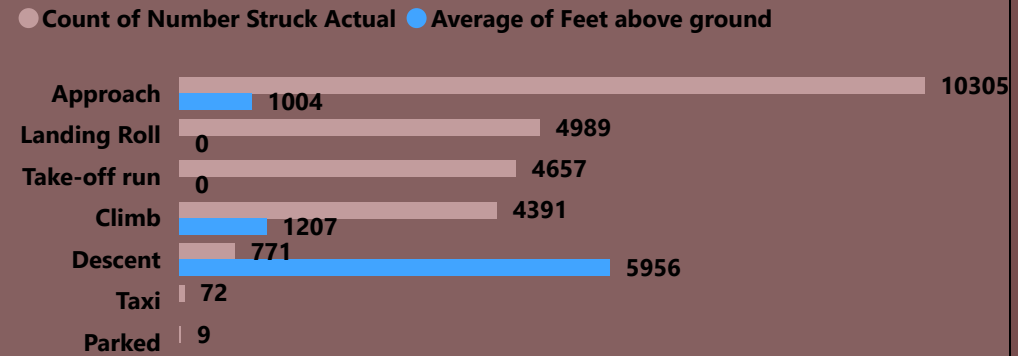
Overcast

Some Cloud

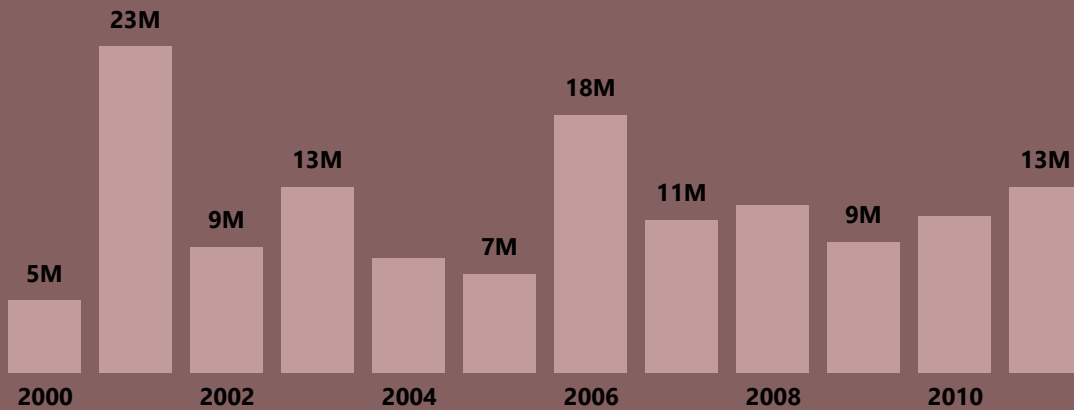
Top 10 : Count Of Struck By Airline




Average Feet Above the Ground in different phases at the time of strike



Sum of Total cost by Year



Top 50 : Count Of Struk By Airport



DATA VISUALIZATION OF BIRD STRIKE BETWEEN 2000-2011

Is Aircraft Large?

No

Yes

Count Of Airline

25194

Total Cost

140M

Avg Feet Above
Ground

803

No Of People
Injured

21

Impact To Flight

All




Altitude bin

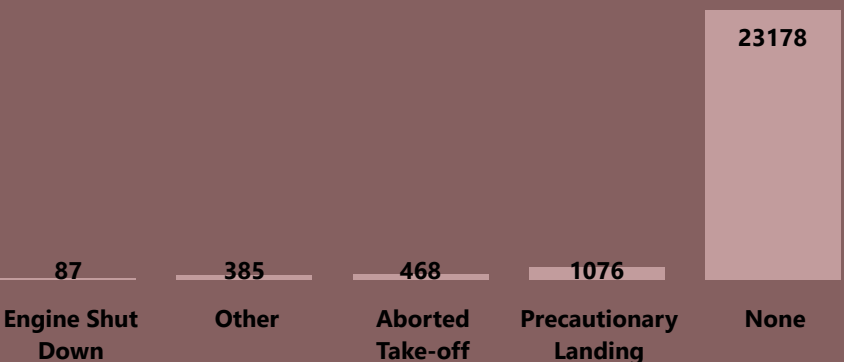
< 1000 ft

> 1000 ft


Phase of flight While Struck




Count of Number Struck Actual by Impact to flight



No Of Engines



Conditions of Sky While Struck



Prior Warning and Count Of Strike Relation



Sky Condition

No Cloud

Overcast

Some Cloud