



Taxi Data

Total Rides

1136

Percentage(Total Ride)

98%

Average miles

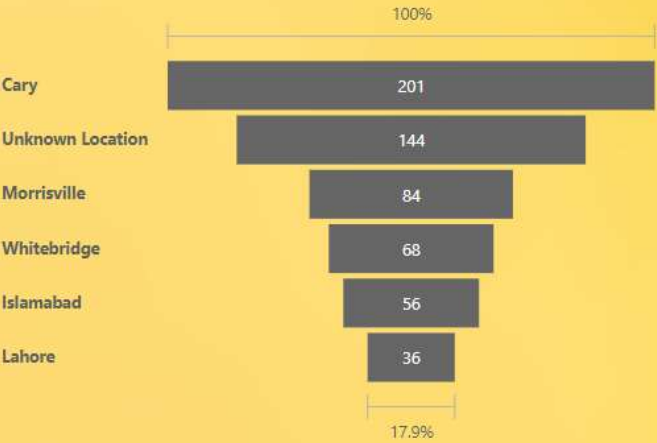
10.06

Average Time(Mins)

23

Airport/Travel	Commute	Meal/Entertain	Others
Between Offices	Customer Visit	Meeting	Temporary Site
Charity (\$)	Errand/Supplies	Moving	

Top Pickup Locations



Rush Per Day



- January
- February
- March
- April
- May
- June
- July
- August
- September
- October



Total Rides

Percentage(Total Ride)

Average Time(Mins)

Average miles

1136

98%

23

10.06

Airport/Travel

Customer Visit

Moving

Between
Offices

Errand/Suppl...

Others

Charity (\$)

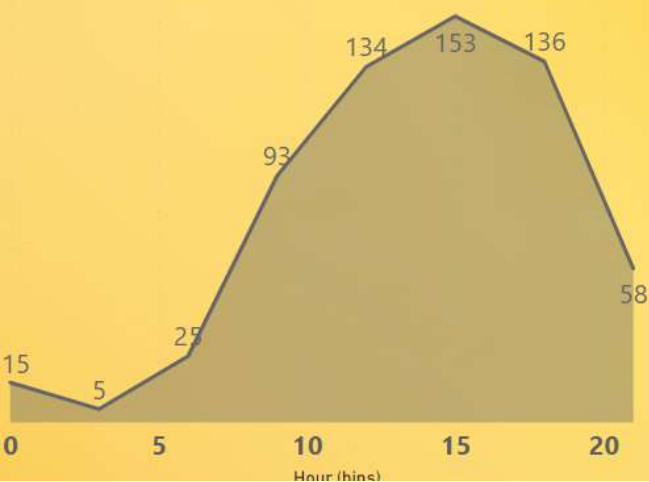
Meal/Entertain

Temporary Site

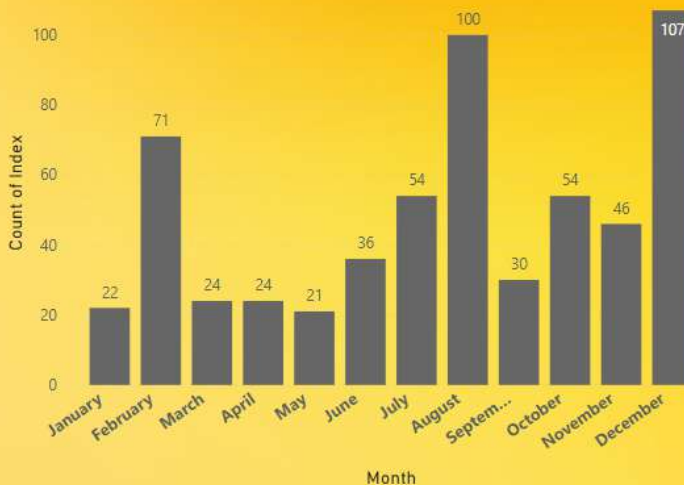
Commute

Meeting

Rush Per Hour



Top Pickup Locations



Monday

Tuesday

Wednesday

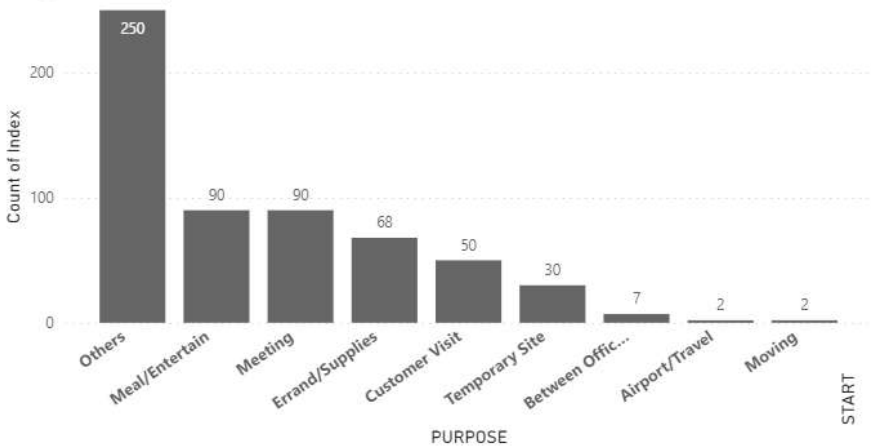
Thursday

Friday

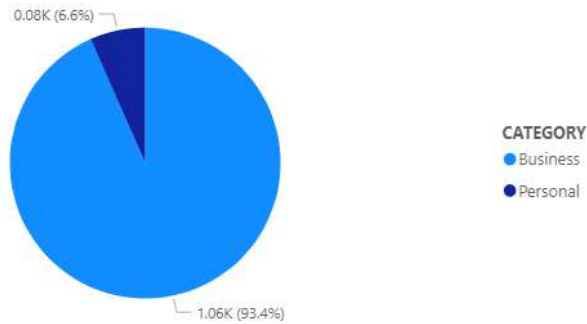
Saturday

Sunday

Top Pickup Locations



Count of Index by CATEGORY



Top Pickup Locations

