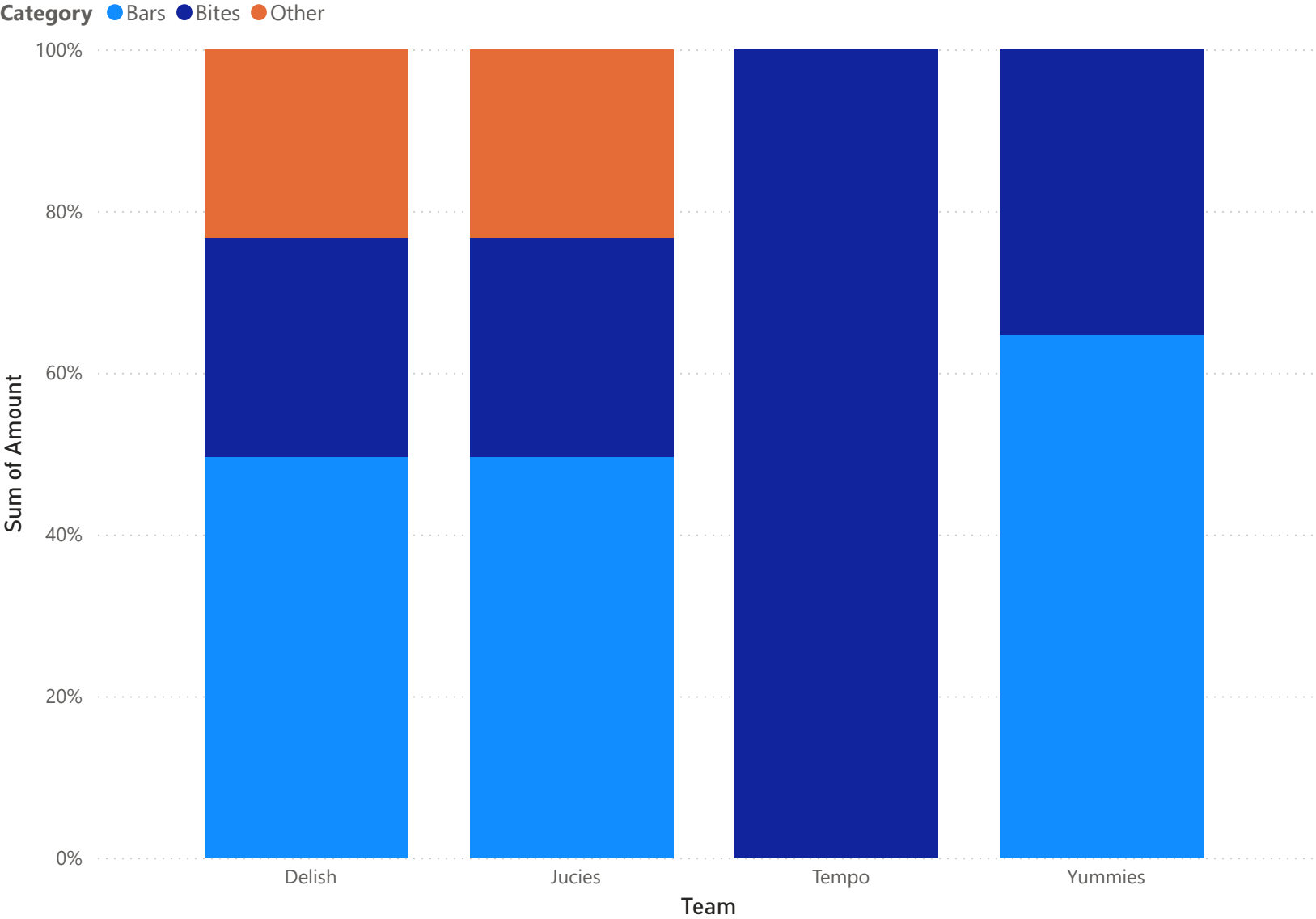


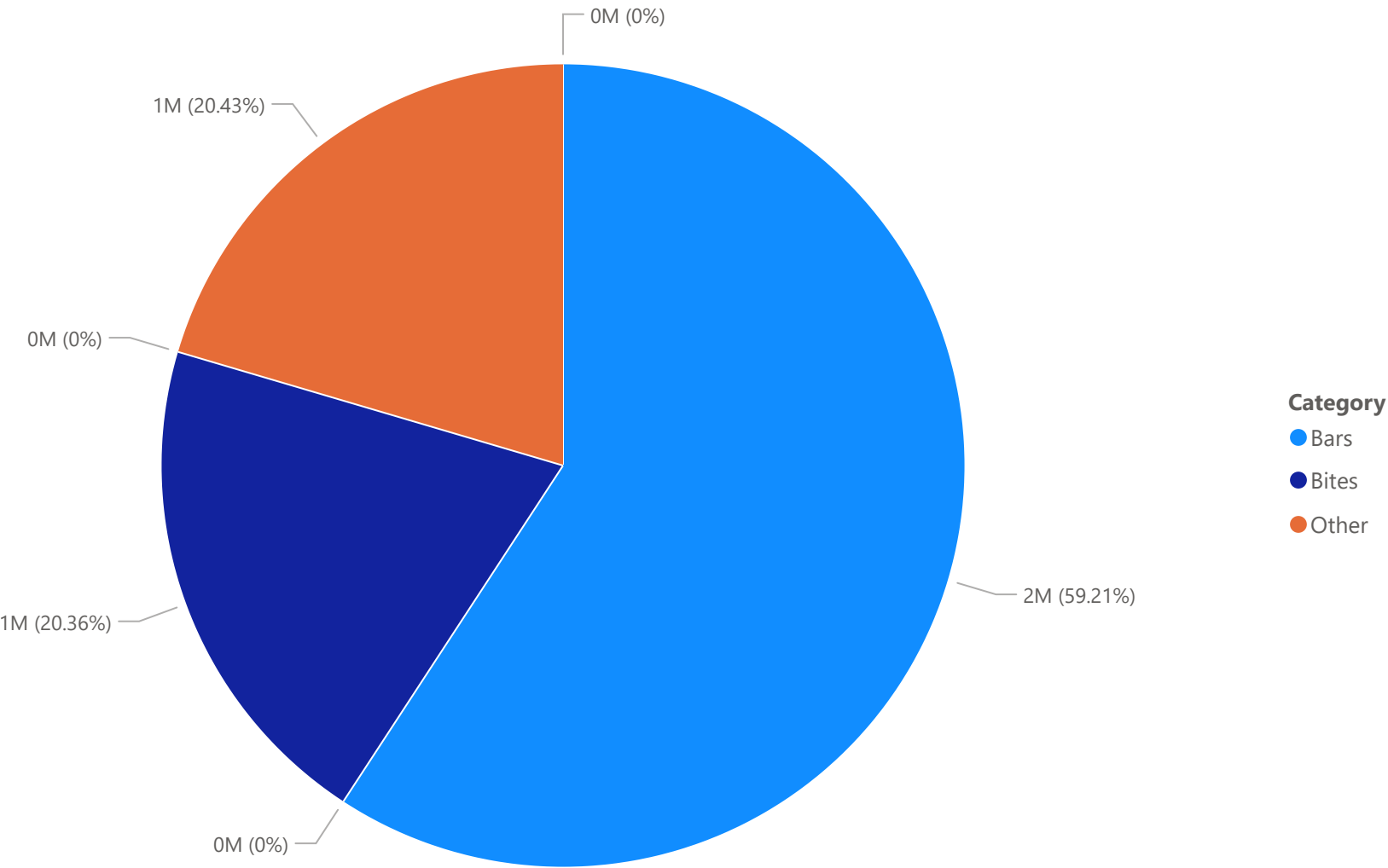
Category	Sum of Amount	Team
Bars	2,21,87,931.75	Delish
Bars	2,21,87,931.75	Jucies
Bars	2,21,87,931.75	Yummies
Bites	1,20,88,728.00	Delish
Bites	1,20,88,728.00	Jucies
Bites	1,20,88,728.00	Tempo
Bites	1,20,88,728.00	Yummies
Other	1,04,15,729.25	Delish
Other	1,04,15,729.25	Jucies
Total	4,46,92,389.00	

Sum of Amount by Team and Category



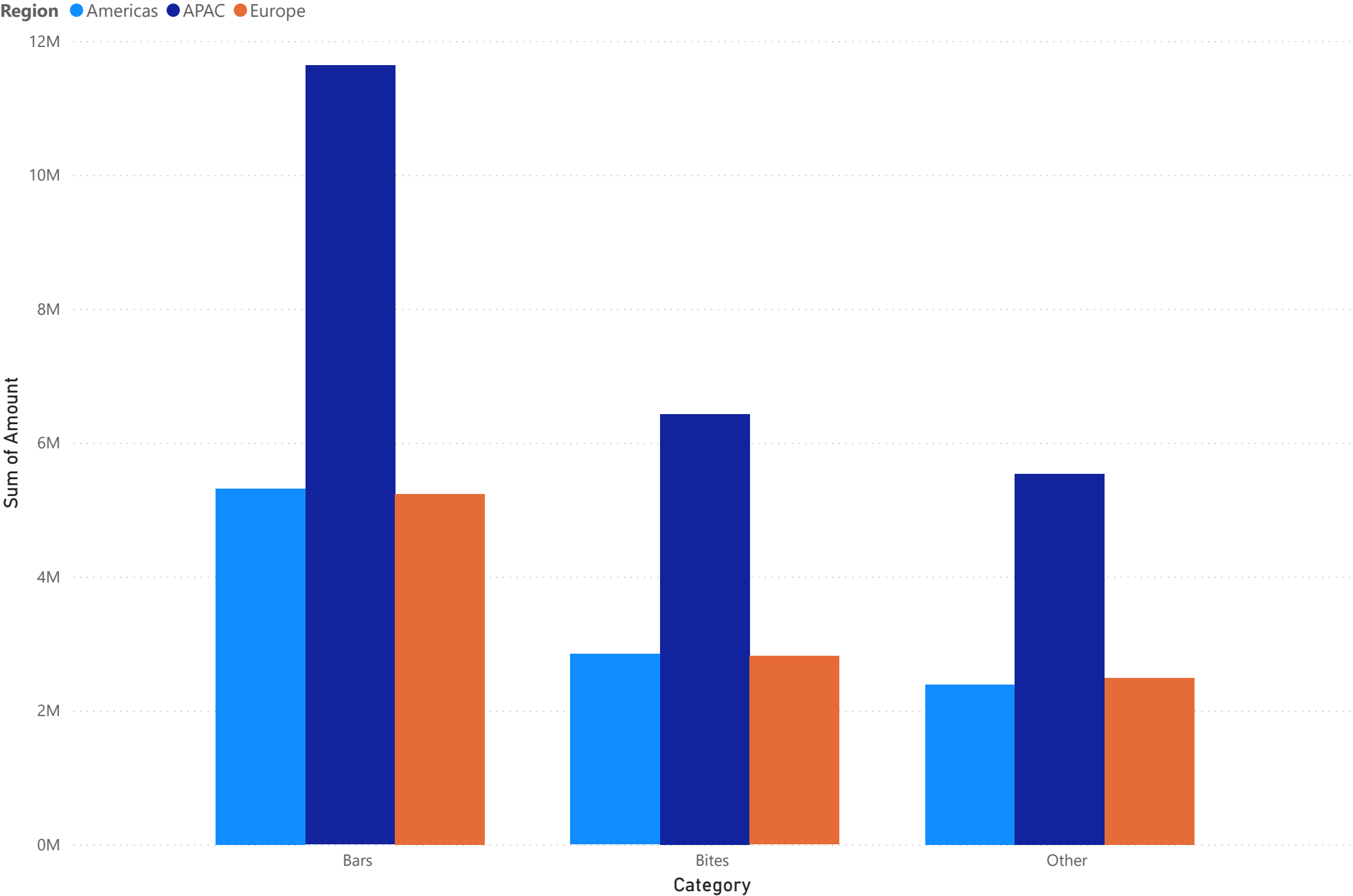
Sum of Boxes	Category	Sum of Cost_per_box
2240642	Bars	70.24
770293	Bites	43.25
773067	Other	32.74
3784002		146.23

Sum of Cost_per_box and Sum of Boxes by Category



Sum of Amount	Category	Region
53,18,084.25	Bars	Americas
1,16,34,412.50	Bars	APAC
52,35,435.00	Bars	Europe
28,45,680.75	Bites	Americas
64,26,839.25	Bites	APAC
28,16,208.00	Bites	Europe
23,91,086.25	Other	Americas
55,34,480.25	Other	APAC
24,90,162.75	Other	Europe
4,46,92,389.00		

Sum of Amount by Category and Region



PID	Sum of Amount	Category	Region
P01	5,43,780.00	Bars	Americas
P01	12,30,795.00	Bars	APAC
P01	5,18,685.75	Bars	Europe
P02	72,652.50	Bites	Americas
P02	2,32,724.25	Bites	APAC
P02	75,141.00	Bites	Europe
P03	1,29,771.00	Bars	Americas
P03	3,03,837.75	Bars	APAC
P03	1,45,950.75	Bars	Europe
P04	8,72,124.75	Bars	Americas
P04	16,52,760.00	Bars	APAC
P04	7,58,214.00	Bars	Europe
P05	4,98,393.00	Bars	Americas
P05	11,75,006.25	Bars	APAC
P05	4,84,143.75	Bars	Europe
P06	1,68,529.50	Bites	Americas
P06	4,01,843.25	Bites	APAC
P06	1,42,992.00	Bites	Europe
P07	6,04,230.75	Other	Americas
P07	11,81,157.75	Other	APAC
P07	5,33,803.50	Other	Europe
P08	6,53,978.25	Bars	Americas
P08	15,84,913.50	Bars	APAC
P08	6,07,113.00	Bars	Europe
P09	1,24,060.50	Bars	Americas
P09	3,33,999.00	Bars	APAC
P09	1,97,770.50	Bars	Europe
P10	7,03,527.75	Bites	Americas
P10	15,15,699.00	Bites	APAC
P10	7,62,421.50	Bites	Europe
P11	2,49,511.50	Bites	Americas
P11	6,81,531.75	Bites	APAC
P11	2,64,213.00	Bites	Europe
Total	4,46,92,389.00		

