

HR Analytics Dashboard

Human Resources

Research & Devel...

Sales

Count of Employee

961

Attrition

133

Attrition Rate

13.8%

Avg Age

37

Avg Salary

6.3K

Avg Years

6.9

Attrition by Gender

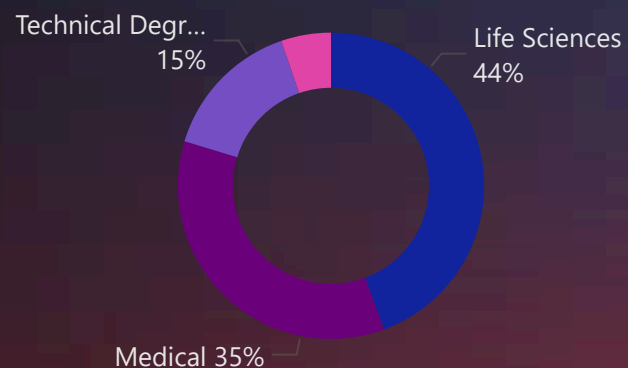
Male

88

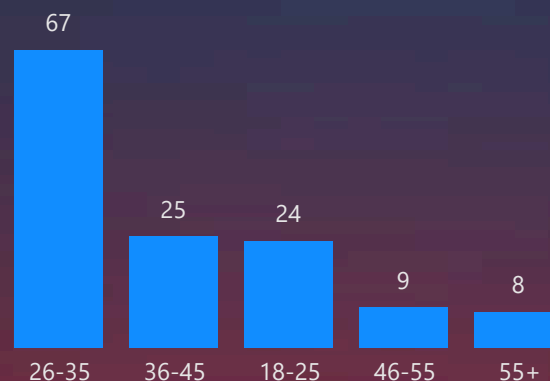
Female

38

Attrition by Education



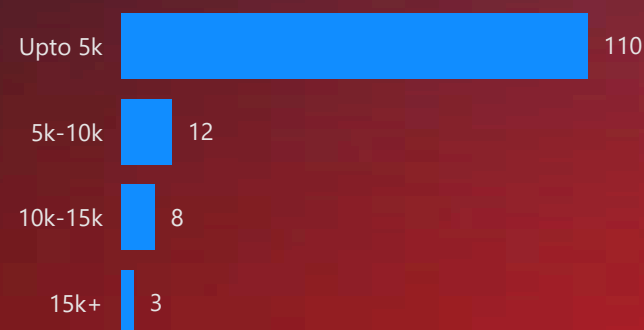
Attrition by Age



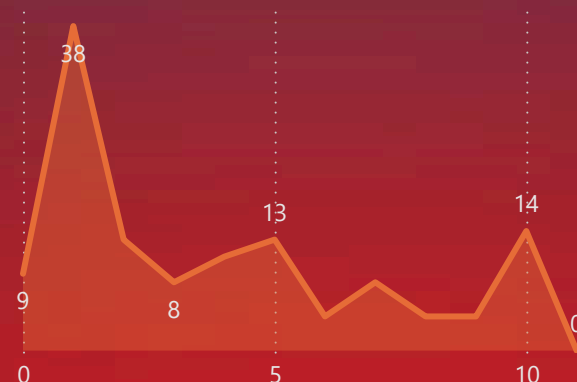
Job Satisfaction

| JobRole | 1 | 2 | 3 | 4 | Total |
|---------------------------|----|----|----|----|-------|
| Healthcare Representative | 2 | 2 | 1 | 4 | 9 |
| Laboratory Technician | 20 | 8 | 21 | 13 | 62 |
| Manager | 1 | 1 | 1 | 0 | 3 |
| Manufacturing Director | 2 | 2 | 4 | 2 | 10 |
| Research Director | 0 | 1 | 1 | 0 | 2 |
| Research Scientist | 13 | 10 | 15 | 9 | 47 |
| Total | 38 | 24 | 43 | 28 | 133 |

Attrition by Salary



Attrition by Years at Company



Attrition by Job Role

