

Values in the bottom are week on week changes

2bn

Revenue

↓ -0.82

7.3K

RevPAR

↑ 0.28

2.5K

DSRN

→ 0.00

58%

Occupancy %

↑ 0.28

12.7K

ADR

↓ 0.00

70%

Realisation %

↑ 0.01

Get the latest data by refreshing all visuals in this report.

DR by booking_platform

Filter by Room

All

Filter By City

All

May 24

Jun 24

Jul 24

W 19

W 20

W 21

W 22

W 23

W 24

W 25

W 26

>

Occupancy by category

49.76%



50.24%

Category

● Business

● Luxury

Day

RevPAR

Occupancy

ADR

Realisation

Weekday

7,101.15

55.99%

12,683.18

69.95%

Weekend

7,971.63

62.64%

12,725.49

70.59%

Total

7,347.15

57.87%

12,696.12

70.15%

● RevPAR ● ADR

4K

2K

0K

others

makeyourtrip

logtrip

direct online

tripster

journey

direct offline

12,800

12,700

12,600

Property Id	Property Name	City	Revenue	RevPAR	Occupancy %	ADR	DSRN	DURN	Realisation %	Cancellation %	Avg Rating
16559	Atliq Exotica	Mumbai	117M	10,629.46	65.85%	16,141	121	56.09	70.39%	0.25	4.32
17559	Atliq Exotica	Mumbai	93M	10,106.67	66.09%	15,293	101	47.26	70.81%	0.24	4.32
18562	Atliq Bay	Hyderabad	68M	6,216.08	65.81%	9,446	121	55.90	70.20%	0.25	4.31
17561	Atliq Blu	Mumbai	73M	9,446.54	66.19%	14,271	85	39.46	70.14%	0.24	4.30
17563	Atliq Palace	Mumbai	100M	10,592.27	66.13%	16,016	104	48.60	70.67%	0.24	4.29
19560	Atliq City	Bangalore	81M	8,964.92	65.53%	13,680	99	44.77	69.00%	0.26	4.28
19562	Atliq Bay	Bangalore	81M	9,312.48	65.66%	14,183	96	44.42	70.47%	0.24	4.28
16561	Atliq Blu	Delhi	57M	8,611.61	65.66%	13,115	73	33.48	69.85%	0.26	4.28
16563	Atliq Palace	Delhi	88M	8,268.72	66.25%	12,480	117	54.27	70.02%	0.25	4.27
Total			1688M	7,336.56	57.79%	12,696	2,528	1,024.64	70.14%	0.25	3.62

RevPAR, ADR and Occupancy % by week no

● RevPAR ● ADR ● Occupancy %

14K

12K

10K

8K

6K

70%

60%

50%

W

W

W

W

W

W

W

W

W

W

W

W

32

29

24

27

20

28

22

25

19

23

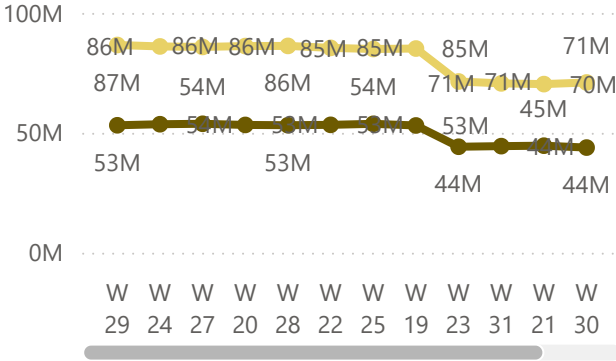
31

21

week no

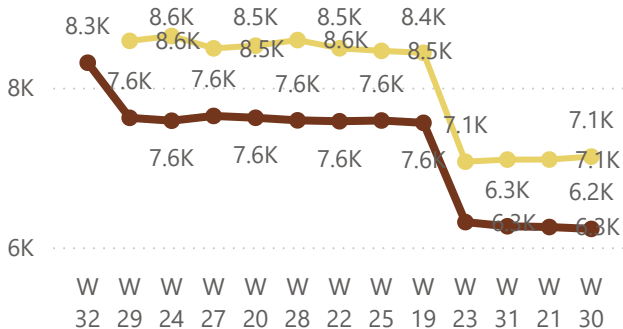
Revenue by week no and category

category ● Business ● Luxury

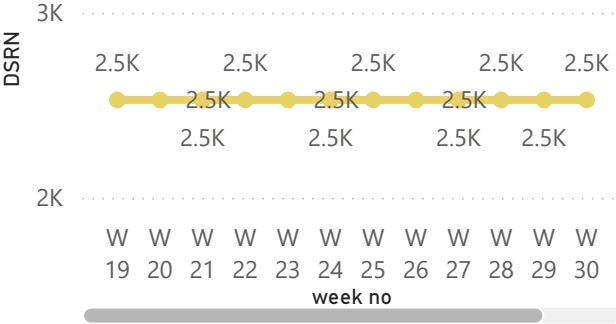


RevPAR by Day Type

Day Type ● Weekday ● Weekend

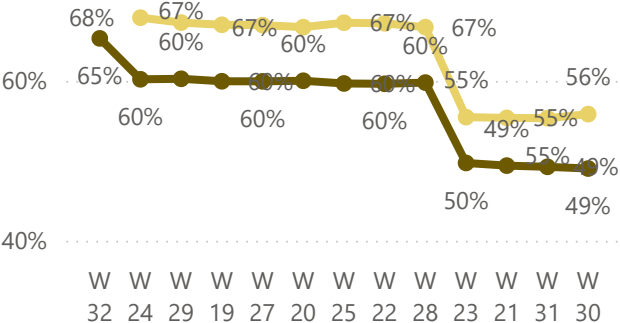


DSRN by week no

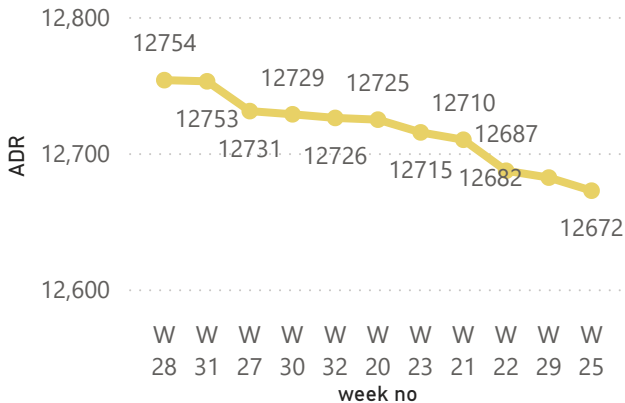


Occupancy by Week

day_type ● Weekday ● Weekend



ADR by week no



Realisation by Week

day_type ● Weekday ● Weekend

