

## Sales Data Dashboard

438K

Sum of Amount

5615

Sum of Quantity

37K

Sum of Profit

121K

Sum of AOV

filter by quarter

Qtr 1

Qtr 2

Qtr 3

Qtr 4

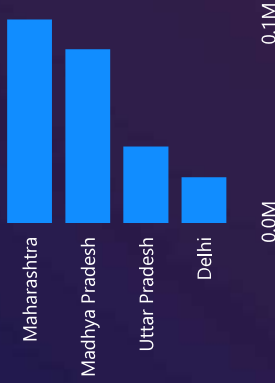
>

Filter by state

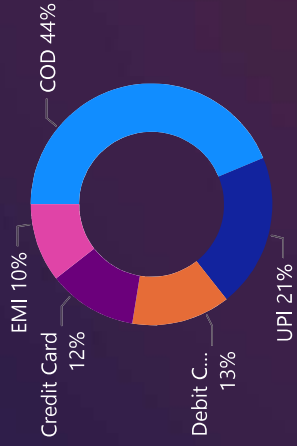
All

>

### Top 4 highest spending states



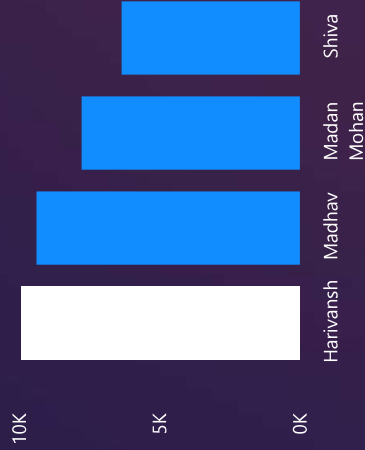
### Payment Method



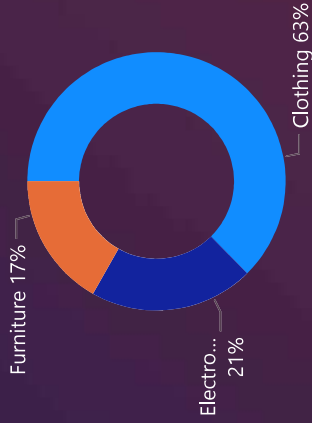
### Profit by Month



### Highest spending customers



### Quantity by Category



### Profit by Sub-Category

