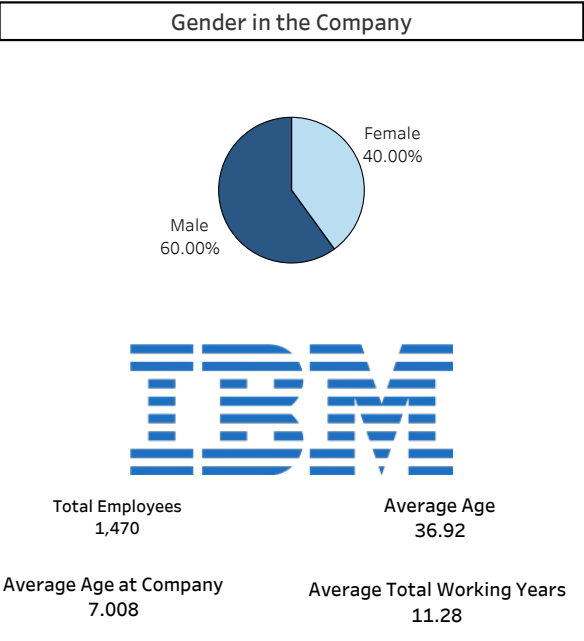
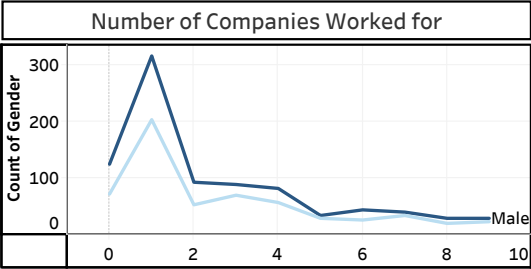
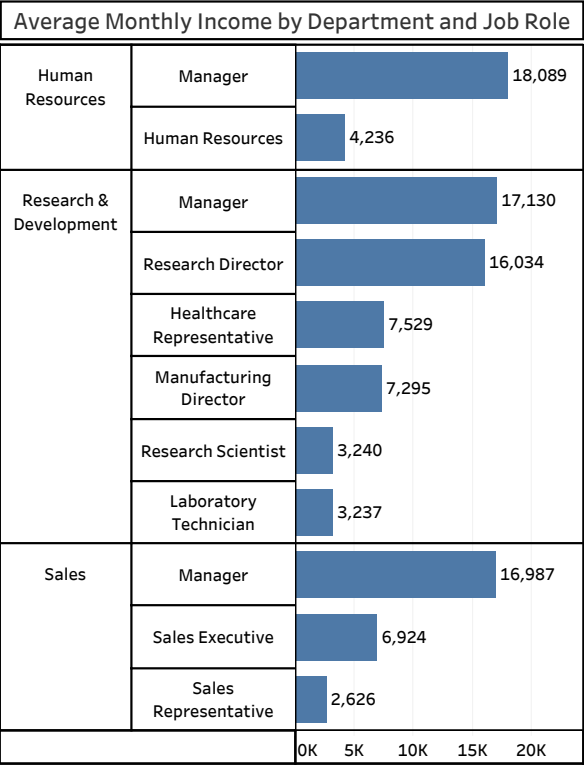



Average age by department and job role			
		Female	Male
Human Resources	Human Resources	34.44	35.97
	Manager	50.50	47.71
Research & Development	Healthcare Representative	38.90	40.39
	Laboratory Technician	35.27	33.52
	Manager	47.50	44.73
	Manufacturing Director	38.64	37.96
	Research Director	41.91	45.47
	Research Scientist	33.99	34.39
Sales	Manager	47.32	47.39
	Sales Executive	37.83	36.25
	Sales Representative	30.05	30.62



Gender and job role		
	Female	Male
Sales Executive	132	194
Research Scientist	114	178
Laboratory Technician	85	174
Manufacturing Director	72	73
Healthcare Representative	51	80
Manager	47	55
Sales Representative	38	45
Research Director	33	47
Human Resources	16	36



Total Employee by Educational Field	
Life Sciences	606
Medical	464
Marketing	159
Technical Degree	132
Other	82
Human Resources	27

Total Employee by Department and Job Role		
Human Resources	Human Resources	52
	Manager	11
Research & Development	Healthcare Representative	131
	Laboratory Technician	259
	Manager	54
	Manufacturing Director	145
	Research Director	80
	Research Scientist	292
Sales	Manager	37
	Sales Executive	326
	Sales Representative	83