

OLA



Overall



Vehicle
Type



Revenue



Cancellati
on



Ratings

Date

7/1/2024



7/30/2024



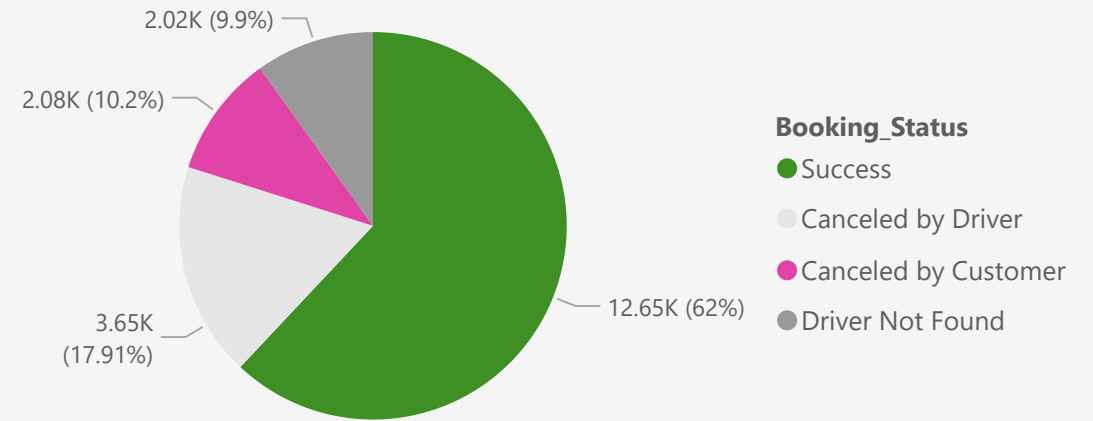
Total Bookings

20407

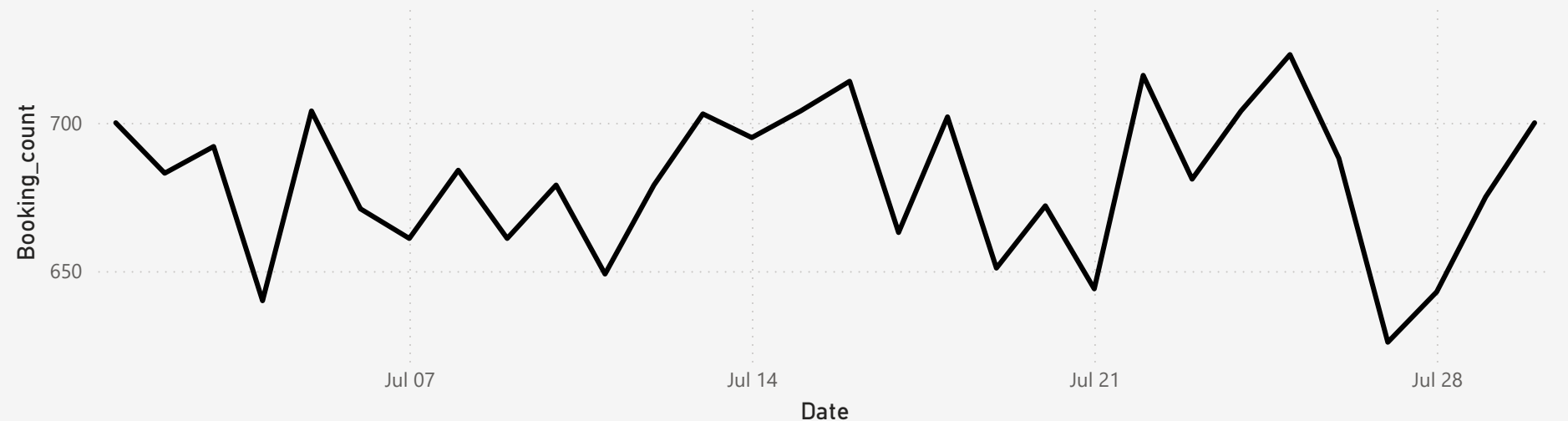
Booking Value

7M

Booking Status Breakdown



Ride Volume Over Time





Overall



Vehicle
Type



Revenue



Cancellati
on



Ratings

Date

7/1/2024



7/30/2024



Vehicle Type	Total Booking Value	Success Booking Value	Avg. Distance Travelled	Total Distance Travelled
 Prime Sedan	1.06M	1.06M	24.28	45.0K
 Prime SUV	1.58M	0.96M	25	45K
 Prime Plus	0.93M	0.9M	24.7	41.5K
 Mini	0.97M	1.0M	25.0	45.1K
 Auto	0.99M	1.06M	24.28	45.0K
 Bike	1.0M	0.99M	25.7	47.6K
 E-Bike	1.0M	1.0M	25.2	47.0K



Overall



Vehicle
Type



Revenue

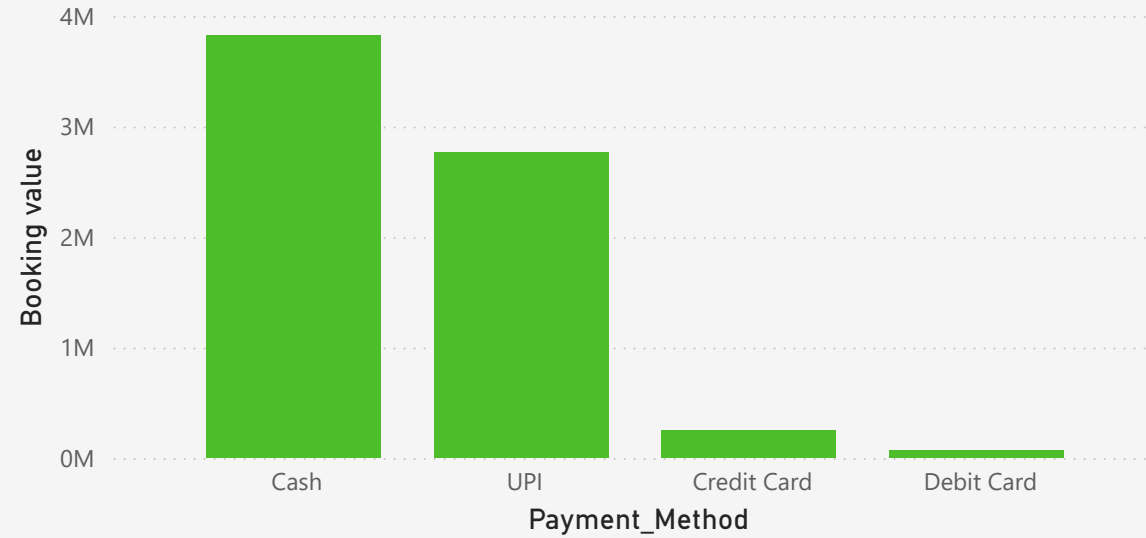


Cancellati
on



Ratings

Revenue By Payment Method



Date

7/1/2024



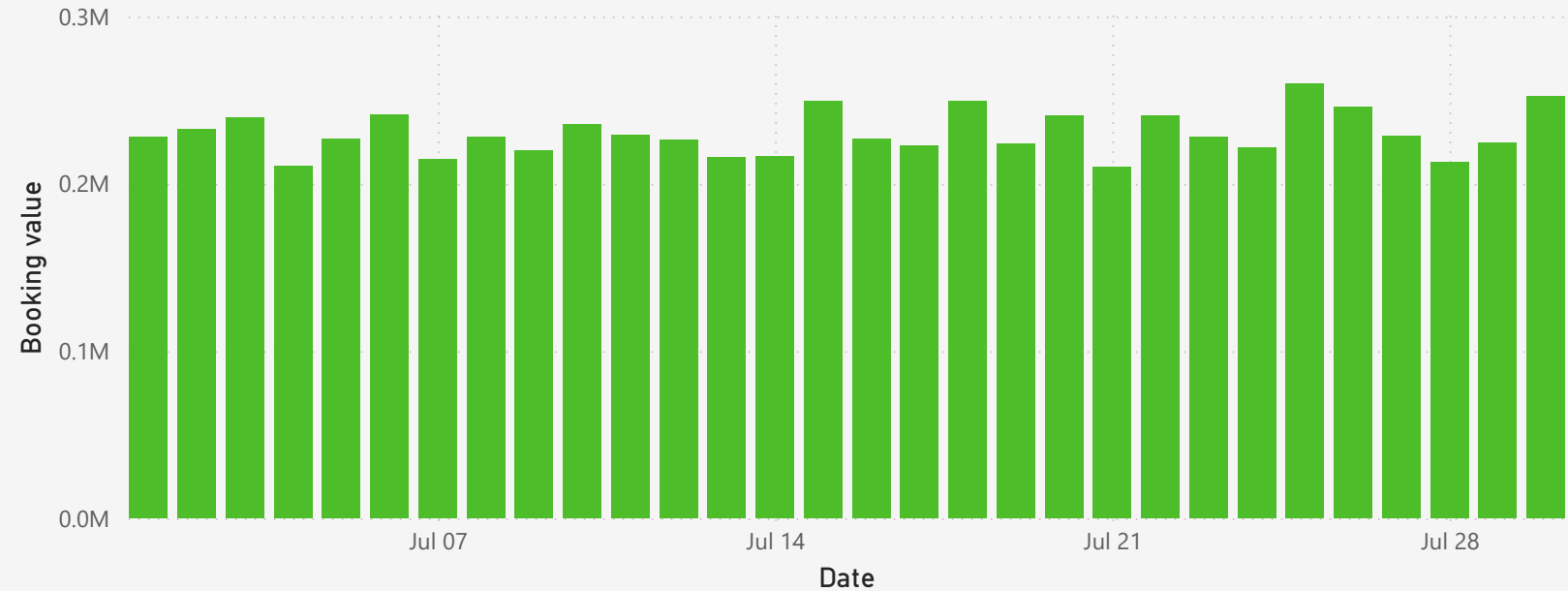
7/30/2024



Top 5 Customer

Customer_ID	Sum of Booking_Value
CID185837	3313
CID307511	3242
CID353074	3269
CID749265	3429
Total	17010

Revenue By Payment Method





Overall



Vehicle
Type



Revenue



Cancellati
on



Ratings

Date

7/1/2024



7/30/2024



Total Bookings

20407

Sucess booking

12652

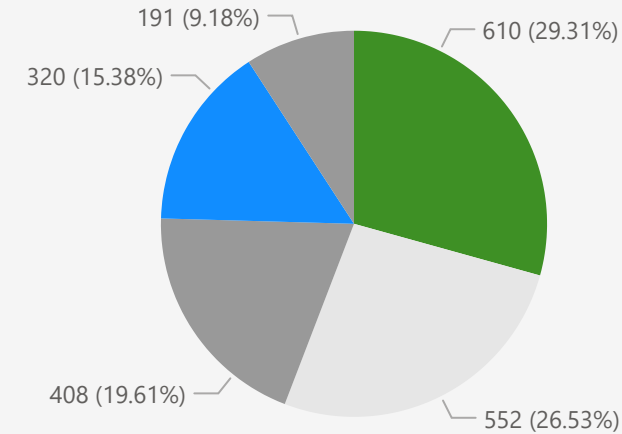
Canceled Booking

5735

Canceled Booking
percentage

28

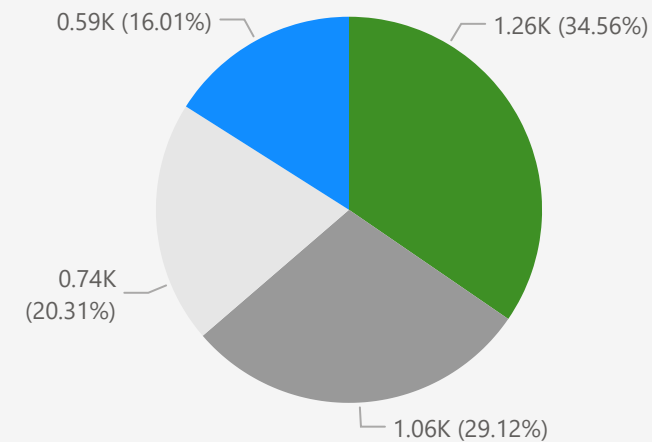
Cancel by Customer



Canceled_Rides_by_Cust...

- Driver is not moving to...
- Driver asked to cancel
- Change of plans
- AC is Not working
- Wrong Address

Cancel by rider



Canceled_Rides_by_Driver

- Personal & Car related...
- Customer related issue
- Customer was coughin...
- More than permitted p...



Overall



Vehicle
Type



Revenue



Cancellati
on



Ratings

Date




7/1/2024










7/29/2024



Driver Rating

 Prime Sedan	 Prime SUV	 Prime Plus	 Mini	 Auto	 Bike	 E-Bike
4.00	4.0	4.01	3.99	3.99	3.99	4.01

Customer

 Prime Sedan	 Prime SUV	 Prime Plus	 Mini	 Auto	 Bike	 E-Bike
3.99	3.98	4.00	4.02	4.01	3.98	3.99