


A. Material hardship

Squared error 0.0 0.1 0.2 0.3 0.4 0.5




B. GPA

Squared error 0 1 2 3 4 5




C. Grit

Squared error 0 1 2 3 4 5



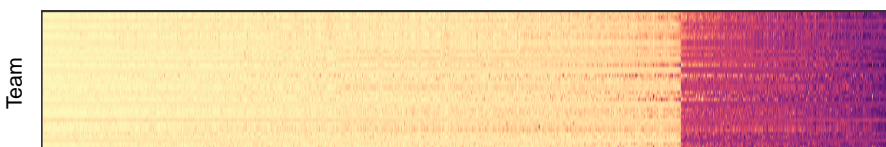
D. Eviction

Squared error 0.00 0.25 0.50 0.75 1.00



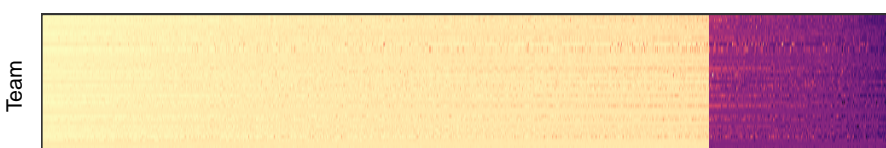
E. Job training

Squared error 0.00 0.25 0.50 0.75 1.00



F. Layoff

Squared error 0.25 0.50 0.75



Family