

LAPORAN CRUD LARAVEL



Disusun Oleh :

Elina Nurhaliza

NIM : 2023 12 028

Kelas: Pagi

Mata Kuliah: Pemrograman Berbasis Framework

Nama Dosen: Fiky Anggara, ,S.Kom, M.Kom

**PROGRAM STUDI TEKNIK INFORMATIKA
SEKOLAH TINGGI TEKNOLOGI BONTANG
TAHUN 2025**

Aplikasi CRUD Laravel

1. Halaman Index

| Nama | NIM | Email | Aksi |
|--------|-----|------------------|--|
| elina | 028 | elina@gmail.com | Edit Hapus |
| Miya | 023 | miya@gmail.com | Edit Hapus |
| salsa | 016 | salsa@gmail.com | Edit Hapus |
| zulfah | 017 | zulfah@gmail.com | Edit Hapus |
| nurita | 061 | nurita@gmail.com | Edit Hapus |

Showing 1 to 5 of 7 results

2. Fitur Search

| Nama | NIM | Email | Aksi |
|-------|-----|-----------------|--|
| salsa | 016 | salsa@gmail.com | Edit Hapus |

3. Fitur Pagination


| Nama | NIM | Email | Aksi |
|--------|-----|------------------|--|
| elina | 028 | elina@gmail.com | Edit Hapus |
| Miya | 023 | miya@gmail.com | Edit Hapus |
| salsa | 016 | salsa@gmail.com | Edit Hapus |
| zulfah | 017 | zulfah@gmail.com | Edit Hapus |
| nurita | 061 | nurita@gmail.com | Edit Hapus |

Showing 1 to 5 of 6 results

| Nama | NIM | Email | Aksi |
|-------|-----|-----------------|--|
| talia | 030 | talia@gmail.com | Edit Hapus |

Showing 6 to 6 of 6 results


4. Halaman Tambah Mahasiswa


 **Tambah Mahasiswa**

Nama


NIM

Email

 Kembali

 Simpan

5. Halaman Export PDF

 **Daftar_Mahasiswa.pdf**
2,051 B • Done

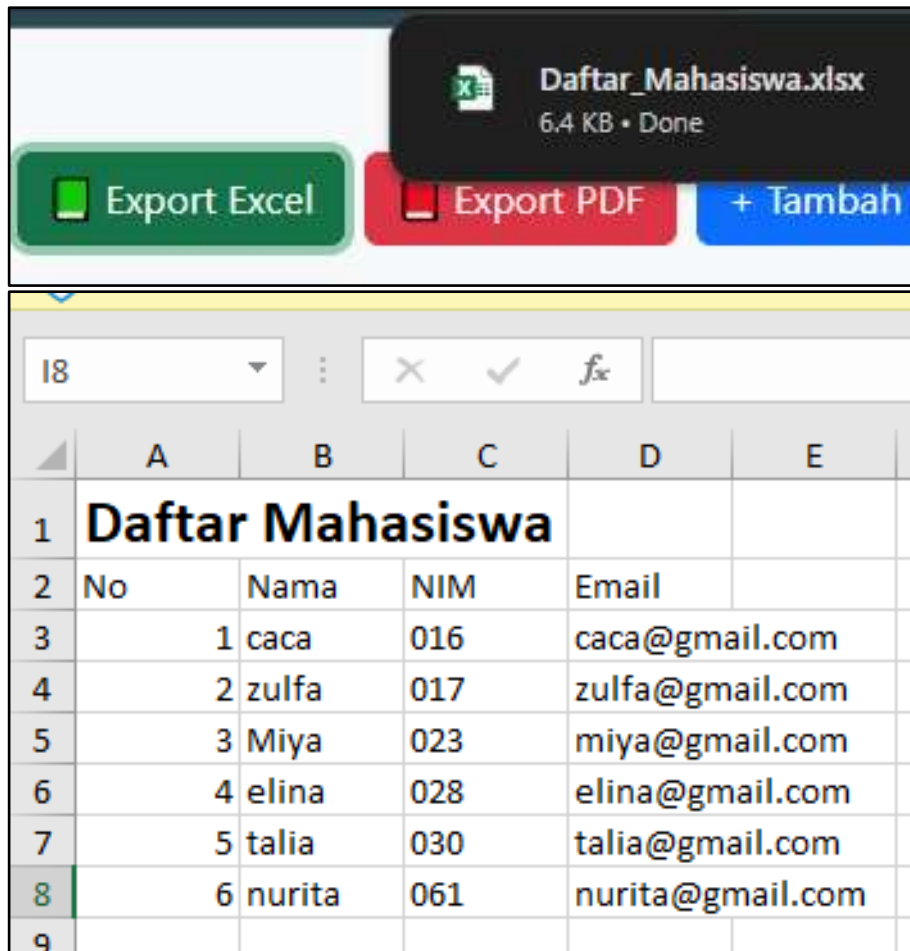
 **Export PDF**

+ Tambah Mahasiswa

Daftar Mahasiswa

| Nama | NIM | Email |
|--------|-----|------------------|
| caca | 016 | caca@gmail.com |
| zulfá | 017 | zulfá@gmail.com |
| Miya | 023 | miya@gmail.com |
| elina | 028 | elina@gmail.com |
| talía | 030 | talía@gmail.com |
| nurita | 061 | nurita@gmail.com |

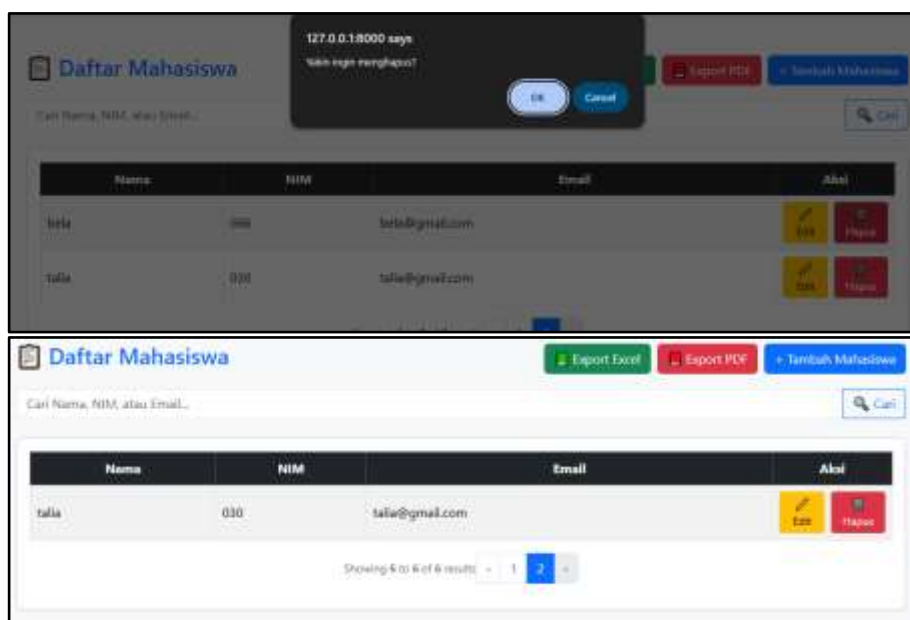
6. Halaman Export Excel



The screenshot shows the 'Daftar Mahasiswa' application interface. At the top, there is a notification for 'Daftar_Mahasiswa.xlsx' (6.4 KB) and a 'Done' button. Below this, there are three buttons: 'Export Excel' (green), 'Export PDF' (red), and '+ Tambah' (blue). The main part of the screen displays a table of student data.

| No | Nama | NIM | Email |
|----|--------|-----|------------------|
| 1 | caca | 016 | caca@gmail.com |
| 2 | zulfa | 017 | zulfa@gmail.com |
| 3 | Miya | 023 | miya@gmail.com |
| 4 | elina | 028 | elina@gmail.com |
| 5 | talía | 030 | talía@gmail.com |
| 6 | nurita | 061 | nurita@gmail.com |

7. Fitur Hapus Mahasiswa



The screenshot shows the 'Daftar Mahasiswa' application interface. At the top, there is a notification for '127.0.0.1:8000 says: you have refreshed!'. Below this, there are three buttons: 'Export Excel' (green), 'Export PDF' (red), and '+ Tambah Mahasiswa' (blue). The main part of the screen displays a table of student data.

| Nama | NIM | Email | Aksi |
|-------|-----|-----------------|--|
| talía | 030 | talía@gmail.com | Edit Hapus |

Below the table, there is a pagination bar showing 'Showing 5 to 6 of 6 results' and a page number '2'.



8. Fitur Edit Mahasiswa

Edit Mahasiswa

Nama

NIM

Email



 Kembali  Update

Edit Mahasiswa

Nama

NIM

Email

 Kembali  Update

Daftar Mahasiswa

Cari Nama, NIM, atau Email...

| Nama | NIM | |
|-------|-----|-----------------|
| elina | 028 | elina@gmail.com |
| Miya | 023 | miya@gmail.com |
| salsa | 016 | salsa@gmail.com |