

# The catppuccinPalette package

Lukas Heindl

[oss.heindl+latex@protonmail.com](mailto:oss.heindl+latex@protonmail.com)  
<https://github.com/catppuccin/latex>

v1.1.0 from 2024/09/29

## Abstract

The LaTeX package `catppuccinPalette` provides new colors for `xcolor`.

## 1 Introduction

Catppuccin<sup>1</sup> is a nice pastel theme in 4 flavours/styles (*Latte*, *Frappé*, *Macchiato*, *Mocha*). This package defines these themes as `xcolor` colors.

## 2 Usage

Load via `\usepackage{catppuccinpalette}`

Just use the new colors (prefixed with `Ctp<Style>`) like normal `xcolors`. In addition to the usual colors of the palette, this package defines some colors according to the style guide<sup>2</sup> for ease of use.

This package also allows you to set a specific style which sets the shortened color names (prefixed only with `Ctp`) to the selected style (allows for easy switching style) via the package option `style`.

This package loads `xcolor` (without options) so if you want to set some `xcolor` options you should load `xcolor` before loading this package.

---

<sup>1</sup><https://github.com/catppuccin/catppuccin>

<sup>2</sup><https://github.com/catppuccin/catppuccin/blob/main/docs/style-guide.md>

## 2.1 Package options

<i>Option</i>	<i>Description</i>
<code>style</code>	set the style used by the shortened prefix ( <code>Ctp</code> ). Possible values: <code>Latte</code> (default+initial), <code>latte</code> , <code>Frappe</code> , <code>frappe</code> , <code>Mocha</code> , <code>mocha</code> , <code>Macchiato</code> , <code>macchiato</code> As a shortcut, you can also just use e.g. <code>\usepackage [latte]{catppuccinPalette}</code> as a shorthand for <code>\usepackage [style=latte]{catppuccinPalette}</code>
<code>textcolor</code>	set the default textcolor of the document to <code>CtpText</code> . Possible values: <code>false</code> (default+initial), <code>true</code>
<code>pagecolor</code>	set the pagecolor of the document to <code>CtpBackground</code> . Possible values: <code>false</code> (default+initial), <code>true</code>
<code>styleAll</code>	shortcut for setting <code>pagecolor</code> and <code>textcolor</code>

### 2.1.1 Change settings mid-document

`\CtpReinit` `\CtpReinit[opts]`



























This command allows to reinitialize this package. All previous configuration options will be kept. In particular this allows to change the active style/flavor mid-document. Note that if you decided this package should change the background color when loading the package and only do `\CtpReinit[style=<another style>]`, then the background color will also be adjusted on reinitialization.

The command processes the same options like the ones you can pass when loading the package (see documentation above).



## 2.2 Colors

**Note:** The colors with the prefix `Cat` are deprecated and will be removed in a future version!



























### 2.2.1 Style Latte

 <code>CtpLatteRosewater</code>	 <code>CtpLatteLavender</code>
 <code>CtpLatteFlamingo</code>	 <code>CtpLatteText</code>
 <code>CtpLattePink</code>	 <code>CtpLatteSubtext1</code>
 <code>CtpLatteMauve</code>	 <code>CtpLatteSubtext0</code>
 <code>CtpLatteRed</code>	 <code>CtpLatteOverlay2</code>
 <code>CtpLatteMaroon</code>	 <code>CtpLatteOverlay1</code>
 <code>CtpLattePeach</code>	 <code>CtpLatteOverlay0</code>
 <code>CtpLatteYellow</code>	 <code>CtpLatteSurface2</code>
 <code>CtpLatteGreen</code>	 <code>CtpLatteSurface1</code>
 <code>CtpLatteTeal</code>	 <code>CtpLatteSurface0</code>
 <code>CtpLatteSky</code>	 <code>CtpLatteBase</code>
 <code>CtpLatteSapphire</code>	 <code>CtpLatteMantle</code>
 <code>CtpLatteBlue</code>	 <code>CtpLatteCrust</code>

Some basic colors according to the style guide:

 CtpLatteBackground	 CtpLatteSuccess
 CtpLatteLink	 CtpLatteWarning
	 CtpLatteError



























### 2.2.2 Style Frappe

 CtpFrappeRosewater	 CtpFrappeLavender
 CtpFrappeFlamingo	 CtpFrappeText
 CtpFrappePink	 CtpFrappeSubtext1
 CtpFrappeMauve	 CtpFrappeSubtext0
 CtpFrappeRed	 CtpFrappeOverlay2
 CtpFrappeMaroon	 CtpFrappeOverlay1
 CtpFrappePeach	 CtpFrappeOverlay0
 CtpFrappeYellow	 CtpFrappeSurface2
 CtpFrappeGreen	 CtpFrappeSurface1
 CtpFrappeTeal	 CtpFrappeSurface0
 CtpFrappeSky	 CtpFrappeBase
 CtpFrappeSapphire	 CtpFrappeMantle
 CtpFrappeBlue	 CtpFrappeCrust



Some basic colors according to the style guide:

 CtpFrappeBackground	 CtpFrappeSuccess
 CtpFrappeLink	 CtpFrappeWarning
	 CtpFrappeError



























### 2.2.3 Style Macchiato

 CtpMacchiatoRosewater	 CtpMacchiatoLavender
 CtpMacchiatoFlamingo	 CtpMacchiatoText
 CtpMacchiatoPink	 CtpMacchiatoSubtext1
 CtpMacchiatoMauve	 CtpMacchiatoSubtext0
 CtpMacchiatoRed	 CtpMacchiatoOverlay2
 CtpMacchiatoMaroon	 CtpMacchiatoOverlay1
 CtpMacchiatoPeach	 CtpMacchiatoOverlay0
 CtpMacchiatoYellow	 CtpMacchiatoSurface2
 CtpMacchiatoGreen	 CtpMacchiatoSurface1
 CtpMacchiatoTeal	 CtpMacchiatoSurface0
 CtpMacchiatoSky	 CtpMacchiatoBase
 CtpMacchiatoSapphire	 CtpMacchiatoMantle
 CtpMacchiatoBlue	 CtpMacchiatoCrust

Some basic colors according to the style guide:

 CtpMacchiatoBackground	 CtpMacchiatoSuccess
 CtpMacchiatoLink	 CtpMacchiatoWarning
	 CtpMacchiatoError

### 2.2.4 Style Mocha

	CtpMochaRosewater		CtpMochaLavender
	CtpMochaFlamingo		CtpMochaText
	CtpMochaPink		CtpMochaSubtext1
	CtpMochaMauve		CtpMochaSubtext0
	CtpMochaRed		CtpMochaOverlay2
	CtpMochaMaroon		CtpMochaOverlay1
	CtpMochaPeach		CtpMochaOverlay0
	CtpMochaYellow		CtpMochaSurface2
	CtpMochaGreen		CtpMochaSurface1
	CtpMochaTeal		CtpMochaSurface0
	CtpMochaSky		CtpMochaBase
	CtpMochaSapphire		CtpMochaMantle
	CtpMochaBlue		CtpMochaCrust

Some basic colors according to the style guide:

	CtpMochaBackground		CtpMochaSuccess
	CtpMochaLink		CtpMochaWarning
			CtpMochaError

### 3 Implementation

```

1 \NeedsTeXFormat{LaTeX2e}[1994/06/01]
2 \RequirePackage{pgfplots}
3 \RequirePackage{xcolor}

```

Define the conditionals used by package options

```

4 \newif\ifcatpuccinpalette@pagecolor
5 \newif\ifcatpuccinpalette@textcolor
6 \pgfkeys{
7   /catpuccinPalette/.cd,

```

Define the package option keys

```

8   Latte/.style={style=Latte},
9   latte/.style={style=Latte},
10  Frappe/.style={style=Frapple},
11  frappe/.style={style=Frapple},
12  Macchiato/.style={style=Macchiato},
13  macchiato/.style={style=Macchiato},
14  Mocha/.style={style=Mocha},
15  mocha/.style={style=Mocha},
16  style/.is choice,
17  style/.value required,
18  style/Latte/.code = {\def\catpuccinpalette@style{Latte}},
19  style/latte/.style = {style=Latte},
20  style/Frappe/.code = {\def\catpuccinpalette@style{Frapple}},
21  style/frappe/.style = {style=Frapple},
22  style/Macchiato/.code = {\def\catpuccinpalette@style{Macchiato}},
23  style/macchiato/.style = {style=Macchiato},
24  style/Mocha/.code = {\def\catpuccinpalette@style{Mocha}},
25  style/mocha/.style = {style=Mocha},
26  textcolor/.is if = catpuccinpalette@textcolor,
27  textcolor/.default = true,

```

```

28 pagecolor/.is if = catppuccinpalette@pagecolor,
29 pagecolor/.default = true,
30 styleAll/.style = {pagecolor,textcolor},
Set initial values for all options
31 textcolor = false,
32 pagecolor = false,
33 style = Latte,
34 }
35 \ProcessPgfoptions{catppuccinPalette}

Define the Latte colorset
36 \preparecolorset{RGB/HTML}{CatLatte}{-}{%
37 Rosewater,220,138,120/DC8A78;%
38 Flamingo,221,120,120/DD7878;%
39 Pink,234,118,203/EA76CB;%
40 Mauve,136,57,239/8839EF;%
41 Red,210,15,57/D20F39;%
42 Maroon,230,69,83/E64553;%
43 Peach,254,100,11/FE640B;%
44 Yellow,223,142,29/DF8E1D;%
45 Green,64,160,43/40A02B;%
46 Teal,23,146,153/179299;%
47 Sky,4,165,229/04A5E5;%
48 Sapphire,32,159,181/209FB5;%
49 Blue,30,102,245/1E66F5;%
50 Lavender,114,135,253/7287FD;%
51 Text,76,79,105/4C4F69;%
52 Subtext1,92,95,119/5C5F77;%
53 Subtext0,108,111,133/6C6F85;%
54 Overlay2,124,127,147/7C7F93;%
55 Overlay1,140,143,161/8C8FA1;%
56 Overlay0,156,160,176/9CA0B0;%
57 Surface2,172,176,190/ACB0BE;%
58 Surface1,188,192,204/BCC0CC;%
59 Surface0,204,208,218/CCD0DA;%
60 Base,239,241,245/FFF1F5;%
61 Mantle,230,233,239/E6E9EF;%
62 Crust,220,224,232/DCE0E8%
63 }
64 \colorlet{CatLatteBackground}{CatLatteBase}
65 \colorlet{CatLatteLink}{CatLatteBlue}
66 \colorlet{CatLatteSuccess}{CatLatteGreen}
67 \colorlet{CatLatteWarning}{CatLatteYellow}
68 \colorlet{CatLatteError}{CatLatteRed}
69
70 \preparecolorset{RGB/HTML}{CtpLatte}{-}{%
71 Rosewater,220,138,120/DC8A78;%
72 Flamingo,221,120,120/DD7878;%
73 Pink,234,118,203/EA76CB;%
74 Mauve,136,57,239/8839EF;%
75 Red,210,15,57/D20F39;%
76 Maroon,230,69,83/E64553;%
77 Peach,254,100,11/FE640B;%
78 Yellow,223,142,29/DF8E1D;%

```

```

79 Green,64,160,43/40A02B;%
80 Teal,23,146,153/179299;%
81 Sky,4,165,229/04A5E5;%
82 Sapphire,32,159,181/209FB5;%
83 Blue,30,102,245/1E66F5;%
84 Lavender,114,135,253/7287FD;%
85 Text,76,79,105/4C4F69;%
86 Subtext1,92,95,119/5C5F77;%
87 Subtext0,108,111,133/6C6F85;%
88 Overlay2,124,127,147/7C7F93;%
89 Overlay1,140,143,161/8C8FA1;%
90 Overlay0,156,160,176/9CA0B0;%
91 Surface2,172,176,190/ACB0BE;%
92 Surface1,188,192,204/BCC0CC;%
93 Surface0,204,208,218/CCD0DA;%
94 Base,239,241,245/EFF1F5;%
95 Mantle,230,233,239/E6E9EF;%
96 Crust,220,224,232/DCE0E8%
97 }

```

Define colors according to the catppuccin style guide

```

98 \colorlet{CtpLatteBackground}{CtpLatteBase}
99 \colorlet{CtpLatteLink}{CtpLatteBlue}
100 \colorlet{CtpLatteSuccess}{CtpLatteGreen}
101 \colorlet{CtpLatteWarning}{CtpLatteYellow}
102 \colorlet{CtpLatteError}{CtpLatteRed}

```

Define the *Frappe* colorset

```

103 \preparecolorset{RGB/HTML}{CatFrappe}{-}{%
104 Rosewater,242,213,207/F2D5CF;%
105 Flamingo,238,190,190/EEBEBE;%
106 Pink,244,184,228/F4B8E4;%
107 Mauve,202,158,230/CA9EE6;%
108 Red,231,130,132/E78284;%
109 Maroon,234,153,156/EA999C;%
110 Peach,239,159,118/EF9F76;%
111 Yellow,229,200,144/E5C890;%
112 Green,166,209,137/A6D189;%
113 Teal,129,200,190/81C8BE;%
114 Sky,153,209,219/99D1DB;%
115 Sapphire,133,193,220/85C1DC;%
116 Blue,140,170,238/8CAAEE;%
117 Lavender,186,187,241/BABBF1;%
118 Text,198,208,245/C6D0F5;%
119 Subtext1,181,191,226/B5BFE2;%
120 Subtext0,165,173,206/A5ADCE;%
121 Overlay2,148,156,187/949CBB;%
122 Overlay1,131,139,167/838BA7;%
123 Overlay0,115,121,148/737994;%
124 Surface2,98,104,128/626880;%
125 Surface1,81,87,109/51576D;%
126 Surface0,65,69,89/414559;%
127 Base,48,52,70/303446;%
128 Mantle,41,44,60/292C3C;%
129 Crust,35,38,52/232634%

```

```

130 }
131 \colorlet{CatFrappeBackground}{CatFrappeBase}
132 \colorlet{CatFrappeLink}{CatFrappeBlue}
133 \colorlet{CatFrappeSuccess}{CatFrappeGreen}
134 \colorlet{CatFrappeWarning}{CatFrappeYellow}
135 \colorlet{CatFrappeError}{CatFrappeRed}
136
137 \preparecolorset{RGB/HTML}{CtpFrappe}{}{%
138   Rosewater,242,213,207/F2D5CF;%
139   Flamingo,238,190,190/EEEBE6;%
140   Pink,244,184,228/F4B8E4;%
141   Mauve,202,158,230/CA9EE6;%
142   Red,231,130,132/E78284;%
143   Maroon,234,153,156/EA999C;%
144   Peach,239,159,118/EF9F76;%
145   Yellow,229,200,144/E5C890;%
146   Green,166,209,137/A6D189;%
147   Teal,129,200,190/81C8BE;%
148   Sky,153,209,219/99D1DB;%
149   Sapphire,133,193,220/85C1DC;%
150   Blue,140,170,238/8CAAEE;%
151   Lavender,186,187,241/BABBF1;%
152   Text,198,208,245/C6D0F5;%
153   Subtext1,181,191,226/B5BFE2;%
154   Subtext0,165,173,206/A5ADCE;%
155   Overlay2,148,156,187/949CBB;%
156   Overlay1,131,139,167/838BA7;%
157   Overlay0,115,121,148/737994;%
158   Surface2,98,104,128/626880;%
159   Surface1,81,87,109/51576D;%
160   Surface0,65,69,89/414559;%
161   Base,48,52,70/303446;%
162   Mantle,41,44,60/292C3C;%
163   Crust,35,38,52/232634%
164 }

```

Define colors according to the catppuccin style guide

```

165 \colorlet{CtpFrappeBackground}{CtpFrappeBase}
166 \colorlet{CtpFrappeLink}{CtpFrappeBlue}
167 \colorlet{CtpFrappeSuccess}{CtpFrappeGreen}
168 \colorlet{CtpFrappeWarning}{CtpFrappeYellow}
169 \colorlet{CtpFrappeError}{CtpFrappeRed}

```

Define the *Macchiato* colorset

```

170 \preparecolorset{RGB/HTML}{CatMacchiato}{}{%
171   Rosewater,244,219,214/F4DBD6;%
172   Flamingo,240,198,198/FOC6C6;%
173   Pink,245,189,230/F5BDE6;%
174   Mauve,198,160,246/C6A0F6;%
175   Red,237,135,150/ED8796;%
176   Maroon,238,153,160/EE99A0;%
177   Peach,245,169,127/F5A97F;%
178   Yellow,238,212,159/EED49F;%
179   Green,166,218,149/A6DA95;%
180   Teal,139,213,202/8BD5CA;%

```

```

181 Sky,145,215,227/91D7E3;%
182 Sapphire,125,196,228/7DC4E4;%
183 Blue,138,173,244/8AADF4;%
184 Lavender,183,189,248/B7BDF8;%
185 Text,202,211,245/CAD3F5;%
186 Subtext1,184,192,224/B8C0E0;%
187 Subtext0,165,173,203/A5ADCB;%
188 Overlay2,147,154,183/939AB7;%
189 Overlay1,128,135,162/8087A2;%
190 Overlay0,110,115,141/6E738D;%
191 Surface2,91,96,120/5B6078;%
192 Surface1,73,77,100/494D64;%
193 Surface0,54,58,79/363A4F;%
194 Base,36,39,58/24273A;%
195 Mantle,30,32,48/1E2030;%
196 Crust,24,25,38/181926%
197 }
198 \colorlet{CatMacchiatoBackground}{CatMacchiatoBase}
199 \colorlet{CatMacchiatoLink}{CatMacchiatoBlue}
200 \colorlet{CatMacchiatoSuccess}{CatMacchiatoGreen}
201 \colorlet{CatMacchiatoWarning}{CatMacchiatoYellow}
202 \colorlet{CatMacchiatoError}{CatMacchiatoRed}
203
204 \preparecolorset{RGB/HTML}{CtpMacchiato}{-}{%
205 Rosewater,244,219,214/F4DBD6;%
206 Flamingo,240,198,198/FOC6C6;%
207 Pink,245,189,230/F5BDE6;%
208 Mauve,198,160,246/C6A0F6;%
209 Red,237,135,150/ED8796;%
210 Maroon,238,153,160/EE99A0;%
211 Peach,245,169,127/F5A97F;%
212 Yellow,238,212,159/EED49F;%
213 Green,166,218,149/A6DA95;%
214 Teal,139,213,202/8BD5CA;%
215 Sky,145,215,227/91D7E3;%
216 Sapphire,125,196,228/7DC4E4;%
217 Blue,138,173,244/8AADF4;%
218 Lavender,183,189,248/B7BDF8;%
219 Text,202,211,245/CAD3F5;%
220 Subtext1,184,192,224/B8C0E0;%
221 Subtext0,165,173,203/A5ADCB;%
222 Overlay2,147,154,183/939AB7;%
223 Overlay1,128,135,162/8087A2;%
224 Overlay0,110,115,141/6E738D;%
225 Surface2,91,96,120/5B6078;%
226 Surface1,73,77,100/494D64;%
227 Surface0,54,58,79/363A4F;%
228 Base,36,39,58/24273A;%
229 Mantle,30,32,48/1E2030;%
230 Crust,24,25,38/181926%
231 }
Define colors according to the catppuccin style guide
232 \colorlet{CtpMacchiatoBackground}{CtpMacchiatoBase}
233 \colorlet{CtpMacchiatoLink}{CtpMacchiatoBlue}

```



```

234 \colorlet{CtpMacchiatoSuccess}{CtpMacchiatoGreen}
235 \colorlet{CtpMacchiatoWarning}{CtpMacchiatoYellow}
236 \colorlet{CtpMacchiatoError}{CtpMacchiatoRed}

Define the Mocha colorset
237 \preparecolorset{RGB/HTML}{CatMocha}{%
238 Rosewater,245,224,220/F5E0DC;%
239 Flamingo,242,205,205/F2CDCD;%
240 Pink,245,194,231/F5C2E7;%
241 Mauve,203,166,247/CBA6F7;%
242 Red,243,139,168/F38BA8;%
243 Maroon,235,160,172/EBA0AC;%
244 Peach,250,179,135/FAB387;%
245 Yellow,249,226,175/F9E2AF;%
246 Green,166,227,161/A6E3A1;%
247 Teal,148,226,213/94E2D5;%
248 Sky,137,220,235/89DCEB;%
249 Sapphire,116,199,236/74C7EC;%
250 Blue,137,180,250/89B4FA;%
251 Lavender,180,190,254/B4BEFE;%
252 Text,205,214,244/CDD6F4;%
253 Subtext1,186,194,222/BAC2DE;%
254 Subtext0,166,173,200/A6ADC8;%
255 Overlay2,147,153,178/9399B2;%
256 Overlay1,127,132,156/7F849C;%
257 Overlay0,108,112,134/6C7086;%
258 Surface2,88,91,112/585B70;%
259 Surface1,69,71,90/45475A;%
260 Surface0,49,50,68/313244;%
261 Base,30,30,46/1E1E2E;%
262 Mantle,24,24,37/181825;%
263 Crust,17,17,27/11111B%
264 }
265 \colorlet{CatMochaBackground}{CatMochaBase}
266 \colorlet{CatMochaLink}{CatMochaBlue}
267 \colorlet{CatMochaSuccess}{CatMochaGreen}
268 \colorlet{CatMochaWarning}{CatMochaYellow}
269 \colorlet{CatMochaError}{CatMochaRed}

270
271 \preparecolorset{RGB/HTML}{CtpMocha}{%
272 Rosewater,245,224,220/F5E0DC;%
273 Flamingo,242,205,205/F2CDCD;%
274 Pink,245,194,231/F5C2E7;%
275 Mauve,203,166,247/CBA6F7;%
276 Red,243,139,168/F38BA8;%
277 Maroon,235,160,172/EBA0AC;%
278 Peach,250,179,135/FAB387;%
279 Yellow,249,226,175/F9E2AF;%
280 Green,166,227,161/A6E3A1;%
281 Teal,148,226,213/94E2D5;%
282 Sky,137,220,235/89DCEB;%
283 Sapphire,116,199,236/74C7EC;%
284 Blue,137,180,250/89B4FA;%
285 Lavender,180,190,254/B4BEFE;%
286 Text,205,214,244/CDD6F4;%

```

```

287 Subtext1,186,194,222/BAC2DE;%
288 Subtext0,166,173,200/A6ADC8;%
289 Overlay2,147,153,178/9399B2;%
290 Overlay1,127,132,156/7F849C;%
291 Overlay0,108,112,134/6C7086;%
292 Surface2,88,91,112/585B70;%
293 Surface1,69,71,90/45475A;%
294 Surface0,49,50,68/313244;%
295 Base,30,30,46/1E1E2E;%
296 Mantle,24,24,37/181825;%
297 Crust,17,17,27/11111B%
298 }

```

Define colors according to the catppuccin style guide

```

299 \colorlet{CtpMochaBackground}{CtpMochaBase}
300 \colorlet{CtpMochaLink}{CtpMochaBlue}
301 \colorlet{CtpMochaSuccess}{CtpMochaGreen}
302 \colorlet{CtpMochaWarning}{CtpMochaYellow}
303 \colorlet{CtpMochaError}{CtpMochaRed}

```

Define shortcuts for active style (legacy part)

```

304 \colorlet{CatRosewater}{Ctp\catppuccinpalette@style Rosewater}
305 \colorlet{CatFlamingo}{Ctp\catppuccinpalette@style Flamingo}
306 \colorlet{CatPink}{Ctp\catppuccinpalette@style Pink}
307 \colorlet{CatMauve}{Ctp\catppuccinpalette@style Mauve}
308 \colorlet{CatRed}{Ctp\catppuccinpalette@style Red}
309 \colorlet{CatMaroon}{Ctp\catppuccinpalette@style Maroon}
310 \colorlet{CatPeach}{Ctp\catppuccinpalette@style Peach}
311 \colorlet{CatYellow}{Ctp\catppuccinpalette@style Yellow}
312 \colorlet{CatGreen}{Ctp\catppuccinpalette@style Green}
313 \colorlet{CatTeal}{Ctp\catppuccinpalette@style Teal}
314 \colorlet{CatSky}{Ctp\catppuccinpalette@style Sky}
315 \colorlet{CatSapphire}{Ctp\catppuccinpalette@style Sapphire}
316 \colorlet{CatBlue}{Ctp\catppuccinpalette@style Blue}
317 \colorlet{CatLavender}{Ctp\catppuccinpalette@style Lavender}
318 \colorlet{CatText}{Ctp\catppuccinpalette@style Text}
319 \colorlet{CatSubtext1}{Ctp\catppuccinpalette@style Subtext1}
320 \colorlet{CatSubtext0}{Ctp\catppuccinpalette@style Subtext0}
321 \colorlet{CatOverlay2}{Ctp\catppuccinpalette@style Overlay2}
322 \colorlet{CatOverlay1}{Ctp\catppuccinpalette@style Overlay1}
323 \colorlet{CatOverlay0}{Ctp\catppuccinpalette@style Overlay0}
324 \colorlet{CatSurface2}{Ctp\catppuccinpalette@style Surface2}
325 \colorlet{CatSurface1}{Ctp\catppuccinpalette@style Surface1}
326 \colorlet{CatSurface0}{Ctp\catppuccinpalette@style Surface0}
327 \colorlet{CatBase}{Ctp\catppuccinpalette@style Base}
328 \colorlet{CatMantle}{Ctp\catppuccinpalette@style Mantle}
329 \colorlet{CatCrust}{Ctp\catppuccinpalette@style Crust}
330 \colorlet{CatBackground}{Ctp\catppuccinpalette@style Base}
331 \colorlet{CatLink}{Ctp\catppuccinpalette@style Blue}
332 \colorlet{CatSuccess}{Ctp\catppuccinpalette@style Green}
333 \colorlet{CatWarning}{Ctp\catppuccinpalette@style Yellow}
334 \colorlet{CatError}{Ctp\catppuccinpalette@style Red}
335

```

New command which parses the same options like the package. Can be used to e.g. reset/reinit the selected style.

```

336 \NewDocumentCommand\CtpReinit{0{}}{%
337   \pgfkeys{%
338     /catppuccinPalette/.cd,%
339     #1%
340   }%

Define shortcuts for active style
341 \colorlet{CtpRosewater}{Ctp\catppuccinpalette@style Rosewater}%
342 \colorlet{CtpFlamingo}{Ctp\catppuccinpalette@style Flamingo}%
343 \colorlet{CtpPink}{Ctp\catppuccinpalette@style Pink}%
344 \colorlet{CtpMauve}{Ctp\catppuccinpalette@style Mauve}%
345 \colorlet{CtpRed}{Ctp\catppuccinpalette@style Red}%
346 \colorlet{CtpMaroon}{Ctp\catppuccinpalette@style Maroon}%
347 \colorlet{CtpPeach}{Ctp\catppuccinpalette@style Peach}%
348 \colorlet{CtpYellow}{Ctp\catppuccinpalette@style Yellow}%
349 \colorlet{CtpGreen}{Ctp\catppuccinpalette@style Green}%
350 \colorlet{CtpTeal}{Ctp\catppuccinpalette@style Teal}%
351 \colorlet{CtpSky}{Ctp\catppuccinpalette@style Sky}%
352 \colorlet{CtpSapphire}{Ctp\catppuccinpalette@style Sapphire}%
353 \colorlet{CtpBlue}{Ctp\catppuccinpalette@style Blue}%
354 \colorlet{CtpLavender}{Ctp\catppuccinpalette@style Lavender}%
355 \colorlet{CtpText}{Ctp\catppuccinpalette@style Text}%
356 \colorlet{CtpSubtext1}{Ctp\catppuccinpalette@style Subtext1}%
357 \colorlet{CtpSubtext0}{Ctp\catppuccinpalette@style Subtext0}%
358 \colorlet{CtpOverlay2}{Ctp\catppuccinpalette@style Overlay2}%
359 \colorlet{CtpOverlay1}{Ctp\catppuccinpalette@style Overlay1}%
360 \colorlet{CtpOverlay0}{Ctp\catppuccinpalette@style Overlay0}%
361 \colorlet{CtpSurface2}{Ctp\catppuccinpalette@style Surface2}%
362 \colorlet{CtpSurface1}{Ctp\catppuccinpalette@style Surface1}%
363 \colorlet{CtpSurface0}{Ctp\catppuccinpalette@style Surface0}%
364 \colorlet{CtpBase}{Ctp\catppuccinpalette@style Base}%
365 \colorlet{CtpMantle}{Ctp\catppuccinpalette@style Mantle}%
366 \colorlet{CtpCrust}{Ctp\catppuccinpalette@style Crust}%
367 \colorlet{CtpBackground}{Ctp\catppuccinpalette@style Base}%
368 \colorlet{CtpLink}{Ctp\catppuccinpalette@style Blue}%
369 \colorlet{CtpSuccess}{Ctp\catppuccinpalette@style Green}%
370 \colorlet{CtpWarning}{Ctp\catppuccinpalette@style Yellow}%
371 \colorlet{CtpError}{Ctp\catppuccinpalette@style Red}%

Set pagecolor according to the style guide if the user wants this
372 \ifcatppuccinpalette@pagecolor%
373   \pagecolor{CtpBackground}%
374 \fi%

Set textcolor according to the style guide if the user wants this
375 \ifcatppuccinpalette@textcolor%
376   \color{CtpText}%
377 \fi%

378 }
379 \CtpReinit[]

```

## Change History

v0.0.1		v1.0.1	
General: Converted to DTX file . .	<b>1</b>	General: Make fit for CTAN . . . . .	<b>1</b>
v1.0.0		v1.0.2	
General: First full release . . . . .	<b>1</b>	General: Fix colors in documentation . . . . .	<b>1</b>

## Index

Numbers written in *italic* refer to the page where the corresponding entry is described; numbers underlined refer to the code line of the definition; numbers in *roman* refer to the code lines where the entry is used.

<b>C</b>	<b>326, 327, 328,</b>	<b>365, 366, 367,</b>
	<b>329, 330, 331,</b>	<b>368, 369, 370, 371</b>
<code>\catppuccinpalette@style</code>	<b>332, 333, 334,</b>	<code>\CtpReinit</code> . <b>2, 336, 379</b>
..... <b>18,</b>	<b>341, 342, 343,</b>	
<b>20, 22, 24, 304,</b>	<b>344, 345, 346,</b>	<b>I</b>
<b>305, 306, 307,</b>	<b>347, 348, 349,</b>	<code>\ifcatppuccinpalette@pagecolor</code>
<b>308, 309, 310,</b>	<b>350, 351, 352,</b>	..... <b>4, 372</b>
<b>311, 312, 313,</b>	<b>353, 354, 355,</b>	<code>\ifcatppuccinpalette@textcolor</code>
<b>314, 315, 316,</b>	<b>356, 357, 358,</b>	..... <b>5, 375</b>
<b>317, 318, 319,</b>	<b>359, 360, 361,</b>	<b>N</b>
<b>320, 321, 322,</b>	<b>362, 363, 364,</b>	<code>\NewDocumentCommand</code> <b>336</b>
<b>323, 324, 325,</b>		