

Credit Card Transaction Report

Week_Start_Date

All

Q4

Q3

Q2

Q1

Silver

Blue

Gold

Plati...

Med

Low

High

F

M

Revenue

55.3...

Trans Amount

44.5M

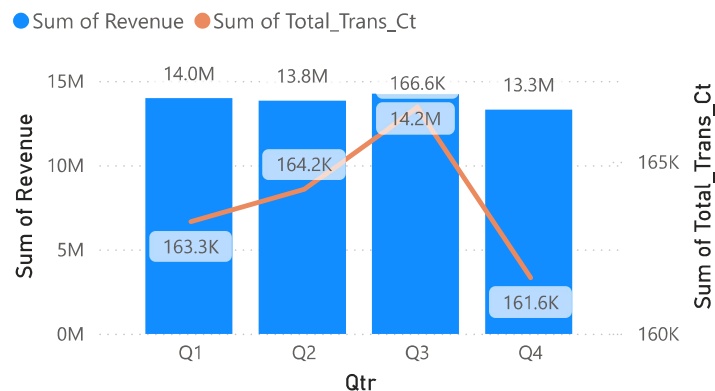
Trans Count

655....

Total Interest

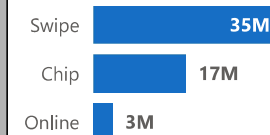
7.8M

QTR revenue and total trans count




Card_Category	Sum of Revenue	Sum of Total_Trans_Amt	Sum of Interest_Earned
Blue	46139398	36957875	64,95,887.74
Gold	2454072	2024078	3,73,784.16
Platinum	1135608	953314	1,61,629.05
Silver	5586332	4586746	8,12,081.28
Total	55315410	44522013	78,43,382.23

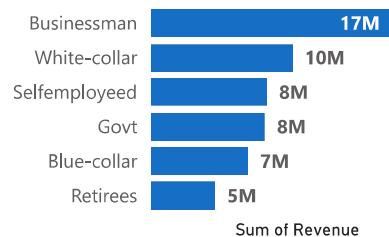
Revenue by Card type



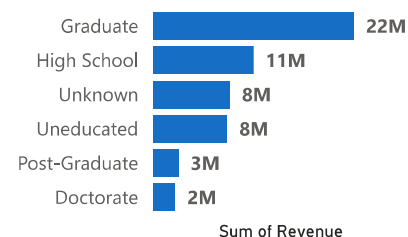
Revenue by Card type



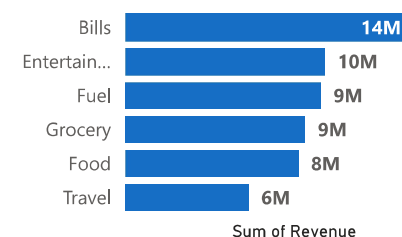
Revenue by Jobs



Revenue by Education level



Revenue by Expenditure type



Credit Card Customer Report

Q4

Q3

Q2

Q1

Week_Start_Date

All

Revenue

55.3...

Income

575.9...

CSS

3.2

Total Interest

7.8M

M

30M

F

25M

Swipe

Online

Chip

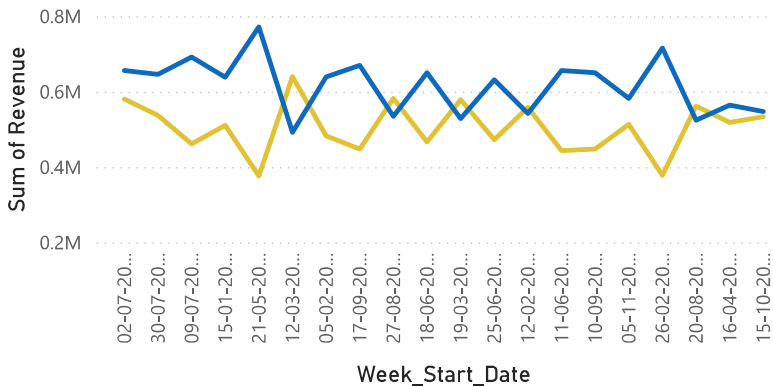
Silver

Blue

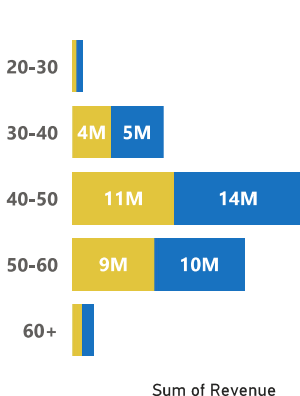
Gold

Plati...

Revenue by week

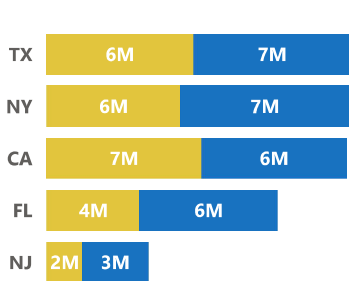


Revenue by Age-group

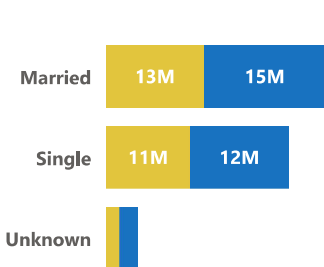


Customer_Job	Sum of Income	Sum of Revenue	Sum of Interest_Earned
Businessman	186959919	17387832	25,39,390.31
White-collar	103930055	10114656	14,41,073.93
Govt	88773989	8111701	11,60,016.37
Selfemployeed	75313288	8261758	11,19,741.81
Blue-collar	72262158	6904279	9,52,800.57
Retirees	48675030	4535184	6,30,359.24
Total	575914439	55315410	78,43,382.23

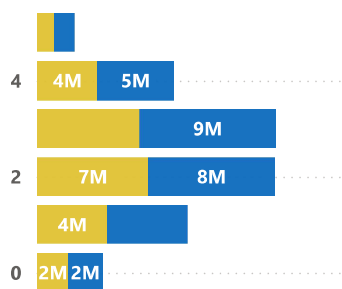
Top 5 states



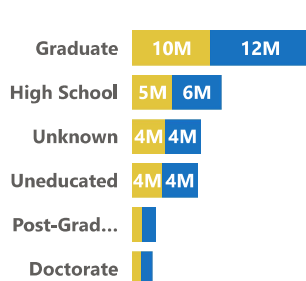
Revenue by Marital status



Revenue by Dependent



Revenue by Education



Revenue by Income group

