



PIZZA SALES REPORT

Jan/15 - Dec/15

pizza_category

All

01-01-2015

31-12-2015



HOME



BEST/WORST SELLERS

BUSIEST DAYS & TIME

Days

Orders are **highest** on weekends , **Friday/Saturday** evening

Monthly

There are **maximum** orders from month of **July** and **January**

SALE PERFORMANCE

CATEGORY

Classic Category contribute to **maximum sales & orders**

Size

Larger size pizza contribute to **maximum sales**



817.86K

Total_Revenue



38.31

Avg_Order_Value



49574

Total_Pizza_Sold



21K

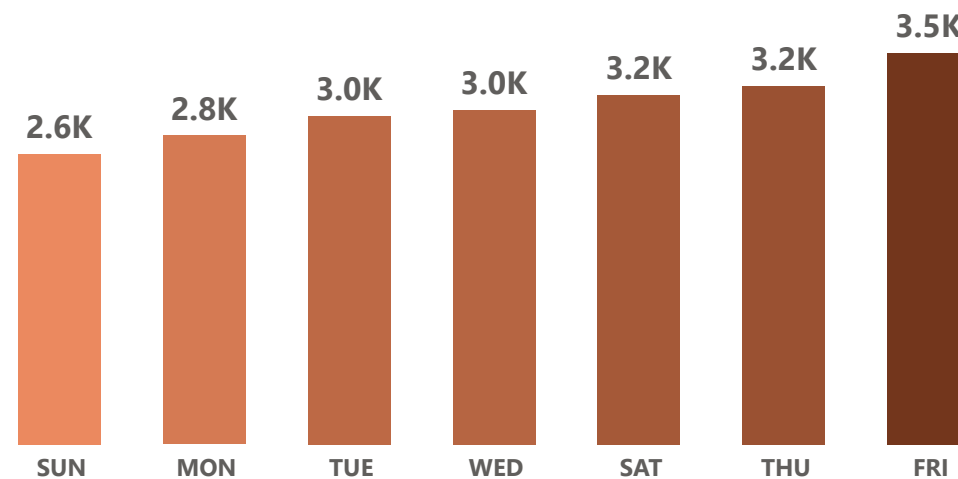
Total_Order



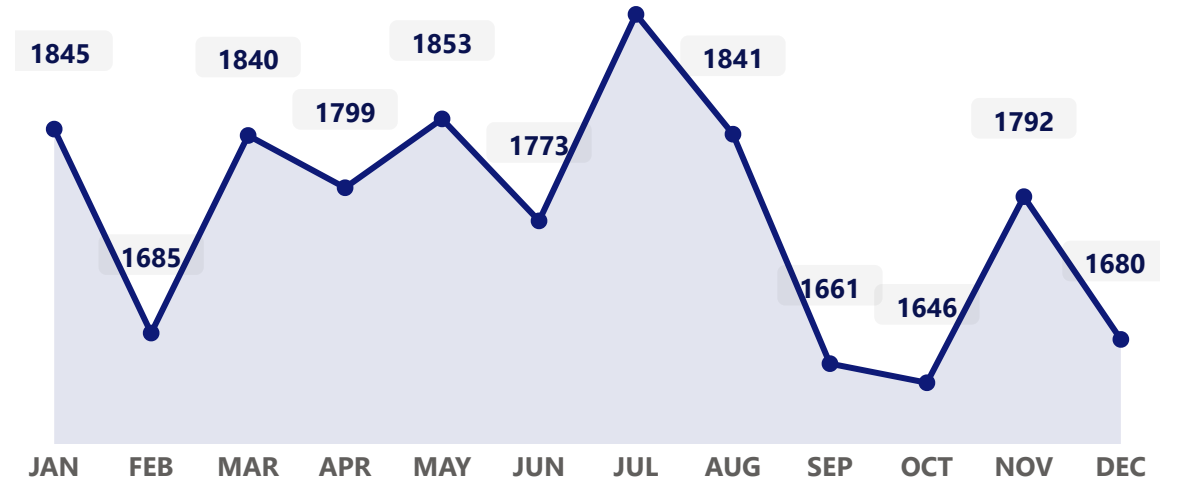
2.32

Average_Pizza_per_Order

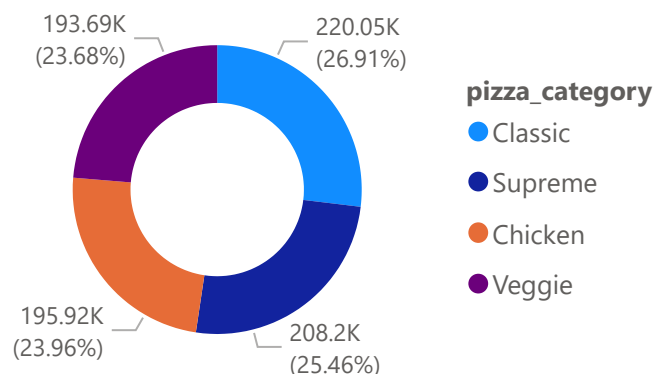
Daily Trend For Total Order



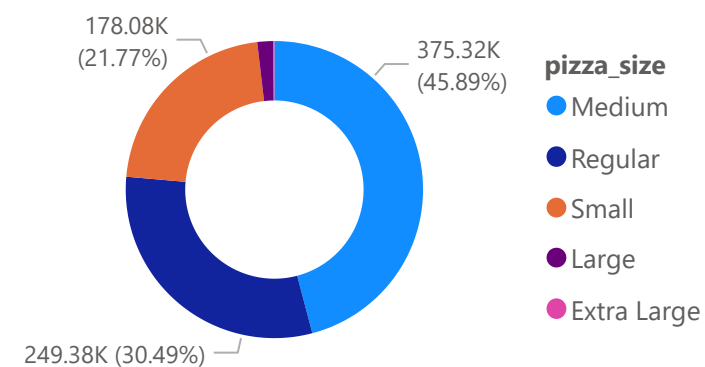
Monthly Trend for Total Order



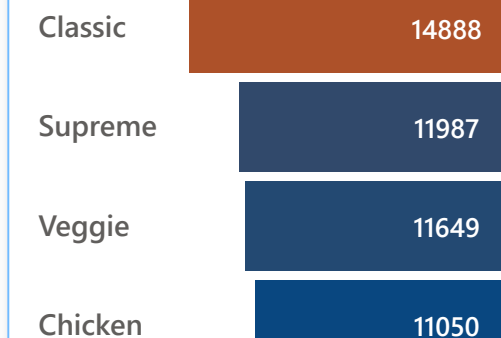
% Sale of pizza_category



% Sale of pizza size



Total Pizza Sold By Category





PIZZA SALES REPORT

Jan/15 - Dec/15

pizza_category

All

01-01-2015

31-12-2015



HOME



BEST/WORST SELLERS

BUSIEST DAYS & TIME

Days

Orders are **highest** on weekends , **Friday/Saturday** evening

Monthly

There are **maximum** orders from month of **July** and **January**

SALE PERFORMANCE

CATEGORY

Classic Category contribute to **maximum sales** & orders

Size

Larger size pizza contribute to **maximum sales**



817.86K

Total_Revenue



38.31

Avg_Order_Value



49574

Total_Pizza_Sold



21K


Total_Order



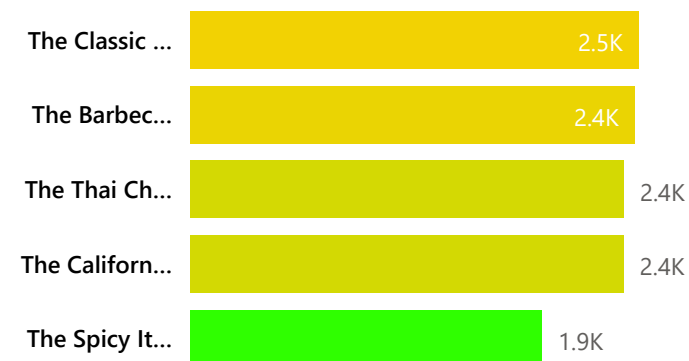
2.32

Average_Pizza_per_Order

TOP 5 PIZZAS BY REVENUE



TOP 5 PIZZAS BY QUANTITY



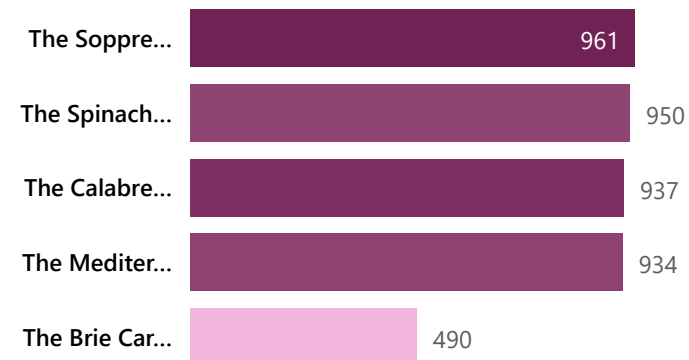
TOP 5 PIZZAS BY TOTAL ORDER



BOTTOM 5 PIZZAS BY REVENUE



BOTTOM 5 PIZZAS BY QUANTITY



BOTTOM 5 PIZZAS BY TOTAL ORDER

