

Credit Card Transaction Report

Trans_Amount
45M

Total Interest
7.84M

Trans_count
656K

Revenue
55M

Week_Start_Date
All

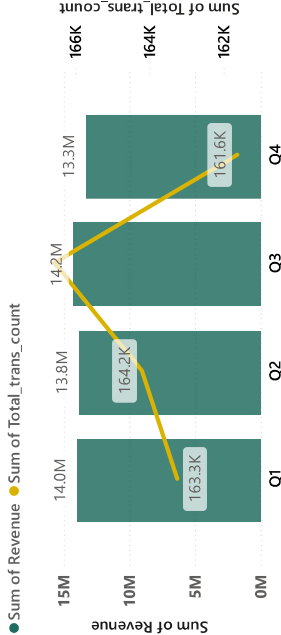
F M

med low high

Silver Blue Gold Platinum

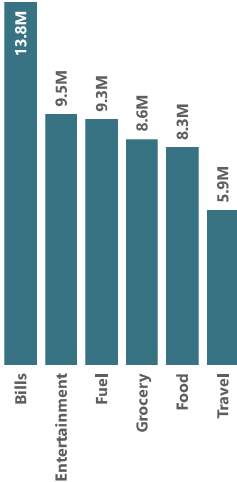
Q4 Q3 Q2 Q1

QTR Revenue and Total Trans count

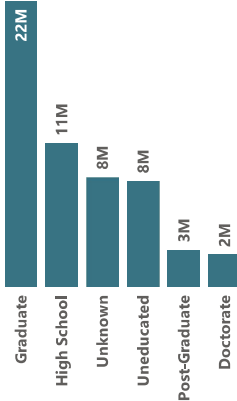


Card_Category	Sum of Revenue	Sum of Total_Trans_Amt	Sum of Interest_Earned
Blue	46139398	36957875	64,95,887.74
Gold	2454072	2024078	3,73,784.16
Platinum	1135608	953314	1,61,629.05
Silver	5586332	4586746	8,12,081.28
Total	55315410	44522013	78,43,382.23

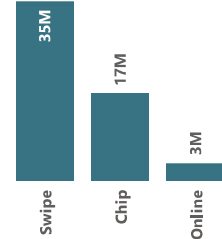
Revenue by Expenditure Type



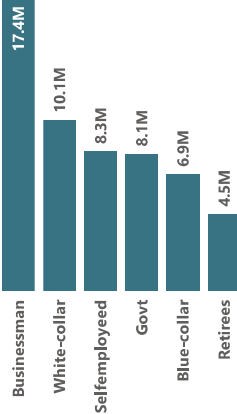
Revenue by Education Type



Revenue by Chip Type



Revenue by Job Type



Revenue by Card Type

