

Bikes shop sales



France



Germany



United Kingdom



United States

Product Category

All

Year

☐ 2015

☐ 2016

Month

☐ January

☐ February

☐ March

☐ April

☐ May

☐ June

☐ July

☐ August

☐ September

☐ October

☐ November

☐ December

22M

Sum of Revenue

20M

Total cost

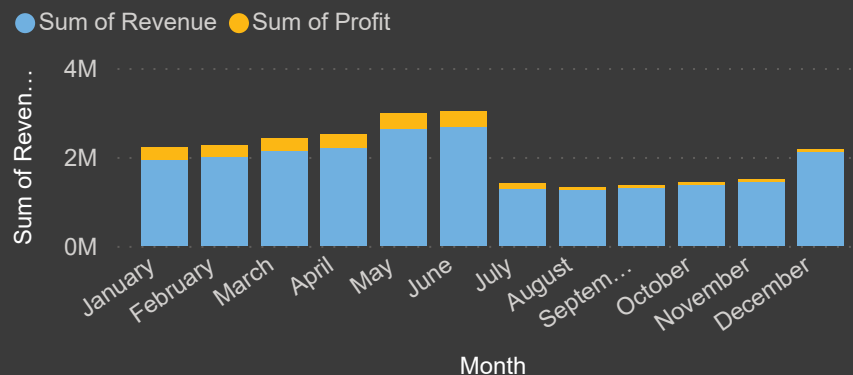
2.26M

Sum of Profit

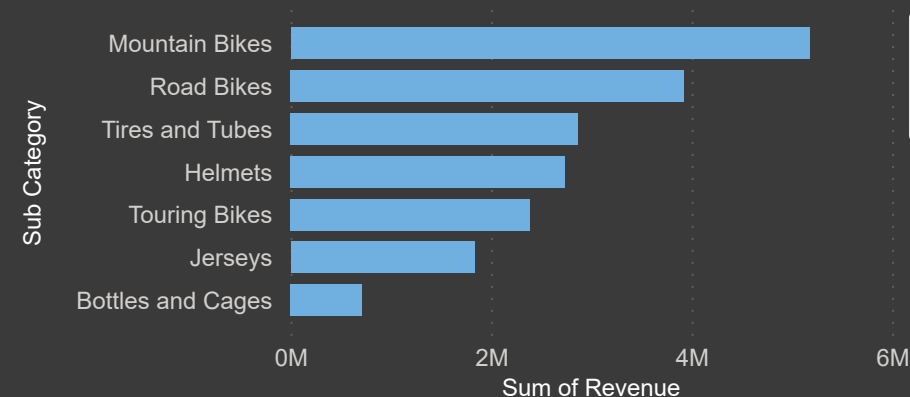
11%

Profit %

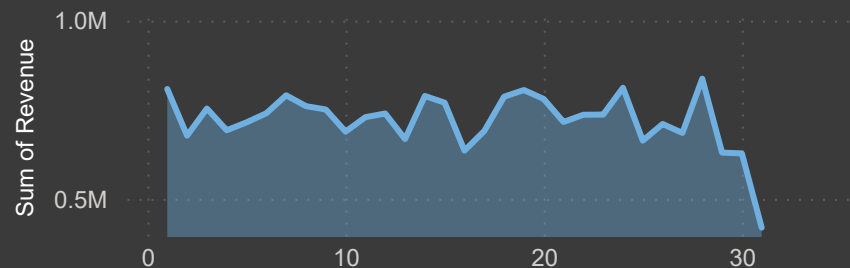
Sum of Revenue and Sum of Profit by Month



Sum of Revenue by Sub Category



Sum of Revenue by Day



Sum of Revenue by Country

