



FAÇA SUA PRÓPRIA HISTÓRIA

Prof. MSc. Adilson Lima

adilsonlima@umc.br



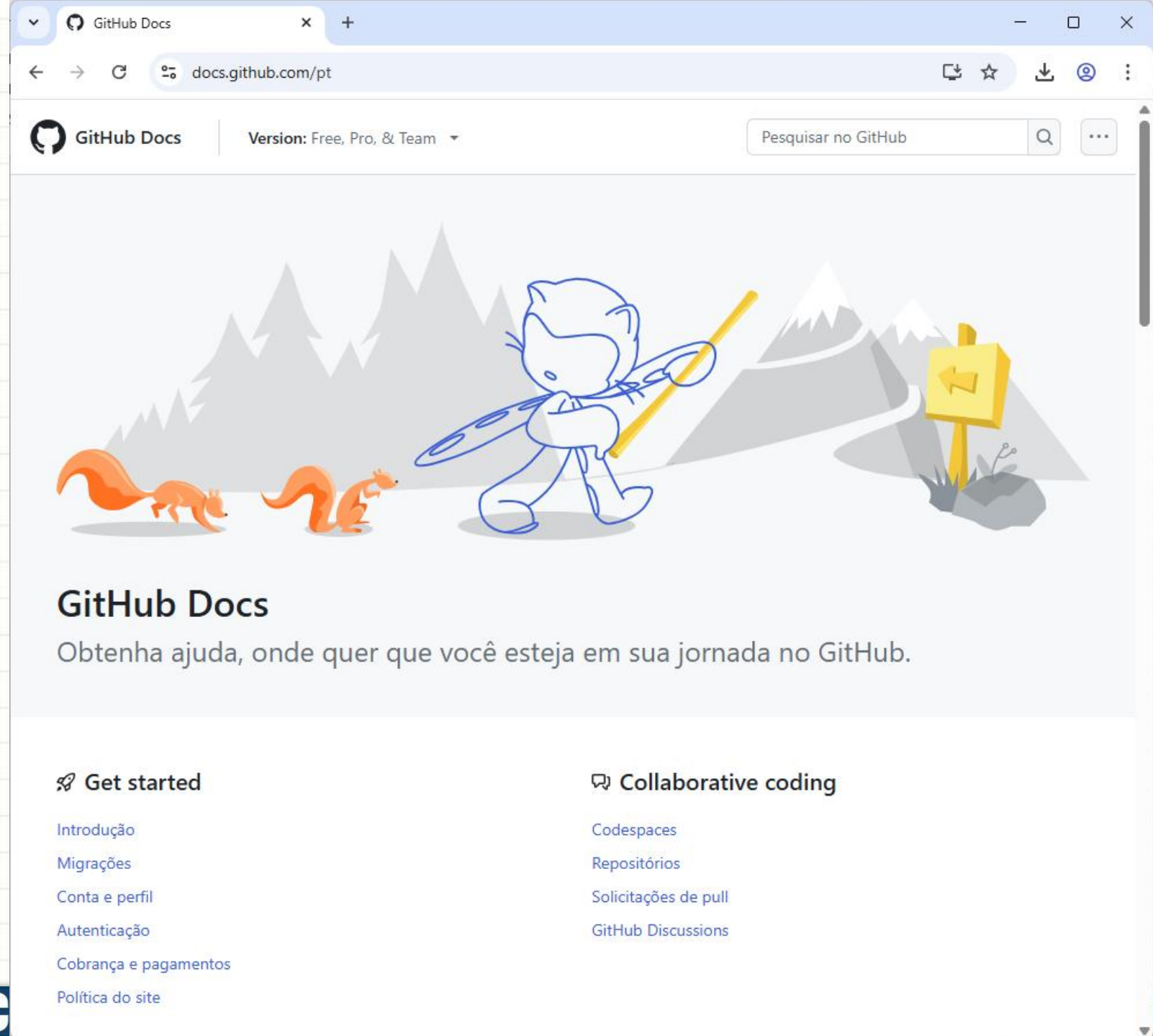
17310 ANÁLISE E IMPLEMENTAÇÃO DE SOFTWARE

 Aula 15:

1. GitHub – Repositório
2. Autenticação Web (login)

GitHub

<https://docs.github.com/pt>




The screenshot shows the GitHub Docs website in Portuguese. The browser address bar displays 'docs.github.com/pt'. The page header includes the GitHub logo, the text 'GitHub Docs', a version selector set to 'Free, Pro, & Team', and a search bar with the placeholder text 'Pesquisar no GitHub'. The main content area features a large illustration of the GitHub mascot, Octocat, holding a magnifying glass and a pencil, standing next to two orange squirrels and a yellow signpost with an arrow pointing left. Below the illustration, the text 'GitHub Docs' is displayed, followed by the tagline 'Obtenha ajuda, onde quer que você esteja em sua jornada no GitHub.' The page is divided into two columns of links. The left column, titled 'Get started', includes links for 'Introdução', 'Migrações', 'Conta e perfil', 'Autenticação', 'Cobrança e pagamentos', and 'Política do site'. The right column, titled 'Collaborative coding', includes links for 'Codespaces', 'Repositórios', 'Solicitações de pull', and 'GitHub Discussions'.

GitHub Docs

Version: Free, Pro, & Team

Pesquisar no GitHub



GitHub Docs

Obtenha ajuda, onde quer que você esteja em sua jornada no GitHub.

Get started

- Introdução
- Migrações
- Conta e perfil
- Autenticação
- Cobrança e pagamentos
- Política do site

Collaborative coding

- Codespaces
- Repositórios
- Solicitações de pull
- GitHub Discussions

GitHub Docs

Sign up to GitHub · GitHub

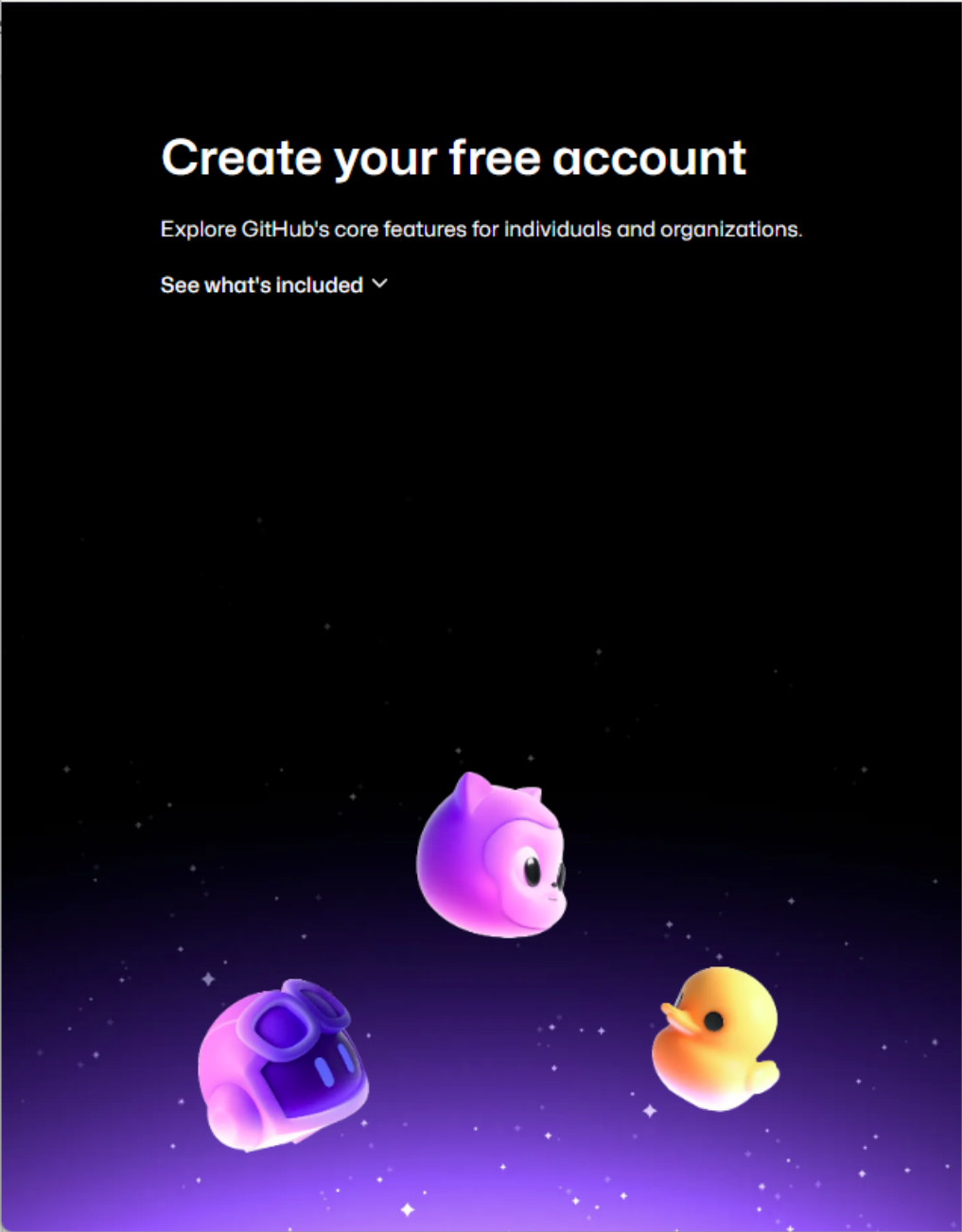
github.com/signup?ref_cta=Sign+up&ref_loc=docs+header&ref_page=docs

← → ↺ 📄 ⭐ ⬇️ ⚙️

Create your free account

Explore GitHub's core features for individuals and organizations.

See what's included ▾



Already have an account? [Sign in →](#)

Sign up to GitHub

Email*

Password*

Password should be at least 15 characters OR at least 8 characters including a number and a lowercase letter.

Username*

Username may only contain alphanumeric characters or single hyphens, and cannot begin or end with a hyphen.

Your Country/Region*

Brazil ▾

For compliance reasons, we're required to collect country information to send you occasional updates and announcements.

Email preferences

☐ Receive occasional product updates and announcements

[Continue >](#)

By creating an account, you agree to the [Terms of Service](#). For more information about GitHub's privacy practices, see the [GitHub Privacy Statement](#). We'll occasionally send you account-related emails.

GitHub Dashboard

github.com/dashboard

Dashboard

Type / to search

Create your first project

Ready to start building? Create a repository for a new idea or bring over an existing repository to keep contributing to it.

Create repositoryImport repository

Home

Ask Copilot

Create a profile README for meSuggest next steps for an issue

Learn with a tutorial project

Introduction to GitHub

Get started using GitHub in less than an hour.

Code with Copilot

Develop with AI-powered code suggestions using GitHub Copilot, Codespaces, and VS Code.

See more tutorial projects

Start writing code

Start a new repository for aulasumc083

A repository contains all of your project's files, revision history, and collaborator discussion.

Repository name *

name your new repository...

Public

Anyone on the internet can see this repository

Private

Introduce yourself with a profile README

Share information about yourself by creating a profile README, which appears at the top of your profile page.

aulasumc083 / README.md

Create

1 - Hi, I'm @aulasumc083

2 - I'm interested in ...

3 - I'm currently learning ...

4 - I'm looking to collaborate on ...

GitHub Copilot

Available for free

Up to 50 chats and 2,000 code completions per month, access to Claude 3.5 Sonnet, and more.

Open Copilot

Explore repositories

changesets / changesets

A way to manage your versioning and changelogs with a focus on monorepos

10kTypeScript

kubernetes / community

Kubernetes community content

12.4kJupyter Notebook

dromara / carbon

A simple, semantic and developer-friendly time package for golang

5kGo

Explore more →

27/05/2025

4

New repository

github.com/new

New repository

Q Type to search

Create a new repository

A repository contains all project files, including the revision history. Already have a project repository elsewhere?
[Import a repository.](#)

Required fields are marked with an asterisk (*).

Owner *

Repository name *

aulasumc083

/

projeto01

projeto01 is available.

Great repository names are short and memorable. Need inspiration? How about [turbo-enigma](#) ?

Description (optional)

Projeto exemplo

☒ Public

Anyone on the internet can see this repository. You choose who can commit.

☐ Private

You choose who can see and commit to this repository.

Initialize this repository with:

☐ Add a README file

This is where you can write a long description for your project. [Learn more about READMEs.](#)

Add .gitignore

.gitignore template: None

Choose which files not to track from a list of templates. [Learn more about ignoring files.](#)

Choose a license

License: None

A license tells others what they can and can't do with your code. [Learn more about licenses.](#)

You are creating a public repository in your personal account.

Create repository

27/05/20

5

aulasumc083/projeto01

github.com/aulasumc083/projeto01

aulasumc083 / projeto01

Q Type / to search

<> Code

Issues

Pull requests

Actions

Projects

Wiki

Security

Insights

Settings

projeto01


Public

Pin


Unwatch 1

Fork 0

Star 0



Set up GitHub Copilot
Use GitHub's AI pair programmer to autocomplete suggestions as you code.
[Get started with GitHub Copilot](#)



Add collaborators to this repository
Search for people using their GitHub username or email address.
[Invite collaborators](#)

Quick setup — if you've done this kind of thing before

[Set up in Desktop](#)

 or

[HTTPS](#)

[SSH](#)

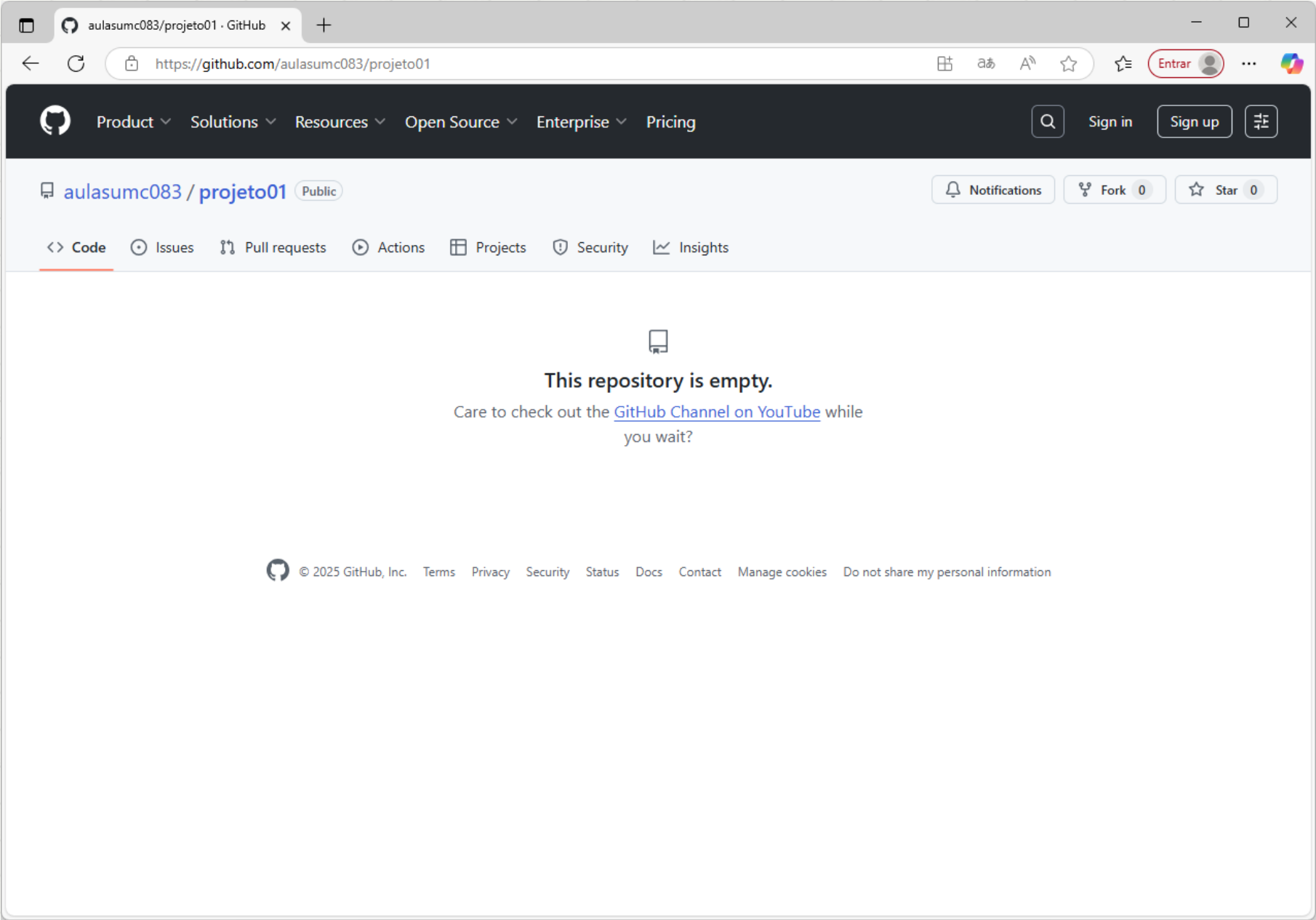
<https://github.com/aulasumc083/projeto01.git>

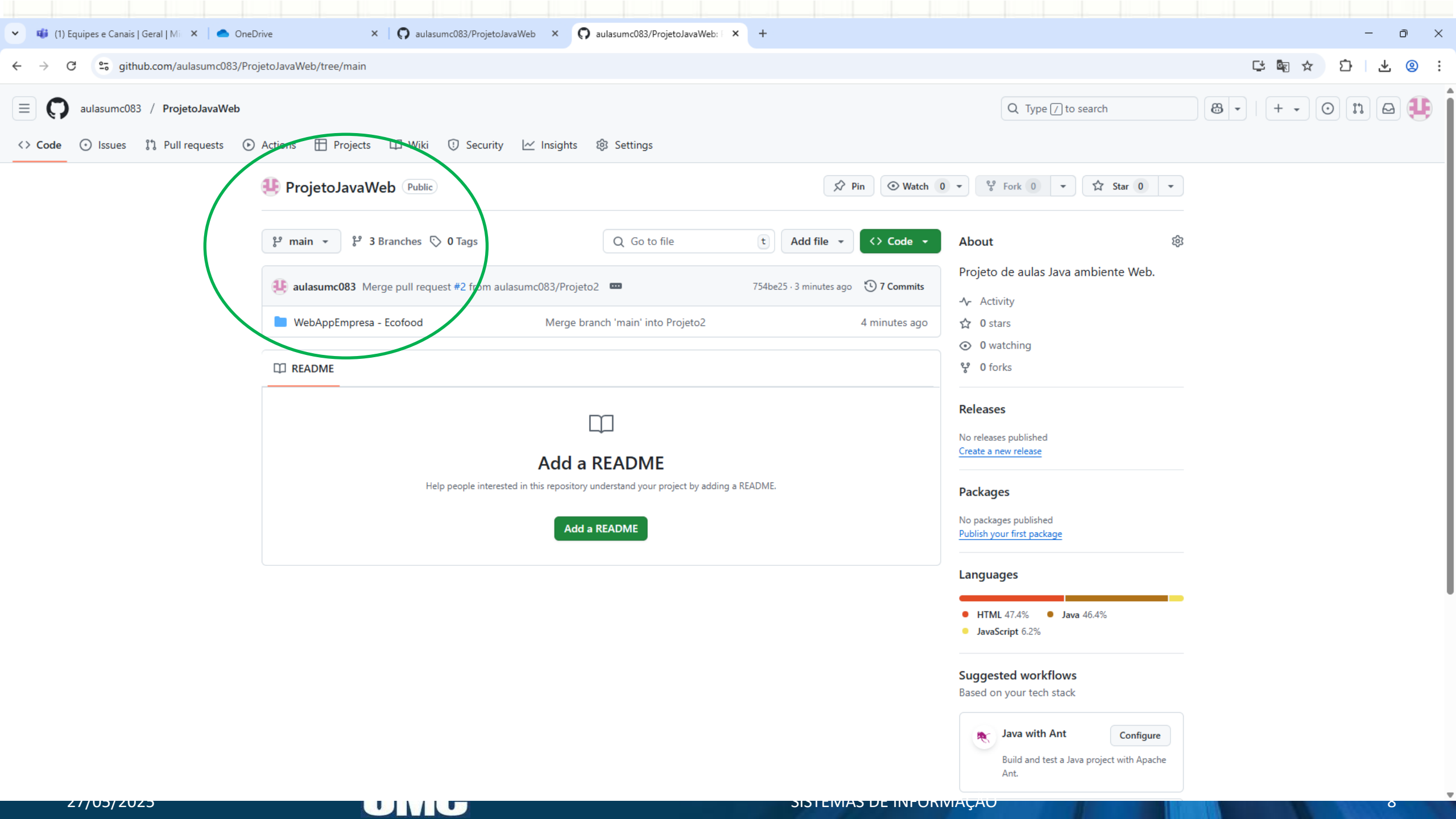
Get started by [creating a new file](#) or [uploading an existing file](#). We recommend every repository include a [README](#), [LICENSE](#), and [.gitignore](#).

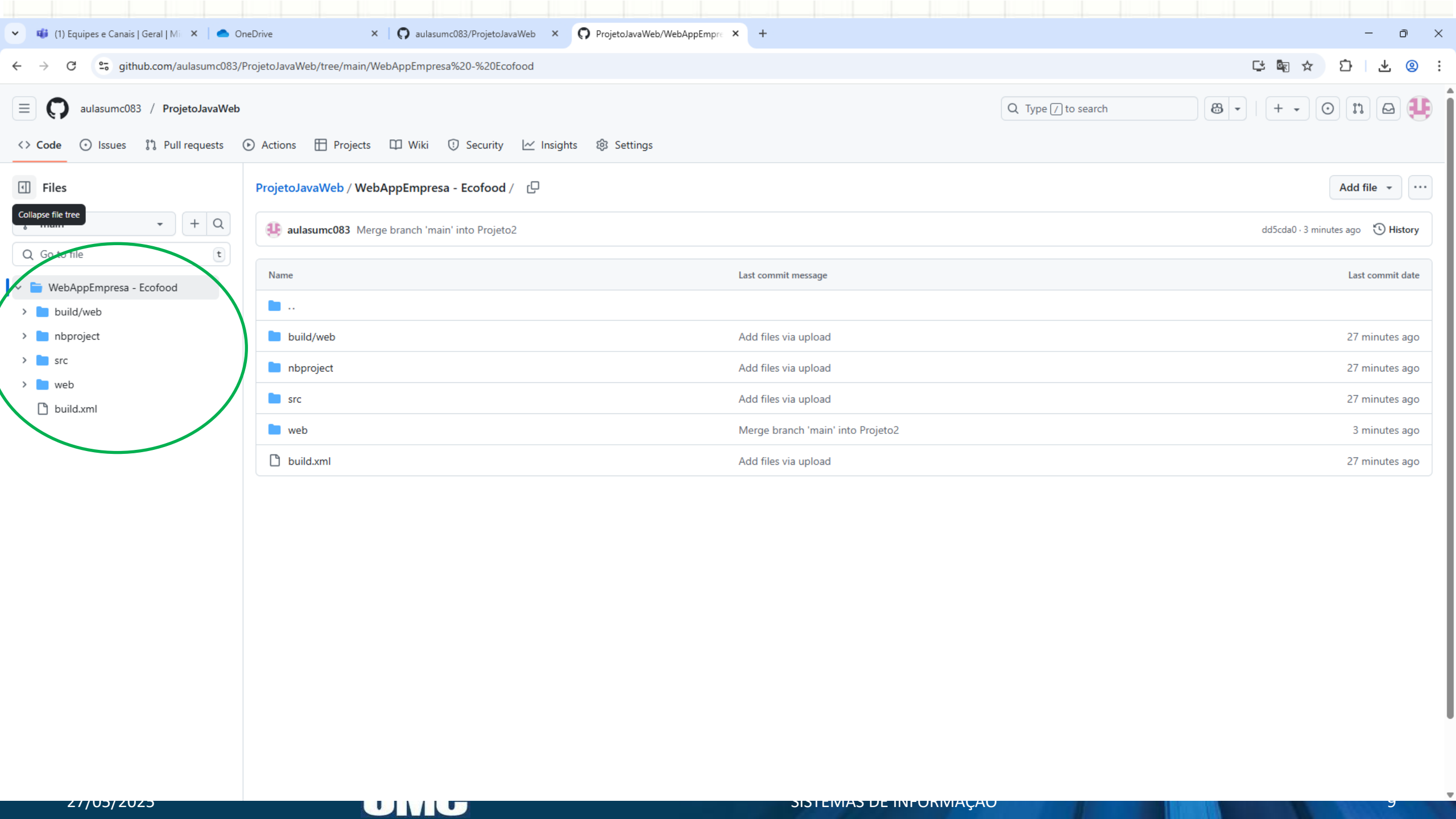
...or create a new repository on the command line

```
echo "# projeto01" >> README.md
git init
git add README.md
git commit -m "first commit"
git branch -M main
git remote add origin https://github.com/aulasumc083/projeto01.git
git push -u origin main
```

...or push an existing repository from the command line









Dúvidas?

Obrigado!

Prof. MSc. Adilson Lima
adilsonlima@umc.br