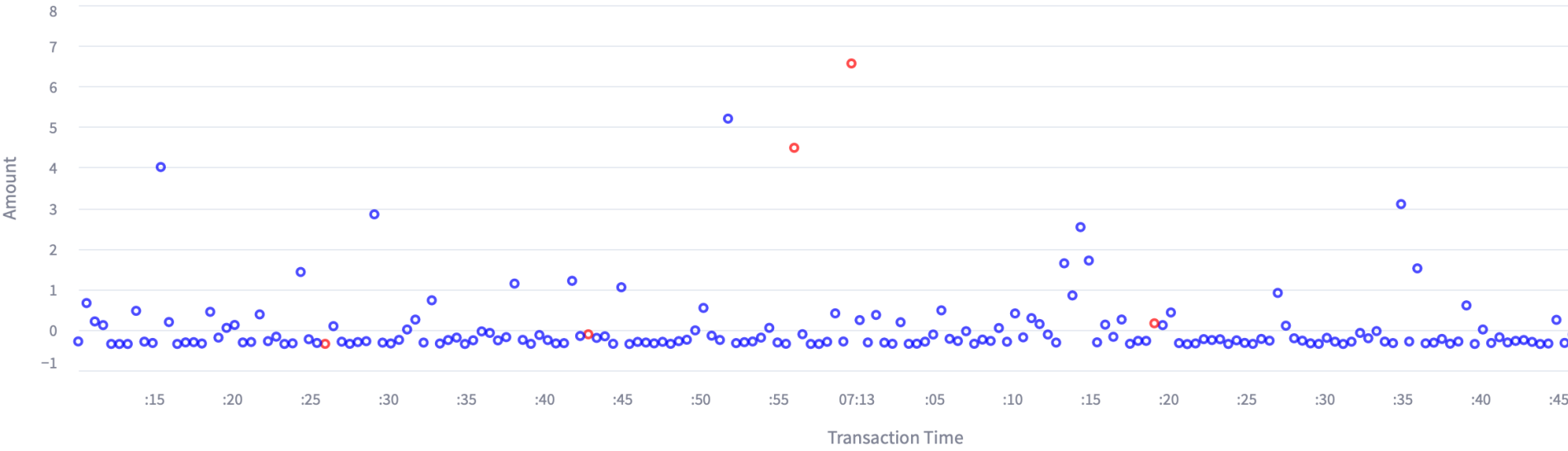


Real-Time Detection Dashboard

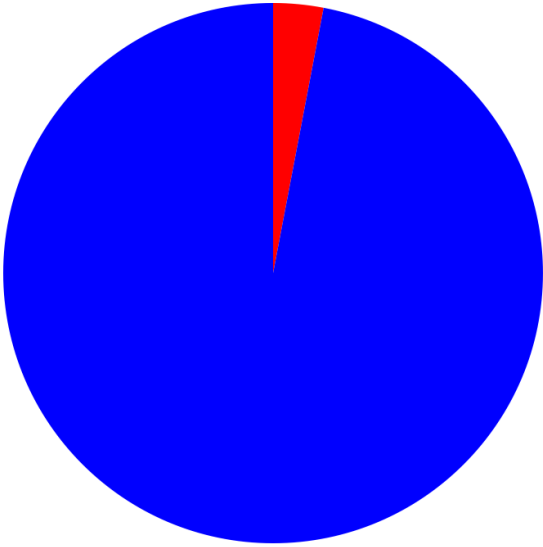
Data Filter

Normal

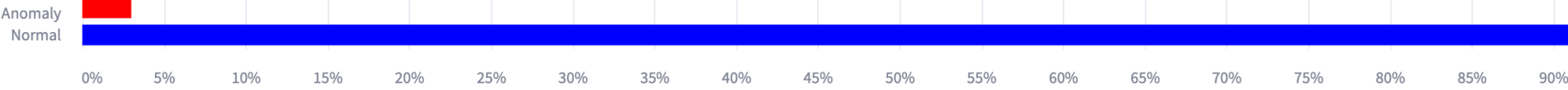
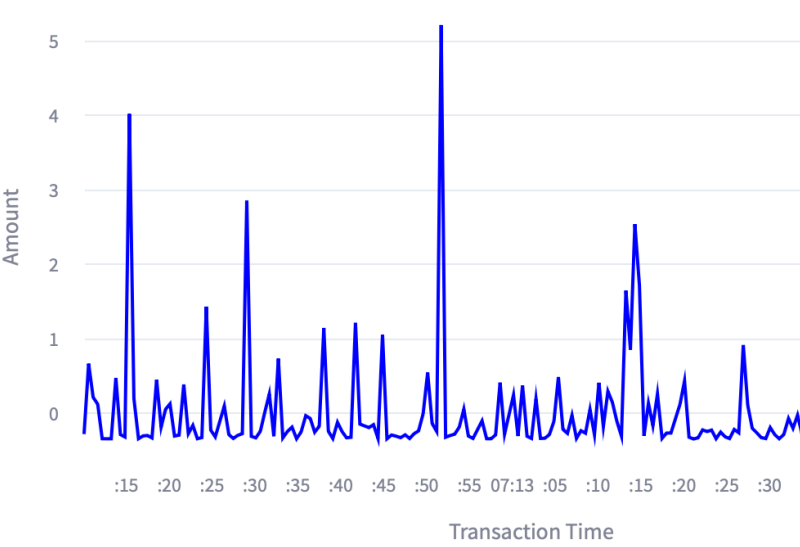
Credit Card Transactions



Anomalous vs Normal



Filtered Transactions



Detailed Data View

	Amount	potential_fraud	flag	Transaction Time
0	7.2267		1 Anomaly	2023-06-10 16:13:54
1	-0.3492		0 Normal	2023-06-10 16:13:54
2	0.2465		0 Normal	2023-06-10 16:13:53
3	-0.2623		0 Normal	2023-06-10 16:13:53
4	-0.2317		0 Normal	2023-06-10 16:13:52
5	-0.3453		0 Normal	2023-06-10 16:13:52
6	-0.3492		0 Normal	2023-06-10 16:13:51
7	-0.3492		0 Normal	2023-06-10 16:13:51
8	-0.3425		0 Normal	2023-06-10 16:13:50
9	0.1265		0 Normal	2023-06-10 16:13:50