

# Indian Startup's Funding

Jan 2015 - Jan 2020

Overview

In-Depth Analysis

Month

All

Year

All

Reset  
Filters

\$38.1bn

Total Funding

1564

Startups

1635

Investors

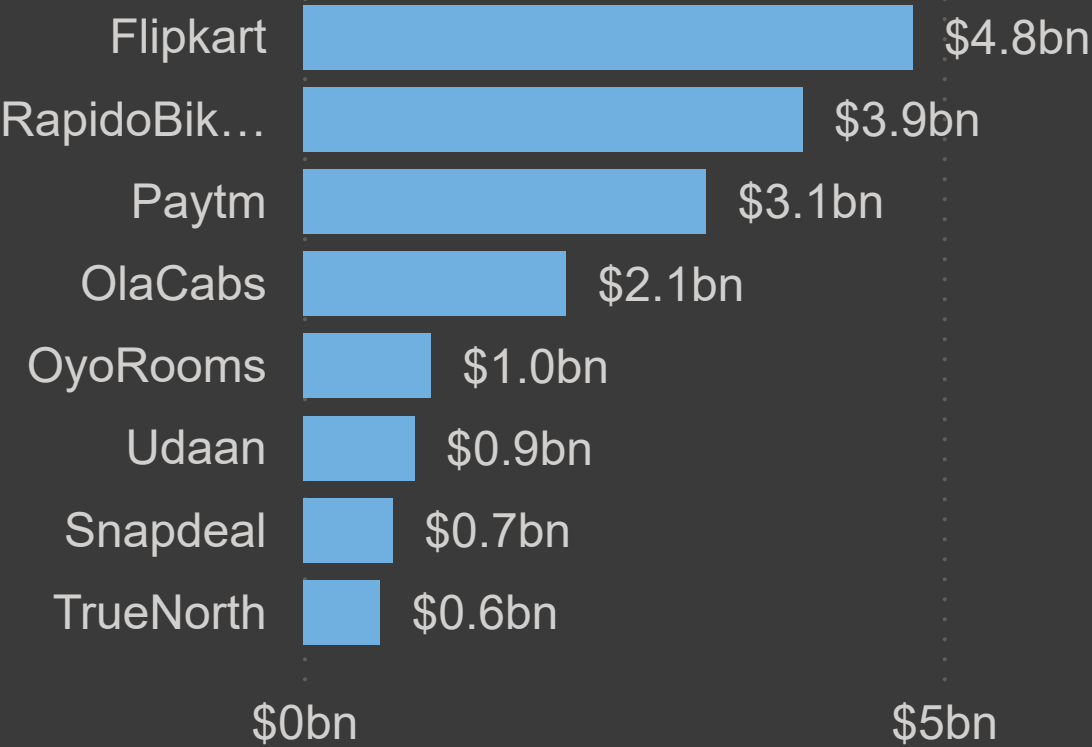
2072

Investments

17

Sectors

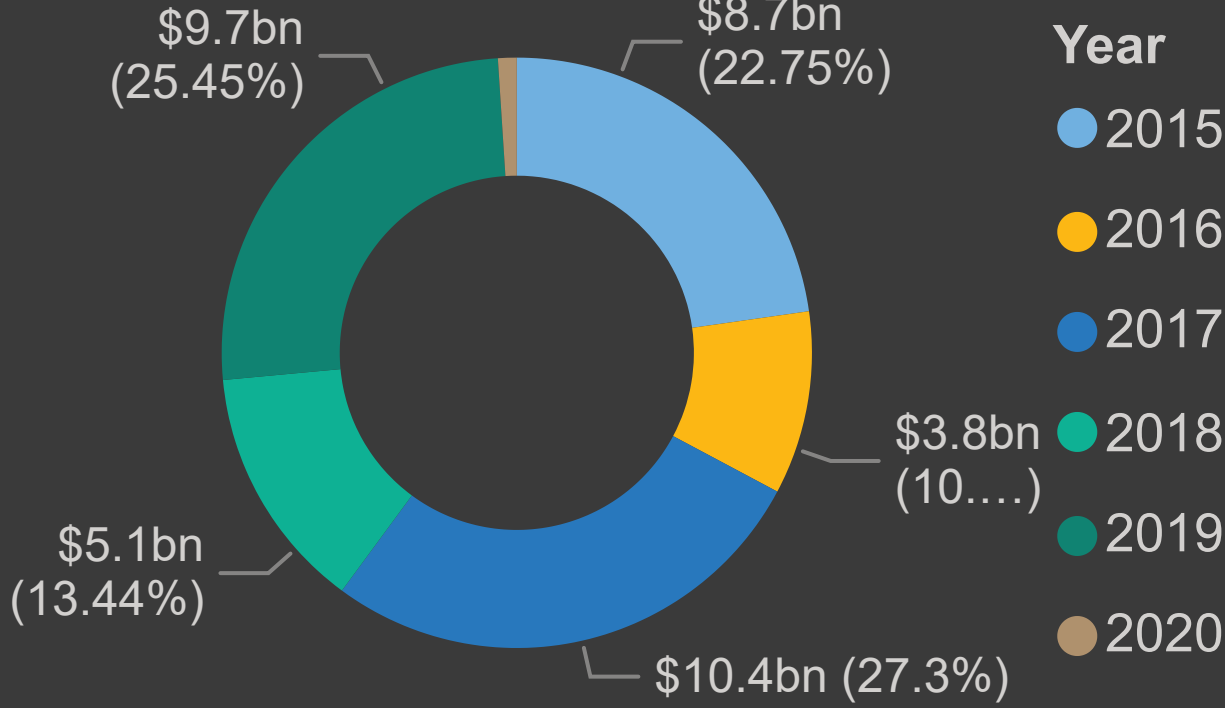
## Top 10 Startups



## Funding



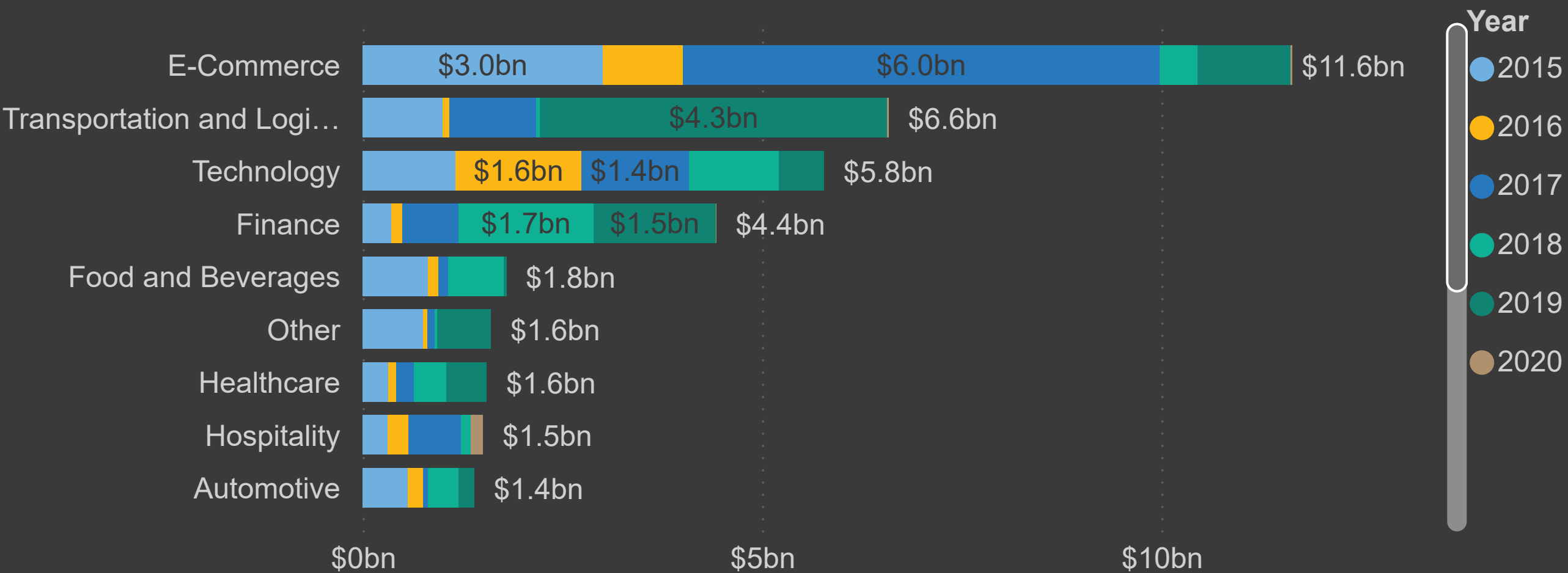
## Funding by Year



## Type of Investment

Investment Type	Investments	Total Investments
Seed Funding	842	\$1,046,861,923.0
Private Funding	762	\$19,390,283,165.0
Series A	216	\$1,325,702,000.0
Series B	84	\$5,969,295,780.0
Series C	44	\$2,142,518,390.0
Debt	29	\$215,183,209.0
Series D	23	\$2,069,799,000.0
Late Stage	14	\$2,651,350,000.0
At the 10 minute	6	\$99,600,000.0
Total	2072	\$38,124,414,945.0

## Sectors



# Indian Startup's Funding

Jan 2015 - Jan 2020

Overview

In-Depth Analysis

Month

All

Year

All

Reset  
Filters

\$38.1bn  
Total Funding

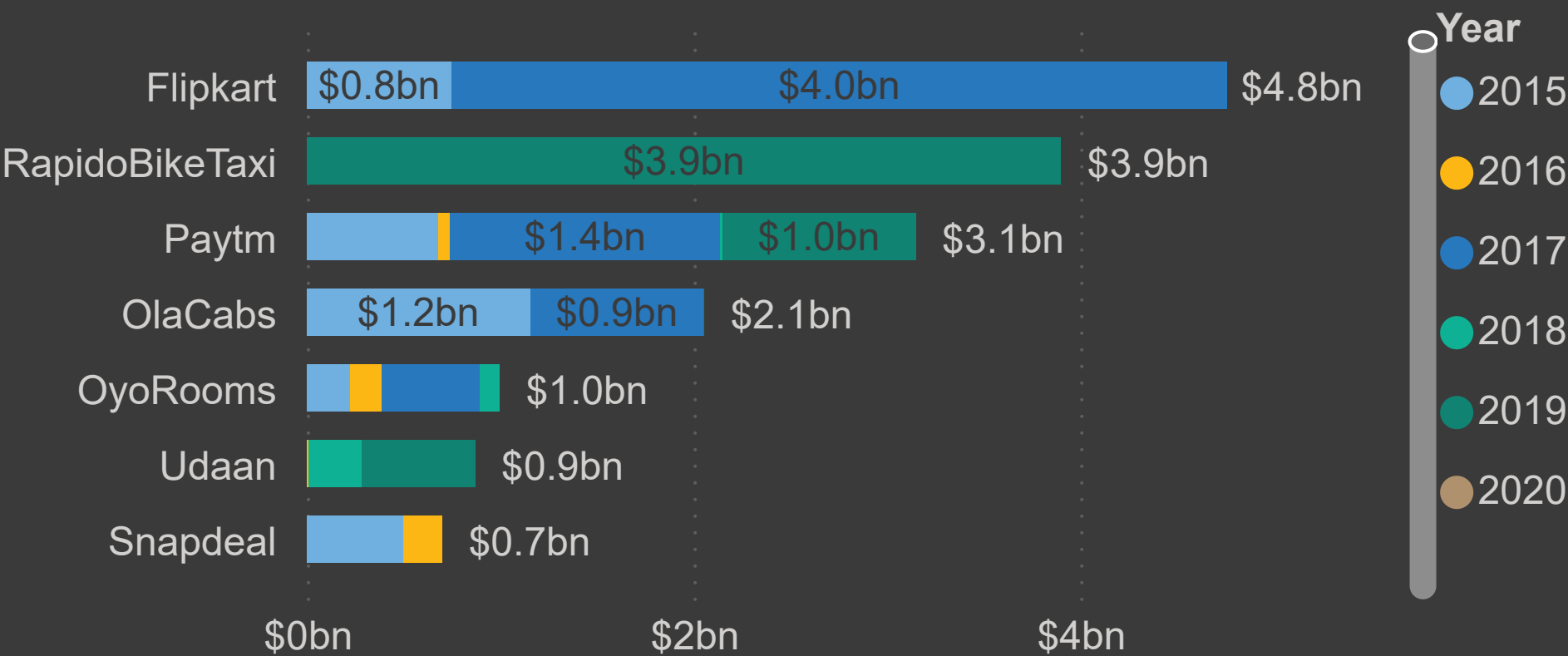
1564  
Startups

1635  
Investors

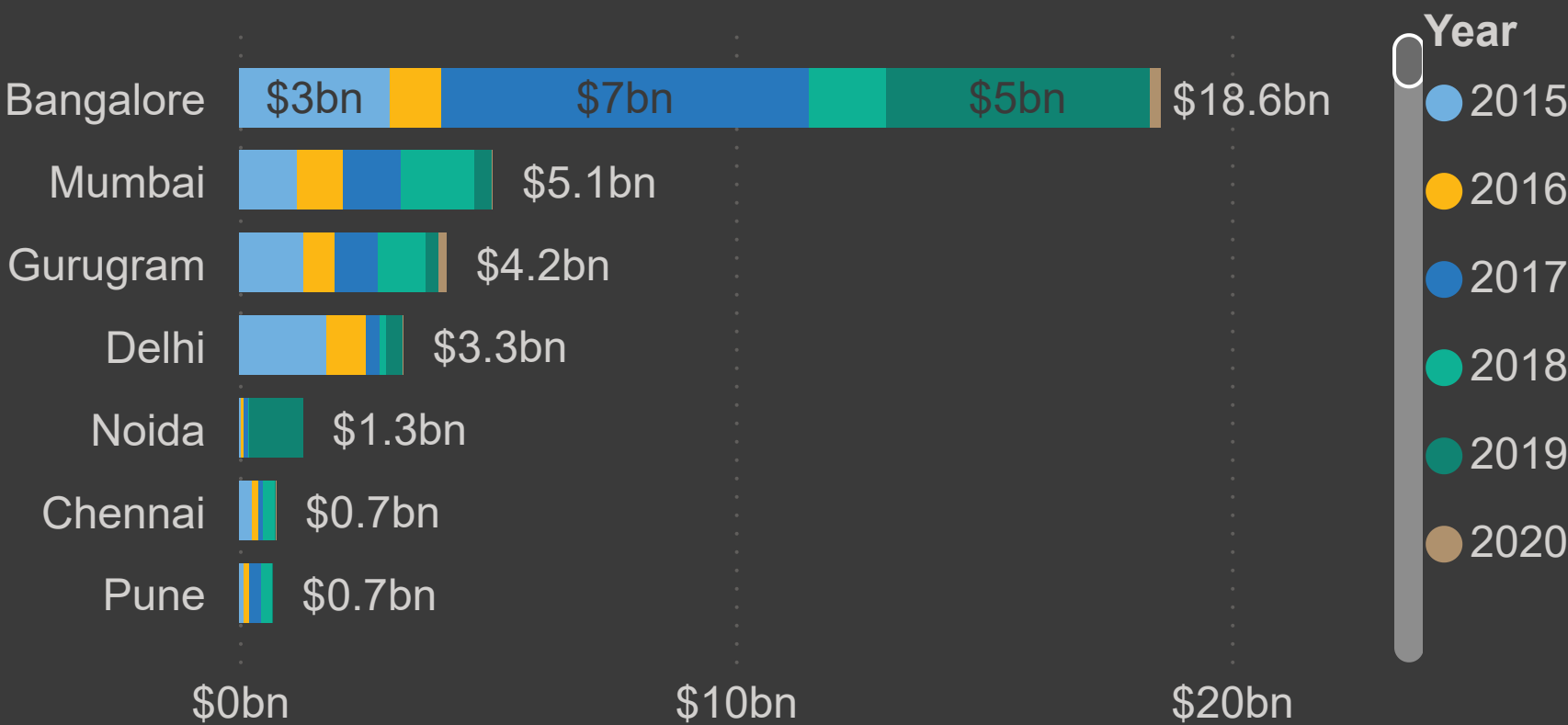
2072  
Investments

17  
Sectors

## Funding by Startup



## Funding by City



Sector and Investment Type	2015	2016	2017	2018
<div><div></div>E-Commerce</div>	\$3,012,035,000.0	\$998,961,608.0	\$5,973,074,000.0	\$469,303,089.0
<div><div></div>Transportation and Logistics</div>	\$1,001,185,000.0	\$83,635,000.0	\$1,091,119,000.0	\$49,680,000.0
Series B	\$55,000,000.0			
Private Funding	\$70,600,000.0	\$78,100,000.0	\$1,087,150,000.0	\$25,680,000.0
Series E	\$400,000,000.0			
Late Stage	\$255,000,000.0			
Series C	\$137,000,000.0			\$12,000,000.0
Series D				
Total	\$8,673,022,368.0	\$3,828,088,608.0	\$10,409,809,730.0	\$5,122,368,369.0

## Investors

Investor	Total Investment	Investments
Westbridge Capital	\$3,952,000,000.0	2
Softbank	\$2,500,000,000.0	1
SoftBank Group	\$1,467,000,000.0	3
Microsoft, eBay, Tencent Holdings	\$1,400,000,000.0	1
Vijay Shekhar Sharma	\$1,000,150,000.0	2
Steadview Capital and existing investors	\$700,000,000.0	1
Alibaba Group, Ant	\$680,000,000.0	1
Total	\$38,124,414,945.0	2072