

10/17/2014

9/14/2020

hotel
All

country
All

\$29.13M

Revenue

\$104.45

Average of adr

368K

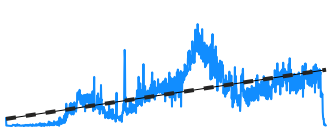
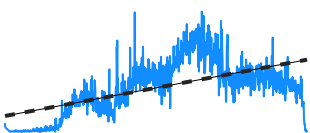
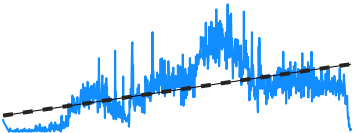
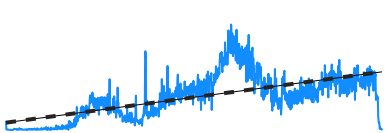
Total Nights

26%

Average Discount

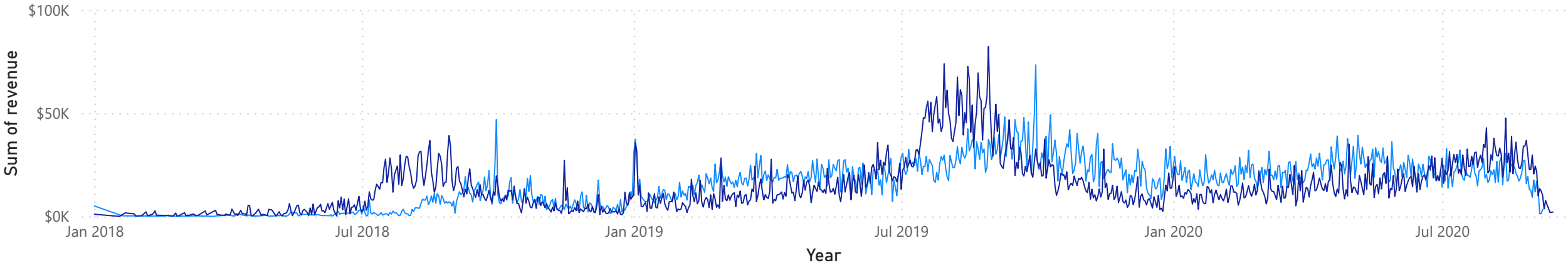
8692

Car Spaces



Sum of revenue by Year, Quarter, Month, Day and hotel

hotel City Hotel Resort Hotel



year	revenue	parking_spaces	Percent of parking
2019	\$14,928,851.9533	5154	2.58%
Resort Hotel	\$7,057,161.876	3776	3.90%
City Hotel	\$7,871,690.0773	1378	1.34%
2020	\$10,514,955.8042	2207	1.87%
Resort Hotel	\$4,673,308.9309	1682	3.20%
City Hotel	\$5,841,646.8733	525	0.80%
2018	\$3,682,153.8045	1331	2.64%
Resort Hotel	\$2,343,436.6575	1133	3.65%
City Hotel	\$1,338,717.147	198	1.02%
Total	\$29,125,961.562	8692	2.36%

Sum of revenue by hotel

