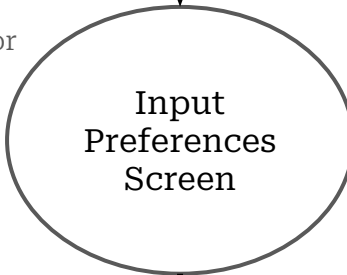
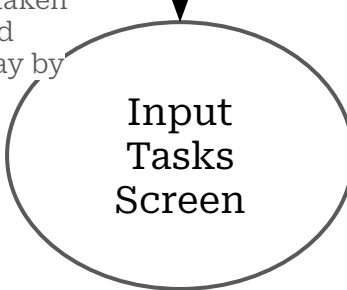


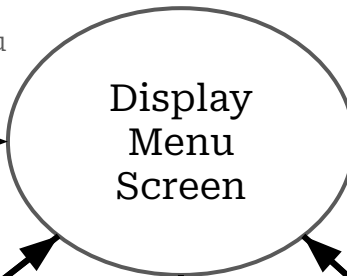
By inputting that they are ready to start the day, Chat Planner will prompt user for Preferences



Users will be automatically taken to screen to add tasks for the day by completing all preferences prompts

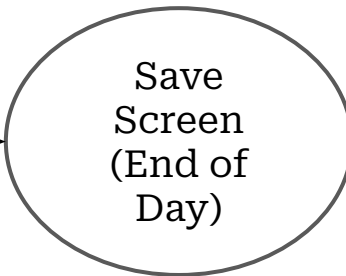


Users may terminate task input through a keyboard input. Menu screen displayed.



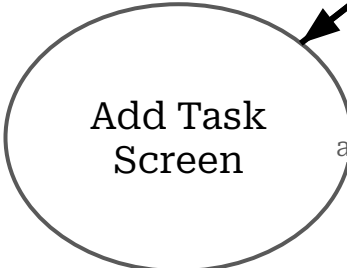
"Button" 4 of Menu

Selected to save schedule for user and halt Chat Planner.



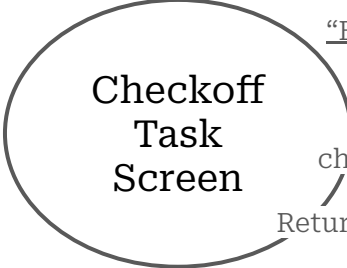
"Button" 1 of Menu

Selected to add 1+ tasks to current list. Returns to menu screen



"Button" 2 of Menu

Selected to check task as completed. Returns to menu screen.



"Button" 3 of Menu

Selected to generate and output optimized schedule. Returns to menu screen.

